# State of Washington

# 2023 Statewide Cost Allocation Plan Section I Allocated Costs

Based on Actual Expenditures from the Fiscal Year Ended June 30, 2021





### **TABLE OF CONTENTS**

**Section I: Introduction** 

**Section II: Certificate of Cost Allocation Plan** 

**Section III: State Organization Chart** 

**Section IV: FY 2023 Fixed Costs** 

**Section V: SWCAP Reconciliation** 

**Section VI: Detailed Cost Allocation Plan** 

### **SECTION I: INTRODUCTION**

The FY 2023 Statewide Cost Allocation Plan (SWCAP) provides the allocation of the costs incurred by the central administrative and support activities (central services) of the State of Washington to the state agencies which they supported during the fiscal year ended June 30, 2021 (FY 2021); and the fixed costs which may be utilized in recovering central services cost from federal grants and awards during the fiscal year ending June 30, 2023 (FY 2023). The SWCAP is based on actual expenditures and data incurred by the central services during FY 2021; and includes carry-forward adjustments determined by comparing the allocations based on FY 2019 actual expenditures and data to allocations based on FY 2021 actual expenditures and data. The FY 2023 SWCAP has been prepared by MGT Consulting Group under a contract with the State of Washington Office of Financial Management.

### **Federal Requirements**

The identification and recovery of the cost of the State's central services from federal funded programs requires the annual development of a SWCAP in accordance with federal cost principles and procedures as presented in 2 CFR Part 200, Uniform Administrative Requirements, Cost Principles, and Audit Requirements for Federal Awards. The SWCAP must be submitted to and approved by the Cost Allocation Services Division of the U.S. Department of Health and Human Services.

All costs included in the SWCAP have been identified and allocated in accordance with the following basic cost principles:


- Costs are necessary and reasonable for proper and efficient performance and administration of Federal awards.
- Costs are allocable to Federal awards under the provisions of 2 CFR Part 200. Costs have been allocated to a particular cost objective only if the goods or services involved are chargeable or assignable to such cost objective in accordance with relative benefits received.
- Costs are authorized or not prohibited under State or local laws or regulations.
- Costs conform to any limitations or exclusions set forth in 2 CFR Part 200 principles, Federal laws, terms and conditions of the Federal award, or other governing regulations as to types or amounts of cost items.
- Costs are accorded consistent treatment. A cost has not been assigned to a Federal award as a direct cost if any other cost incurred for the same purpose in like circumstances has been allocated to the Federal award as an indirect cost.

- Except as otherwise provided for in 2 CFR Part 200, costs have been determined in accordance with generally accepted accounting principles.
- Costs have not been included as a cost or used to meet cost sharing or matching requirements of any other Federal award in either the current or a prior period, except as specifically provided by Federal law or regulation.
- Costs are net of all applicable credits.
- Costs are adequately documented.

### **SWCAP Format**

The SWCAP is comprised of the following sections:

- Certificate of Cost Allocation Plan. A certification by an authorized state official that the SWCAP has been prepared in accordance with applicable policies and procedures of 2 CFR Part 200.
- **State Organization Chart.** A current State of Washington organization chart.
- **FY 2023 Fixed Costs.** An exhibit providing a summary of the FY 2023 fixed costs for each state agency.
- **SWCAP Reconciliation**. An exhibit providing a reconciliation of the costs allocated in the SWCAP to the State's expenditure reports.
- **Detailed Cost Allocation Plan.** Summary and detailed schedules documenting the allocation of central service costs.



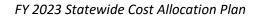
### SECTION II: CERTIFICATE OF COST ALLOCATION PLAN

This is to certify that I have reviewed the cost allocation plan submitted herewith and to the best of my knowledge and belief:

- (1) All costs included in this FY 2023 Statewide Cost Allocation Plan based on FY 2021 (July 1, 2020 through June 30, 2021) to establish cost allocations or billings for FY 2023 (July 1, 2022 through June 30, 2023) are allowable in accordance with the requirements of 2 CFR Part 200, "Uniform Administrative Requirements, Cost Principles, and Audit Requirements for Federal Awards" and the Federal award(s) to which they apply. Unallowable costs have been adjusted for in allocating costs as indicated in the cost allocation plan.
- (2) All costs included in this proposal are properly allocable to Federal awards on the basis of a beneficial or causal relationship between the expenses incurred and the Federal awards to which they are allocated in accordance with applicable requirements. Further, the same costs that have been treated as indirect costs have not been claimed as direct costs. Similar types of costs have been accounted for consistently.

I declare that the foregoing is true and correct.

| Government Unit:   | STATE OF WASHINGTON            |
|--------------------|--------------------------------|
| Signature:         | Brian Tinney                   |
|                    | 0                              |
| Name of Official:  | Brian Tinney                   |
|                    | •                              |
| Title:             | Assistant Director, Accounting |
|                    |                                |
| Date of Execution: | 7/13/2022                      |
|                    |                                |



### **SECTION III**

STATE ORGANIZATION CHART



2021 Organization Chart

### **Washington State Government**

### **Legislative Branch** Senate and House of Representatives

#### **Judicial Branch**

Joint Legislative Audit & Review Committee

Joint Legislative Systems Committee Joint Transportation Committee Legislative Ethics Board Office of Legislative Support Services Legislative Evaluation & Accountability Program (LEAP) Committee Office of the State Actuary Redistricting Commission (activated decennially) Statute Law Committee (Code Reviser's Office)

Administrative Office of the Courts Office of Civil Legal Aid Court of Appeals Commission on Judicial Conduct

Municipal Courts Office of Public Defense District and Superior Courts

Supreme Court

Commissioner of Public Lands Insurance Commissione Lieutenant Governor Superintendent of Public Instruction Auditor Treasurer Governor Dent of Natural Resources Public Deposit Protection State Library

**Executive Branch** 

- Board of Natural Resources

State Finance Committee

See offices below

Executive Ethics Board

Health and Human Services Environment and Natural Resources Community and Economic Development General Government Education Transportation Agencies led by Governor-appointed executives Department of Agriculture Board of Accountancy Dept. of Licensing Dept. of Children, Youth and Center for Deaf and Hard of Hearing Youth Commission on African-American Affairs Office of Administrative Hearings (occupational regulatory boards) Department of Corrections (commodity commissions) School for the Blind Arts Commission Dept. of Archaeology and Historic Washington State Patrol Workforce Training and Education Coordinating Board Department of Ecology Commission on Asian Pacific American Affairs Preservation Traffic Safety

Pollution Liability Insurance Agency Puget Sound Partnership Recreation and Conservation Office

Consolidated Technology Services

(WaTech) Chief Information Officer, Office of the

- Technology Services Board - Cybersecurity, Office of

Department of Enterprise Services - Building Code Council

Department of Financial Institutions

Office of Financial Management - Personnel Resources Board

Sentencing Guidelines Commission - Serve Washington
Office of the Governor

Corrections Ombuds, Office of - Education Ombuds, Office of

- Equity Office - Family & Children's Ombuds, Office of

- Independent Investigations, Office of - LGBTQ Commission - Regulatory Innovation & Assistance, Ofc. for

Results Washington - Women's Commission

Military Department

Governor's Office of Indian Affairs State Lottery

Department of Retirement Systems Department of Revenue

 Indeterminate Sentence
 Review Board

Employment Security Dept. Governor's Committee on Disability Issues & Employment Dept. of Transportation

Department of Health (occupational regulatory boards)
- Board of Health

Health Care Authority - Public Employees Benefits Bd. School Employees Benefits Bd.

Dept. of Labor and Industries Dept of Services for the Blind Dept. of Social and Health Dept. of Veterans Affairs

Department of Commerce

 Community Economic Revitalization Board - Developmental Disabilities Council

- Public Works Board - Broadband Office

Commission on Hispanic Affairs

Office of Minority & Women's Business Enterprises

Agencies under authority of a board, council, or commission

Columbia River Gorge Commission Conservation

Environmental and Land Use Hearings Office

- Growth Management Hearings Board

- Pollution Control Hearings Board

- Shorelines Hearings Board Dept. of Fish and Wildlife

- Fish and Wildlife Commission

Parks and Recreation Commission

Washington Materials Management and Financing Authority

Caseload Forecast Council Citizens' Commission on Salaries for Elected Officials

Economic & Revenue Forecast Council Energy Facility Site Evaluation Council Forensic Investigations Council

Gambling Commission Horse Racing Commission Investment Board

Law Enforcement Officers' and Fire Fighters' Plan 2 Retirement Board Liquor and Cannabis Board

Public Disclosure Commission Public Employment Relations

Board of Registration for Professional Engineers & Land Surveyors

Tax Appeals, Board of Utilities and Transportation Commission Board for Volunteer Firefighters and Reserve Officers

County Road Administration Board Freight Mobility Strategic Investment Board

Board of Pilotage Commissioner

Transportation Improvement Board Transportation Commission

Criminal Justice Training Commission Health Care Facilities Authority

Human Rights Commission Board of Industrial Insurance Appeals Tobacco Settlement

Authority

Charter School Commission Board of Education Professional Educator

Standards Board State Board for Community and Technical Colleges - Boards of trustees for 34 community/technical college:

Governing boards of higher education institutions:

Central Washington University

- Eastern Washington University - The Evergreen State College - University of Washington

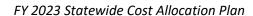
- Washington State University - Western Washington University

Washington Student Higher Education Facilities Authority

Eastern Washington State Historical Society Wash. State Historical

Economic Development Finance Authority Housing Finance

> PREPARED BY OFFICE OF FINANCIAL MANAGEMENT JULY 2021



SECTION IV

FY 2023 FIXED COSTS

### **SECTION IV: FY 2023 FIXED COSTS**

This section provides schedules with the fixed costs which may be utilized in recovering central services cost from federal grants and awards during the fiscal year ending June 30, 2023 (FY 2023). Fixed costs for FY 2023 include actual central services costs incurred during the fiscal year ended June 30, 2021 (FY 2021) allocated using FY 2021 allocation basis data; and a carry forward adjustment determined by comparing the allocations for FY 2021 (based on FY 2019 actual expenditures and data) to allocations based on FY 2021 actual expenditures and data. An exhibit is provided with a summary of the fixed costs allocated to each budget account. Exhibits are also provided documenting the calculation of the FY 2021 carry forward adjustment and FY 2023 fixed costs for each central service.

### Exhibit A: Summary of Fixed Costs for the Fiscal Year Ending June 30, 2023

The Exhibit provides a summary of the fixed costs allocated to each budget account. The Exhibit is formatted as follows:

- **CAP Code.** The processing code assigned to each budget account in the detailed cost allocation plan.
- ❖ Department/Budget Account. The State's budget account number and brief title of each budget account.
- Central Services. A column is provided for each central service with the FY 2023 fixed cost for each budget account. The columns reconcile to the Exhibit B for each central service.
- \* Total. The total FY 2023 fixed cost for each budget account.

### Exhibit B: Calculation of Fixed Costs for Each Central Service

An exhibit is provided for each central service documenting the calculation of the FY 2020 carry forward adjustment and FY 2022 fixed costs. The exhibits are formatted as follows:

- **CAP Code**. The processing code assigned to each budget account in the detailed cost allocation plan provided in Section VI.
- ❖ Department/Budget Account. The State's budget account number and brief title of each budget account.
- Current Year Totals. The amount of FY 2021 actual costs allocated to each budget account based on FY 20210 allocation basis. Cost in this column reconcile to the allocation summary schedule for each central service in the detailed cost allocation plan provided in Section VI.

- ❖ *Prior Year Totals*. The amount of FY 2021 costs allocated to each budget account in the FY 2021 SWCAP. These costs are the FY 2021 fixed costs less any carry forward adjustment in the FY 2021 fixed costs (FY 2019 actual costs).
- **Carry Forward**. The amount of FY 2021 carry forward adjustment to be included in determining each budget account's FY 2023 fixed costs. The amount is calculated by deducting the FY 2021 Proposed costs from the FY 2021 Actual costs.
- Fixed Allocation. The FY 2023 fixed cost for each budget account. The amount is calculated by adding or deducting the carry forward adjustment to or from the costs in the FY 2021 Actual column (Current Year Totals). The amounts in this column are presented on Exhibit A.

The exhibits are provided on the following pages.

### CALCULATION OF FIXED COSTS BASED UP FISCAL YEAR 2021, FOR USE IN FISCAL YEAR 2023

BAGES OF FIGURE FEATURES, FOR OSE IN FIGURE FEATURES

Summary by Department

| CAP<br>Code | Department / Budget Account                | BUILDING<br>DEPRECIATION | 1050 OFM<br>ADMINISTRATIO<br>N | OFM<br>MANAGEMENT &<br>PRODUCTIVITY | 900 STATE<br>TREASURER | 850 SEC<br>ADMINISTRATIO<br>N | 1790 DES DEPT<br>OF ENTERPRISE<br>SVCS | Total     |
|-------------|--------------------------------------------|--------------------------|--------------------------------|-------------------------------------|------------------------|-------------------------------|----------------------------------------|-----------|
| 7           | 1110 DOP ADMINISTRATION                    |                          | _                              |                                     |                        | _                             |                                        |           |
| 8           | 1500 DGA ADMINISTRATION                    | -                        | -                              | -                                   | -                      | -                             | -                                      | -         |
| 9           | 050 FRD FEDERAL REVENUE DISTRIBUTION       | -                        | -                              | -                                   | -                      | -                             | -                                      | -         |
| 10          | 091 REDISTRICTING COMMISSION               | -                        | -                              | 22                                  | -                      | -                             | -                                      | 22        |
| 11          | 100 BRI                                    | -                        | -                              | -                                   | 114                    | -                             | -                                      | 114       |
| 12          | 110 REP HOUSE OF REPRESENTATIVES           | 2,775,992                | -                              | 2,077                               | 3,150                  | -                             | -                                      | 2,781,220 |
| 13          | 120 SEN SENATE                             | 2,861,136                | -                              | 1,595                               | 2,703                  | -                             | -                                      | 2,865,435 |
| 14          | 130 JTC JOINT TRANSPORT COMMITTEE          | -                        | -                              | 13                                  | 24                     | -                             | -                                      | 36        |
| 15          | 140 JLARC JOINT LEG AUDIT & RVW CMTE       | 19,907                   | -                              | 169                                 | 222                    | -                             | -                                      | 20,298    |
| 16          | 200 LEAP LEG EVAL & ACCOUNT PROG CMTE      | 9,504                    | -                              | 52                                  | 63                     | -                             | -                                      | 9,619     |
| 17          | 350 OSA OFFICE OF STATE ACTUARY            | · -                      | -                              | 85                                  | 206                    | -                             | -                                      | 291       |
| 18          | 370 OLSS LEGISLATIVE SUPPT SVCS            | 317,270                  | -                              | 149                                 | 326                    | -                             | -                                      | 317,745   |
| 19          | 380 JLS JOINT LEGISLATIVE SYS CMTE         | 48,571                   | -                              | 453                                 | 1,030                  | -                             | -                                      | 50,055    |
| 20          | 400 SLC STATUTE LAW CMTE                   | (24,201)                 | _                              | 216                                 | 434                    | _                             | _                                      | (23,550)  |
| 21          | 450 SUP SUPREME COURT                      | (768,709)                | _                              | 357                                 | 666                    | _                             | _                                      | (767,687) |
| 22          | 460 LAW STATE LAW LIBRARY                  | (400,794)                | _                              | 35                                  | 92                     | _                             | _                                      | (400,667) |
| 23          |                                            | -                        | -                              | 724                                 | 1,638                  | _                             | _                                      | 2,362     |
| 24          | 500 CJC COMM ON JUDICIAL CONDUCT           | 13,537                   | -                              | 39                                  | 122                    | _                             | _                                      | 13,699    |
| 25          |                                            | (110,475)                | -                              | 2,614                               | 5,561                  | _                             | _                                      | (102,300) |
| 26          |                                            | -                        | -                              | 167                                 | 2,939                  | _                             | _                                      | 3,106     |
| 27          | 570 OCLA CIVIL LEGAL AID                   | _                        | -                              | 31                                  | 684                    | _                             | _                                      | 715       |
| 28          |                                            | 940,943                  | _                              | 668                                 | 1,209                  | _                             | _                                      | 942,820   |
| 29          | 760 SAG                                    | -                        | -                              | -                                   | (1)                    | _                             | _                                      | (1)       |
| 30          |                                            | 562,719                  | -                              | 42                                  | 92                     | _                             | _                                      | 562,852   |
| 31          |                                            | -                        | -                              | 307                                 | 762                    | _                             | _                                      | 1,068     |
| 32          | 850 SEC OF STATE - ARCHIVES                | _                        | -                              | _                                   | -                      | 641,437                       | _                                      | 641,437   |
| 33          | 850 SEC OF STATE - IMAGING                 | _                        | _                              | _                                   | _                      | 113,491                       | _                                      | 113,491   |
| 34          |                                            | _                        | _                              | _                                   | _                      | 5,876,062                     | _                                      | 5,876,062 |
| 35          | 860 INA INDIAN AFFAIRS                     | 3,422                    | _                              | 8                                   | 18                     | -,-:-,                        | _                                      | 3,448     |
| 36          |                                            | 2,280                    | _                              | 22                                  | 32                     | _                             | _                                      | 2,335     |
| 37          | 900 OST TREASURER OTHER                    | _,                       | _                              |                                     | 2,197,302              | _                             | _                                      | 2,197,302 |
| 38          |                                            | _                        | _                              | _                                   | 44                     | _                             | _                                      | 44        |
| 39          | 950 SAO STATE AUDITOR                      | 11,338                   | _                              | 2,068                               | 3,070                  | _                             | _                                      | 16,476    |
| 40          | 990 COS CMTE ON SALARIES ELECTED OFFICIALS | 1,858                    | _                              | 4                                   | 55                     | _                             | _                                      | 1,917     |
| 41          | 1000 ATG ATTORNEY GENERAL                  | 691,055                  | _                              | 9,449                               | 17,419                 | _                             | _                                      | 717,923   |
| 42          |                                            | 16,938                   | _                              | 71                                  | 189                    | _                             | _                                      | 17,199    |
| 43          | 1020 DFI FINANCIAL INSTITUTIONS            |                          | _                              | 1,020                               | 1,293                  | _                             | _                                      | 2,312     |
| 44          | 1030 COM COMMERCE                          | _                        | _                              | 2,705                               | 13,241                 | _                             | _                                      | 15,946    |
| 45          | 1040 ERFC ECON & REV FORECAST CNCL         | _                        | _                              | 25                                  | 74                     | _                             | _                                      | 99        |
| 46          |                                            | _                        | _                              | 66                                  | , -                    | _                             | <u>-</u>                               | 66        |
| 47          | OFM SW ACCOUNTING & FISCAL SERVICES        | _                        | _                              | -                                   | _                      | _                             | _                                      | -         |
| 48          | OFM STATE POLICY                           | _                        | _                              | 45,791                              | _                      | _                             | _                                      | 45,791    |
| 49          | OFM FORECASTING                            | _                        | _                              | 168                                 | _                      | _                             | _                                      | 168       |
| 50          | OFM DP FUND 419                            |                          | _                              | -                                   | _                      | _                             | _                                      | -         |
| 50          | OTHER TORDER                               | -                        | -                              | -                                   | -                      | -                             | -                                      | -         |

### CALCULATION OF FIXED COSTS

### BASED UP FISCAL YEAR 2021, FOR USE IN FISCAL YEAR 2023

94 1790 DES BROKERING 422

**Summary by Department** 

BUILDING **OFM** 900 STATE 850 SEC CAP Department / Budget Account 1050 OFM 1790 DES DEPT Total Code **DEPRECIATION ADMINISTRATIO MANAGEMENT &** TREASURER ADMINISTRATIO OF ENTERPRISE **PRODUCTIVITY** Ν **SVCS** OFM SACS OFM LABOR FUND 436 (70,643)(268,049)(338,692)OFM RISK MGMT OFM SPECIAL PROJECTS (30,569)69,988 39,419 55 OFM CAPITAL FUND 057 (60.242)(130,694)(190,936)OFM MOTOR VEHICLE (28,683)26,823 (1,860)OFM MULTI-MODAL TRANSPORT OFM OCIO FUND 001 OFM OCIO FUND 419 **OFM HIGHER EDUCATION 455** (748.500)(748.500)**OFM CENTRAL SERVICES 468** (399,248)693,372 294,124 1050 OFM OTHER 1,291,706 3,122,392 4,414,098 1060 EDA ECON DEVELOP AUTHORITY 35 35 1070 HCA HEALTH CARE AUTHORITY 9,869 107,108 116,977 65 1100 OAH ADMINISTRATIVE HEARINGS 1,761 2.916 4.677 **OFM PERSONNEL FUND 415** (167,687)505,163 337,477 67 DOP FUND 419 1160 LOT STATE LOTTERY CMSN 511 1.207 1.718 1170 GMB GAMBLING CMSN 553 1.678 2.231 1180 CHA CMSN HISPANIC AFFAIRS 2.280 24 66 2.370 71 1190 CAA CMSN AFRICAN-AMERICAN AFFAIRS 2,280 45 2,336 11 1200 HUM HUMAN RIGHTS CMSN 140 419 559 1240 DRS RETIREMENT SYSTEMS 1.446 1,153,341 1,154,788 74 1260 SIB INVESTMENT BOARD 756 896 1,651 75 1300 PRT 1350 INNOVATE WASHINGTON 108.519 1400 DOR DEPT OF REVENUE 5.856 114.375 78 1420 BTA BOARD OF TAX APPEALS 13,688 119 265 14,072 79 1440 MRC 1470 OMWBE MINORITY & WOMENS BUSINESS (10,379)204 305 (9,870)27 1480 HFC HOUSING FINANCE CMSN 798 825 82 1550 DIS 1600 INS INSURANCE COMMISSIONER 12.358 1.473 3.214 17,045 1630 CTS CONSOLIDATED TECH SVCS 1,806 (736)1,844 2,913 1650 ACB BOARD OF ACCOUNTANCY 58 156 214 1660 BD OF REG ENGINEER/SURVEYORS 73 181 255 87 1670 FIC (15)(15)1790 DES EXECUTIVE MGMT 422 21.992 21,992 1790 DES FACILITIES MGMT 422 104.160 104.160 1790 DES PRINTING SVCS 422 17,609 17,609 17.649 1790 DES MOTOR POOL 422 17,649 1790 DES CONSOLIDATED MAIL 422 35.568 35.568 1790 DES REAL ESTATE SVCS 422 21,017 21,017

### CALCULATION OF FIXED COSTS

### BASED UP FISCAL YEAR 2021, FOR USE IN FISCAL YEAR 2023

138 3560 LSDFA

Summary by Department

**OFM** 850 SEC CAP Department / Budget Account BUILDING 1050 OFM 900 STATE 1790 DES DEPT Total Code **DEPRECIATION ADMINISTRATIO MANAGEMENT &** TREASURER ADMINISTRATIO OF ENTERPRISE **PRODUCTIVITY** Ν **SVCS** 1790 DES PERSONNEL SVCS 422 22.339 22.339 1790 DES RISK MGMT 546 16.144 16,144 1790 DES ENTERPRISE SYSTEMS 419 1790 DES IT SERVICES 419 1790 DES OTHER SERVICES 422 96.345 96.345 1790 DES MISC SERVICES 419 10.734 1790 DES SMALL AGENCY SVCS 422 10.734 1790 DES TECHNOLOGY LEASING 422 3.590 3.590 1790 DES ENTERPRISE TECH SOLUTIONS 422 30,884 30,884 1790 DES ALL OTHERS 99.736 99.736 1850 HRC HORSE RACING COMMISSION 9 366 375 557 1,447 1900 IND BD OF INDUST INSURANCE APLS 2,004 1950 LCB LIQUOR CONTROL BOARD 1.507 2.178 3.685 2050 BPC BOARD OF PILOTAGE COMM 20 174 194 109 2150 UTC UTILITIES & TRANSPORT COMM 818 1.394 2.212 2200 BVFFRO VD OF VOLUNTEER FIREFIGHTERS 7 31.416 31,423 111 2250 WSP STATE PATROL 639,052 12,652 28,482 680,186 390 112 2270 CJT CRIMINAL JUSTICE TRAIN CMSN 1.194 1,583 113 2280 STS TRAFFIC SAFETY CMSN 72 136 208 114 2350 L&I LABOR & INDUSTRIES 18.494 491.673 510.166 115 2400 DOL LICENSING 990,941 5,596 27,171 1,023,708 116 2450 MIL MILITARY 2.014 10.185 12.199 117 2500 SRB 202 221 423 118 2750 PERC PUBLIC EMP RELTNS CMSN 119 2750 PERC HIGHER ED FUND 455 759.949 759.949 737,491 3000 DSHS SOCIAL & HEALTH SVCS (42,667)739,481 44,657 121 3020 HCQA 3030 DOH HEALTH 18,330 28,883 47,213 0 3040 TOBACCO SETTLEMENT AUTHORITY n 3050 DVA VETERANS AFFAIRS 5.316 13.955 19.271 3070 DEPT OF CHILDREN, YOUTH, & FAMIILIES 328,437 38,656 260,852 627,944 3100 DOC CORRECTIONS 56.405 103.145 159.550 127 3150 DSB SERVICES FOR THE BLIND 88.106 400 561 89,067 3250 SGC 3400 SAC STUDENT ACHIEVEMENT COUNCIL 562 (854)(291)3410 LEOFF RETIREMENT BD 40 88 128 130 131 3460 WA HIGHER EDUCATION FAC AUTH 4 63,447 2,878 3500 SPI SUPT OF PUBLIC INSTRUCTION 6,301 72,626 3510 SFB SCHOOL FOR BLIND 636 1.505 2.140 3520 SBCTC (Combined w/ 6990) 697 3530 CDHL CHILD DEAFNESS 1.917 2.614 3540 WFTECB WORKFORCE TRAIN & EDUC 95 320 416 109 237 3550 DAHP ARCH & HIST PRESERVATION 26,043 26,390

(64)

(64)

### CALCULATION OF FIXED COSTS

### BASED UP FISCAL YEAR 2021, FOR USE IN FISCAL YEAR 2023

**Summary by Department** 

**BUILDING OFM** 900 STATE 850 SEC CAP Department / Budget Account 1050 OFM 1790 DES DEPT Total Code **DEPRECIATION ADMINISTRATIO MANAGEMENT & TREASURER** ADMINISTRATIO OF ENTERPRISE **PRODUCTIVITY SVCS** Ν 3570 DEL EARLY LEARNING (4,364)(12,382)(16,745)140 3590 WCSC WA CHARTER SCHOOL COMMISSION (15)(15)141 3600 UW UNIV OF WASHINGTON 201,758 201,758 142 3650 WSU WASHINGTON STATE UNIV 27,826 27,826 143 3700 EWU EASTERN WA UNIV 1.927 1.927 144 3750 CWU CENTRAL WA UNIV 7,647 7,647 725 3760 TESC EVERGREEN STATE COLLEGE 725 146 3770 SIRTI 3800 WWU WESTERN WA UNIV 9,257 9,257 147 3870 ART STATE ARTS COMMISSION 129 2.034 2.163 3900 WHS STATE HISTORICAL SOCIETY 160 807 967 150 3950 EWH EAST WA STATE HIST SOCIETY 52 515 567 4050 DOT TRANSPORTATION 151 1.113.203 41.428 80.823 1.235.454 152 4060 CRAB COUNTY ROAD ADMIN BD 116 373 489 153 4070 TIB TRANSPORT IMPROV BD 48 401 449 154 4080 MAR 155 4100 TRC 53 149 202 4110 FMSIB FREIGHT MOBILITY STRATEGIC INV 52 16 68 4600 CRG COLUMBIA RIVER GORGE CMSN 56 187 243 157 4610 ECY ECOLOGY 8.671 21,337 30.008 4620 PLI POLLUTION LIABILITY INS 159 548 707 4650 PARKS & REC COMMISSION 4.030 10.838 14.868 4670 RCFB REC & CONSERV FUND BD 83,538 425 1,899 85,861 161 266 162 4680 EHO ENVIRON HEARINGS OFC 84 350 163 4710 SCC STATE CONSERV COMM 158 915 1.072 164 4760 GMHB REC & CONSERV FUND BD 23.535 962.974 4770 DFW DEPT OF FISH & FILDLIFE 928.749 10.689 4780 PSP PUGET SOUND PARTNERSHIP (1,695)338 704 (653)22,746 4900 DNR DEPT OF NAT RESOURCES 1,005,815 10,980 1,039,542 4950 AGR DEPT OF AGRICULTURE 293.336 3.594 10.133 307.063 5400 ESD EMPLOYMENT SECURITY DEPT 19,736 29,354 966,305 1,015,395 170 5990 WHCFA WA HEALTH CARE FAC AUTH 58 58 171 6990 CTCS 74,320 74,320 172 7070 SUNDRY CLAIMS (9)(9)173 7270 STADIUM & EXHIBITION CENTER (SECD) 1 174 OTHER (948,450)(948,450)12,362,076 534,634 4,764,558 5,740,191 6,630,990 497,765 30,530,214 Total

# STATE OF WASHINGTON FY 2023 SWCAP CALCULATION OF FIXED COSTS BASED UP FISCAL YEAR 2021, FOR USE IN FISCAL YEAR 2023

### **BUILDING DEPRECIATION**

| CAP<br>Code | Department / Budget Account                | Current Year<br>Totals | Prior Year Totals | Carry Forward | Fixed Allocation |
|-------------|--------------------------------------------|------------------------|-------------------|---------------|------------------|
| 2           | 1050 OFM ADMINISTRATION                    | 157,900                | -                 | -             | 157,900          |
| 4           | 900 STATE TREASURER                        | 406,726                | -                 | -             | 406,726          |
|             | 850 SEC ADMINISTRATION                     | 613,481                | -                 | -             | 613,481          |
| 6           | 1790 DES DEPT OF ENTERPRISE SVCS           | 373,941                | -                 | -             | 373,941          |
|             | Subtotal Central Service Agencies          | 1,552,048              | -                 | -             | 1,552,048        |
| 12          | 110 REP HOUSE OF REPRESENTATIVES           | 2,001,829              | 1,227,665         | 774,164       | 2,775,992        |
| 13          | 120 SEN SENATE                             | 2,338,465              | 1,815,793         | 522,672       | 2,861,136        |
| 15          | 140 JLARC JOINT LEG AUDIT & RVW CMTE       | 19,907                 | -                 | -             | 19,907           |
| 16          | 200 LEAP LEG EVAL & ACCOUNT PROG CMTE      | 9,504                  | -                 | -             | 9,504            |
| 18          | 370 OLSS LEGISLATIVE SUPPT SVCS            | 203,082                | 88,893            | 114,189       | 317,270          |
| 19          | 380 JLS JOINT LEGISLATIVE SYS CMTE         | 41,727                 | 34,884            | 6,844         | 48,571           |
| 20          | 400 SLC STATUTE LAW CMTE                   | 2,294                  | 28,789            | (26,495)      | (24,201)         |
| 21          | 450 SUP SUPREME COURT                      | 968,801                | 2,706,312         | (1,737,511)   | (768,709)        |
| 22          | 460 LAW STATE LAW LIBRARY                  | 440,099                | 1,280,993         | (840,893)     | (400,794)        |
| 24          | 500 CJC COMM ON JUDICIAL CONDUCT           | 12,791                 | 12,044            | 747           | 13,537           |
| 25          | 550 AOC ADMIN OFFICE OF COURTS             | 121,343                | 353,160           | (231,817)     | (110,475)        |
| 28          | 750 GOV GOVERNOR                           | 608,459                | 275,975           | 332,484       | 940,943          |
| 30          | 800 LTG LIEUTENANT GOVERNOR                | 312,886                | 63,052            | 249,833       | 562,719          |
| 35          | 860 INA INDIAN AFFAIRS                     | 3,243                  | 3,064             | 179           | 3,422            |
| 36          | 870 APA ASIAN PACIFIC AMER AFFAIRS         | 2,133                  | 1,986             | 147           | 2,280            |
| 39          | 950 SAO STATE AUDITOR                      | 15,442                 | 19,546            | (4,104)       | 11,338           |
| 40          | 990 COS CMTE ON SALARIES ELECTED OFFICIALS | 1,646                  | 1,434             | 212           | 1,858            |
| 41          | 1000 ATG ATTORNEY GENERAL                  | 738,622                | 786,188           | (47,566)      | 691,055          |
| 42          | 1010 CFC                                   | 12,749                 | 8,559             | 4,190         | 16,938           |
| 70          | 1180 CHA CMSN HISPANIC AFFAIRS             | 2,133                  | 1,986             | 147           | 2,280            |
| 71          | 1190 CAA CMSN AFRICAN-AMERICAN AFFAIRS     | 2,133                  | 1,986             | 147           | 2,280            |
| 78          | 1420 BTA BOARD OF TAX APPEALS              | 11,542                 | 9,397             | 2,146         | 13,688           |
| 80          | 1470 OMWBE MINORITY & WOMENS BUSINESS      | -                      | 10,379            | (10,379)      | (10,379)         |
| 83          | 1600 INS INSURANCE COMMISSIONER            | 16,832                 | 21,305            | (4,473)       | 12,358           |
| 84          | 1630 CTS CONSOLIDATED TECH SVCS            | 1,452                  | 1,098             | 354           | 1,806            |
| 111         | 2250 WSP STATE PATROL                      | 326,109                | 13,166            | 312,943       | 639,052          |
| 115         | 2400 DOL LICENSING                         | 1,059,149              | 1,127,358         | (68,208)      | 990,941          |
| 120         | 3000 DSHS SOCIAL & HEALTH SVCS             | 802,124                | 866,756           | (64,633)      | 737,491          |
| 125         | 3070 DEPT OF CHILDREN, YOUTH, & FAMILIES   | 328,437                | -                 | -             | 328,437          |
| 127         | 3150 DSB SERVICES FOR THE BLIND            | 71,475                 | 54,844            | 16,631        | 88,106           |
| 132         | 3500 SPI SUPT OF PUBLIC INSTRUCTION        | 359,800                | 656,152           | (296,353)     | 63,447           |
| 137         | 3550 DAHP ARCH & HIST PRESERVATION         | 23,075                 | 20,107            | 2,968         | 26,043           |
| 151         | 4050 DOT TRANSPORTATION                    | 1,183,776              | 1,254,350         | (70,574)      | 1,113,203        |
| 161         | 4670 RCFB REC & CONSERV FUND BD            | 77,242                 | 70,946            | 6,296         | 83,538           |
| 165         | 4770 DFW DEPT OF FISH & FILDLIFE           | 919,873                | 910,997           | 8,876         | 928,749          |
| 166         | 4780 PSP PUGET SOUND PARTNERSHIP           | 3,416                  | 8,527             | (5,111)       | (1,695)          |
| 167         | 4900 DNR DEPT OF NAT RESOURCES             | 996,203                | 986,590           | 9,613         | 1,005,815        |
| 168         | 4950 AGR DEPT OF AGRICULTURE               | 314,657                | 335,978           | (21,321)      | 293,336          |
| 169         | 5400 ESD EMPLOYMENT SECURITY DEPT          | 17,208                 | 14,681            | 2,528         | 19,736           |
| 174         | OTHER                                      | 144,335                | 1,237,120         | (1,092,785)   | (948,450)        |
|             | Subtotal Recieving Agencies                | 14,515,991             | 16,312,058        | (2,153,915)   | 12,362,076       |
|             | Total                                      | 16,068,039             | 16,312,058        | (2,153,915)   | 13,914,124       |

# STATE OF WASHINGTON FY 2023 SWCAP CALCULATION OF FIXED COSTS BASED UP FISCAL YEAR 2021, FOR USE IN FISCAL YEAR 2023

### 1050 OFM ADMINISTRATION

| CAP<br>Code | Department / Budget Account       | Current Year<br>Totals | Prior Year Totals | Carry Forward | Fixed Allocation |
|-------------|-----------------------------------|------------------------|-------------------|---------------|------------------|
| 2           | 1050 OFM ADMINISTRATION           | 29,435                 | -                 | -             | 29,435           |
| 3           | OFM MANAGEMENT & PRODUCTIVITY     | 169,119                | -                 | -             | 169,119          |
|             | Subtotal Central Service Agencies | 198,554                | -                 | -             | 198,554          |
| 52          | OFM LABOR FUND 436                | 117,794                | 306,232           | (188,437)     | (70,643)         |
| 54          | OFM SPECIAL PROJECTS              | 34,918                 | 100,404           | (65,486)      | (30,569)         |
| 55          | OFM CAPITAL FUND 057              | -                      | 60,242            | (60,242)      | (60,242)         |
| 56          | OFM MOTOR VEHICLE                 | 16,407                 | 61,497            | (45,090)      | (28,683)         |
| 61          | OFM CENTRAL SERVICES 468          | 287,334                | 973,917           | (686,583)     | (399,248)        |
| 62          | 1050 OFM OTHER                    | 999,149                | 706,592           | 292,557       | 1,291,706        |
| 66          | OFM PERSONNEL FUND 415            | 156,498                | 480,683           | (324,185)     | (167,687)        |
|             | Subtotal Recieving Agencies       | 1,612,100              | 2,689,567         | (1,077,466)   | 534,634          |
|             | Total                             | 1,810,654              | 2,689,567         | (1,077,466)   | 733,188          |

### CALCULATION OF FIXED COSTS BASED UP FISCAL YEAR 2021, FOR USE IN FISCAL YEAR 2023

### OFM MANAGEMENT & PRODUCTIVITY

| CAP<br>Code | Department / Budget Account                | Current Year<br>Totals | Prior Year Totals | Carry Forward | Fixed Allocation |
|-------------|--------------------------------------------|------------------------|-------------------|---------------|------------------|
| 2           | 1050 OFM ADMINISTRATION                    | 148,462                | -                 | =             | 148,462          |
| 3           | OFM MANAGEMENT & PRODUCTIVITY              | 765,151                | -                 | -             | 765,151          |
| 4           | 900 STATE TREASURER                        | 519                    | -                 | -             | 519              |
| 5           | 850 SEC ADMINISTRATION                     | 2,319                  | -                 | -             | 2,319            |
| 6           | 1790 DES DEPT OF ENTERPRISE SVCS           | 6,181                  | -                 | -             | 6,181            |
|             | Subtotal Central Service Agencies          | 922,631                | -                 | -             | 922,631          |
| 10          | 091 REDISTRICTING COMMISSION               | 22                     | -                 | -             | 22               |
| 12          | 110 REP HOUSE OF REPRESENTATIVES           | 3,183                  | 4,288             | (1,105)       | 2,077            |
| 13          | 120 SEN SENATE                             | 2,364                  | 3,132             | (769)         | 1,595            |
| 14          | 130 JTC JOINT TRANSPORT COMMITTEE          | 29                     | 45                | (16)          | 13               |
| 15          | 140 JLARC JOINT LEG AUDIT & RVW CMTE       | 219                    | 268               | (50)          | 169              |
| 16          | 200 LEAP LEG EVAL & ACCOUNT PROG CMTE      | 90                     | 127               | (38)          | 52               |
| 17          | 350 OSA OFFICE OF STATE ACTUARY            | 152                    | 220               | (68)          | 85               |
| 18          | 370 OLSS LEGISLATIVE SUPPT SVCS            | 297                    | 446               | (149)         | 149              |
| 19          | 380 JLS JOINT LEGISLATIVE SYS CMTE         | 538                    | 622               | (84)          | 453              |
| 20          | 400 SLC STATUTE LAW CMTE                   | 373                    | 529               | (156)         | 216              |
| 21          | 450 SUP SUPREME COURT                      | 563                    | 769               | (206)         | 357              |
| 22          | 460 LAW STATE LAW LIBRARY                  | 73                     | 110               | (37)          | 35               |
| 23          | 480 COA COURT OF APPEALS                   | 1,189                  | 1.654             | (465)         | 724              |
| 24          | 500 CJC COMM ON JUDICIAL CONDUCT           | 64                     | 88                | (24)          | 39               |
| 25          | 550 AOC ADMIN OFFICE OF COURTS             | 4.038                  | 5,462             | (1,424)       | 2,614            |
| 26          | 560 OPD PUBLIC DEFENSE                     | 183                    | 199               | (16)          | 167              |
| 27          | 570 OCLA CIVIL LEGAL AID                   | 39                     | 46                | (7)           | 31               |
| 28          | 750 GOV GOVERNOR                           | 612                    | 556               | 56            | 668              |
| 30          | 800 LTG LIEUTENANT GOVERNOR                | 59                     | 77                | (18)          | 42               |
| 31          | 820 PDC PUBLIC DISCLOSURE COMM             | 267                    | 227               | 40            | 307              |
| 35          | 860 INA INDIAN AFFAIRS                     | 17                     | 26                | (9)           | 8                |
| 36          | 870 APA ASIAN PACIFIC AMER AFFAIRS         | 24                     | 26                | (2)           | 22               |
| 39          | 950 SAO STATE AUDITOR                      | 3.558                  | 5.048             | (1,490)       | 2,068            |
| 40          | 990 COS CMTE ON SALARIES ELECTED OFFICIALS | 10                     | 16                | (6)           | 4                |
| 41          | 1000 ATG ATTORNEY GENERAL                  | 12,661                 | 15,874            | (3,213)       | 9,449            |
| 42          | 1010 CFC                                   | 95                     | 119               | (24)          | 71               |
| 43          | 1020 DFI FINANCIAL INSTITUTIONS            | 1,739                  | 2,459             | (719)         | 1,020            |
| 44          | 1030 COM COMMERCE                          | 3,204                  | 3,703             | (499)         | 2,705            |
| 45          | 1040 ERFC ECON & REV FORECAST CNCL         | 44                     | 63                | (19)          | 25               |
| 46          | OFM BUDGET                                 | 66                     | 03                | (13)          | 66               |
| 48          | OFM STATE POLICY                           | 211                    | (45,368)          | 45,579        | 45,791           |
| 49          | OFM FORECASTING                            | 168                    | (45,306)          | 45,579        | 168              |
| 52          | OFM LABOR FUND 436                         | (103,541)              | 60,967            | (164,508)     | (268,049)        |
| 54          | OFM SPECIAL PROJECTS                       | 127,584                | 185,181           | , , ,         | 69,988           |
|             |                                            | 127,364                | ,                 | (57,597)      |                  |
|             | OFM CAPITAL FUND 057 OFM MOTOR VEHICLE     | - 00 100               | 130,694           | (130,694)     | (130,694)        |
|             |                                            | 80,120                 | 133,417           | (53,297)      | 26,823           |
| 60          | OFM HIGHER EDUCATION 455                   | (748,500)              | 2 112 000         | (700 750)     | (748,500)        |
| 61          | OFM CENTRAL SERVICES 468                   | 1,403,131              | 2,112,889         | (709,758)     | 693,372          |
| 62          | 1050 OFM OTHER                             | 2,055,447              | 988,502           | 1,066,945     | 3,122,392        |
| 64          | 1070 HCA HEALTH CARE AUTHORITY             | 11,999                 | 14,130            | (2,131)       | 9,869            |
| 65          | 1100 OAH ADMINISTRATIVE HEARINGS           | 1,878                  | 1,995             | (117)         | 1,761            |
| 66          | OFM PERSONNEL FUND 415                     | 704,083                | 903,003           | (198,920)     | 505,163          |
| 68          | 1160 LOT STATE LOTTERY CMSN                | 1,055                  | 1,600             | (544)         | 511              |
| 69          | 1170 GMB GAMBLING CMSN                     | 916                    | 1,278             | (362)         | 553              |
| 70          | 1180 CHA CMSN HISPANIC AFFAIRS             | 26                     | 28                | (2)           | 24               |
| 71          | 1190 CAA CMSN AFRICAN-AMERICAN AFFAIRS     | 18                     | 25                | (7)           | 11               |

### CALCULATION OF FIXED COSTS BASED UP FISCAL YEAR 2021, FOR USE IN FISCAL YEAR 2023

### OFM MANAGEMENT & PRODUCTIVITY

| CAP<br>Code | Department / Budget Account                                  | Current Year<br>Totals | Prior Year Totals | Carry Forward      | Fixed Allocation  |
|-------------|--------------------------------------------------------------|------------------------|-------------------|--------------------|-------------------|
| 72          | 1200 HUM HUMAN RIGHTS CMSN                                   | 220                    | 299               | (80)               | 140               |
| 73          | 1240 DRS RETIREMENT SYSTEMS                                  | 2,188                  | 2,930             | (742)              | 1,446             |
| 74          | 1260 SIB INVESTMENT BOARD                                    | 967                    | 1,178             | (211)              | 756               |
| 77          | 1400 DOR DEPT OF REVENUE                                     | 10,289                 | 14,722            | (4,433)            | 5,856             |
| 78          | 1420 BTA BOARD OF TAX APPEALS                                | 130                    | 141               | (11)               | 119               |
| 80          | 1470 OMWBE MINORITY & WOMENS BUSINESS                        | 220                    | 235               | (15)               | 204               |
| 81          | 1480 HFC HOUSING FINANCE CMSN                                | 27                     | -                 | -                  | 27                |
| 83          | 1600 INS INSURANCE COMMISSIONER                              | 2,199                  | 2,925             | (726)              | 1,473             |
| 84          | 1630 CTS CONSOLIDATED TECH SVCS                              | 2,481                  | 5,699             | (3,217)            | (736)             |
| 85          | 1650 ACB BOARD OF ACCOUNTANCY                                | 88                     | 117               | (30)               | 58                |
| 86          | 1660 BD OF REG ENGINEER/SURVEYORS                            | 73                     | -                 | -                  | 73                |
| 105         | 1850 HRC HORSE RACING COMMISSION                             | 89                     | 168               | (79)               | 9                 |
| 106         | 1900 IND BD OF INDUST INSURANCE APLS                         | 1,254                  | 1,952             | (697)              | 557               |
| 107         | 1950 LCB LIQUOR CONTROL BOARD                                | 2,935                  | 4,364             | (1,428)            | 1,507             |
| 108         | 2050 BPC BOARD OF PILOTAGE COMM                              | 30                     | 40                | (10)               | 20                |
| 109         | 2150 UTC UTILITIES & TRANSPORT COMM                          | 1,344                  | 1,870             | (526)              | 818               |
| 110         | 2200 BVFFRO VD OF VOLUNTEER FIREFIGHTERS                     | 27                     | 47                | (20)               | 7                 |
| 111         | 2250 WSP STATE PATROL                                        | 20,720                 | 28,788            | (8,068)            | 12,652            |
| 112         |                                                              | 522                    | 655               | (133)              | 390               |
| 113         | 2280 STS TRAFFIC SAFETY CMSN                                 | 190                    | 308               | (118)              | 72                |
| 114         | 2350 L&I LABOR & INDUSTRIES                                  | 27,480                 | 36,466            | (8,986)            | 18,494            |
| 115         | 2400 DOL LICENSING                                           | 11,413                 | 17,230            | (5,817)            | 5,596             |
| 116         | 2450 MIL MILITARY                                            | 3,080                  | 4,147             | (1,067)            | 2,014             |
| 118         | 2750 PERC PUBLIC EMP RELTNS CMSN                             | 253                    | 303               | (50)               | 202               |
| 119         | 2750 PERC HIGHER ED FUND 455                                 | -                      | (759,949)         | 759,949            | 759,949           |
| 120         | 3000 DSHS SOCIAL & HEALTH SVCS                               | 141,780                | 238,902           | (97,123)           | 44,657            |
| 122         | 3030 DOH HEALTH                                              | 20,204                 | 22,078            | (1,874)            | 18,330            |
| 124         | 3050 DVA VETERANS AFFAIRS                                    | 7,577                  | 9,837             | (2,260)            | 5,316             |
| 125         | 3070 DEPT OF CHILDREN, YOUTH, & FAMILLIES                    | 38,656                 | -                 | -                  | 38,656            |
| 126         | 3100 DOC CORRECTIONS                                         | 82,152                 | 107,900           | (25,747)           | 56,405            |
| 127         | 3150 DSB SERVICES FOR THE BLIND                              | 699                    | 998               | (299)              | 400               |
| 129         | 3400 SAC STUDENT ACHIEVEMENT COUNCIL                         | 946                    | 1,330             | (384)              | 562               |
| 130         | 3410 LEOFF RETIREMENT BD                                     | 63                     | 85                | (23)               | 40                |
| 132         |                                                              | 3,912                  | 4,946             | (1,034)            | 2,878             |
| 133         | 3510 SFB SCHOOL FOR BLIND                                    | 915                    | 1,194             | (279)              | 636               |
| 135         | 3530 CDHL CHILD DEAFNESS                                     | 1,100                  | 1,503             | (403)              | 697               |
| 136         | 3540 WFTECB WORKFORCE TRAIN & EDUC                           | 223                    | 351               | (128)              | 95                |
| 137         | 3550 DAHP ARCH & HIST PRESERVATION                           | 172                    | 235               | (63)               | 109               |
| 139<br>141  | 3570 DEL EARLY LEARNING                                      | 274.379                | 4,364             | (4,364)            | (4,364)           |
| 141         | 3600 UW UNIV OF WASHINGTON<br>3650 WSU WASHINGTON STATE UNIV | 64,363                 | 347,000           | (72,621)           | 201,758<br>27.826 |
| 142         | 3700 EWU EASTERN WA UNIV                                     | 12,316                 | 100,899<br>22,704 | (36,537)           | ,                 |
| 143         | 3750 CWU CENTRAL WA UNIV                                     | 17,143                 |                   | (10,388)           | 1,927<br>7.647    |
| 144         | 3760 TESC EVERGREEN STATE COLLEGE                            | 5,470                  | 26,640<br>10,215  | (9,496)<br>(4,745) | 7,647             |
| 145         | 3800 WWU WESTERN WA UNIV                                     | 19.657                 | 30,057            | ( , ,              | 9.257             |
| 147         | 3870 ART STATE ARTS COMMISSION                               | 19,057                 | 204               | (10,400)           | 129               |
| 149         | 3900 WHS STATE HISTORICAL SOCIETY                            | 286                    | 412               | (37)<br>(126)      | 160               |
| 150         | 3950 EWH EAST WA STATE HIST SOCIETY                          | 215                    | 378               | (163)              | 52                |
| 151         | 4050 DOT TRANSPORTATION                                      | 63,204                 | 84,981            | (21,776)           | 41.428            |
| 152         | 4060 CRAB COUNTY ROAD ADMIN BD                               | 148                    | 179               | (31)               | 116               |
| 153         | 4000 CRAB COUNTY ROAD ADMIN BD                               | 80                     | 179               | (32)               | 48                |
| 155         | 4100 TRC                                                     | 80<br>65               | 78                | (32)               | 48<br>53          |
| 156         | 4110 FMSIB FREIGHT MOBILITY STRATEGIC INV                    | 21                     | 76<br>25          | (4)                | 16                |
| 100         | THE WOOD FREIGHT WODILITE STRATEGIC INV                      | 21                     | 25                | (4)                | 10                |

### CALCULATION OF FIXED COSTS BASED UP FISCAL YEAR 2021, FOR USE IN FISCAL YEAR 2023

### OFM MANAGEMENT & PRODUCTIVITY

| CAP<br>Code | Department / Budget Account        | Current Year<br>Totals | Prior Year Totals | Carry Forward | Fixed Allocation |
|-------------|------------------------------------|------------------------|-------------------|---------------|------------------|
| 157         | 4600 CRG COLUMBIA RIVER GORGE CMSN | 66                     | 77                | (10)          | 56               |
| 158         | 4610 ECY ECOLOGY                   | 13,942                 | 19,213            | (5,271)       | 8,671            |
| 159         | 4620 PLI POLLUTION LIABILITY INS   | 156                    | 153               | 3             | 159              |
| 160         | 4650 PARKS & REC COMMISSION        | 6,356                  | 8,683             | (2,326)       | 4,030            |
| 161         | 4670 RCFB REC & CONSERV FUND BD    | 541                    | 658               | (116)         | 425              |
| 162         | 4680 EHO ENVIRON HEARINGS OFC      | 129                    | 174               | (45)          | 84               |
| 163         | 4710 SCC STATE CONSERV COMM        | 202                    | 247               | (45)          | 158              |
| 165         | 4770 DFW DEPT OF FISH & FILDLIFE   | 16,576                 | 22,463            | (5,887)       | 10,689           |
| 166         | 4780 PSP PUGET SOUND PARTNERSHIP   | 404                    | 470               | (66)          | 338              |
| 167         | 4900 DNR DEPT OF NAT RESOURCES     | 16,688                 | 22,396            | (5,708)       | 10,980           |
| 168         | 4950 AGR DEPT OF AGRICULTURE       | 7,088                  | 10,582            | (3,494)       | 3,594            |
| 169         | 5400 ESD EMPLOYMENT SECURITY DEPT  | 23,745                 | 18,136            | 5,609         | 29,354           |
| 171         | 6990 CTCS                          | 134,388                | 194,455           | (60,068)      | 74,320           |
|             | Subtotal Recieving Agencies        | 4,634,779              | 5,214,486         | 129,779       | 4,764,558        |
|             | Total                              | 5,557,410              | 5,214,486         | 129,779       | 5,687,189        |

### CALCULATION OF FIXED COSTS BASED UP FISCAL YEAR 2021, FOR USE IN FISCAL YEAR 2023

### 900 STATE TREASURER

| 2       1050 OFM ADMINISTRATION       5,547       -         4       900 STATE TREASURER       10,854       -         5       850 SEC ADMINISTRATION       8,360       -         6       1790 DES DEPT OF ENTERPRISE SVCS       12,295       -         Subtotal Central Service Agencies       37,056       -         11       100 BRI       106       98         12       110 REP HOUSE OF REPRESENTATIVES       4,593       6,035         13       120 SEN SENATE       3,648       4,593         14       130 JTC JOINT TRANSPORT COMMITTEE       93       163         15       140 JLARC JOINT LEG AUDIT & RVW CMTE       305       388         16       200 LEAP LEG EVAL & ACCOUNT PROG CMTE       141       220         17       350 OSA OFFICE OF STATE ACTUARY       246       286         18       370 OLSS LEGISLATIVE SUPPT SVCS       586       846         19       380 JLS JOINT LEGISLATIVE SYS CMTE       1,012       993         20       400 SLC STATUTE LAW CMTE       538       642         21       450 SUP SUPREME COURT       839       1,012         22       460 LAW STATE LAW LIBRARY       179       267         23       480 C                                                                                                                                                                                                                                                                                                                                                                                                      | 8 (1,442) (945) (70) (83) (79) (40) (260) 18 (104) (173) (88) (181) (48) (2,542) (507) 118                                     | 5,547 10,854 8,360 12,295 37,056 114 3,150 2,703 24 222 63 206 326 1,030 434 666 92 1,638 122 5,561 2,939                                          |
|-----------------------------------------------------------------------------------------------------------------------------------------------------------------------------------------------------------------------------------------------------------------------------------------------------------------------------------------------------------------------------------------------------------------------------------------------------------------------------------------------------------------------------------------------------------------------------------------------------------------------------------------------------------------------------------------------------------------------------------------------------------------------------------------------------------------------------------------------------------------------------------------------------------------------------------------------------------------------------------------------------------------------------------------------------------------------------------------------------------------------------------------------------------------------------------------------------------------------------------------------------------------------------------------------------------------------------------------------------------------------------------------------------------------------------------------------------------------------------------------------------------------------------------------------------------------|--------------------------------------------------------------------------------------------------------------------------------|----------------------------------------------------------------------------------------------------------------------------------------------------|
| 5       850 SEC ADMINISTRATION       8,360       -         6       1790 DES DEPT OF ENTERPRISE SVCS       12,295       -         Subtotal Central Service Agencies       37,056       -         11       100 BRI       106       98         12       110 REP HOUSE OF REPRESENTATIVES       4,593       6,035         13       120 SEN SENATE       3,648       4,593         14       130 JTC JOINT TRANSPORT COMMITTEE       93       163         15       140 JLARC JOINT LEG AUDIT & RVW CMTE       305       388         16       200 LEAP LEG EVAL & ACCOUNT PROG CMTE       141       220         17       350 OSA OFFICE OF STATE ACTUARY       246       286         18       370 OLSS LEGISLATIVE SUPPT SVCS       586       846         19       380 JLS JOINT LEGISLATIVE SYS CMTE       1,012       993         20       400 SLC STATUTE LAW CMTE       538       642         21       450 SUP SUPREME COURT       839       1,012         22       460 LAW STATE LAW LIBRARY       179       267         23       480 COA COURT OF APPEALS       1,819       2,000         24       500 CJC COMM ON JUDICIAL CONDUCT       170       218         25 </td <td></td> <td>8,360<br/>12,295<br/>37,056<br/>114<br/>3,150<br/>2,703<br/>24<br/>222<br/>63<br/>206<br/>326<br/>1,030<br/>434<br/>666<br/>92<br/>1,638<br/>122<br/>5,561<br/>2,939</td>                                                                                                                                                                                                  |                                                                                                                                | 8,360<br>12,295<br>37,056<br>114<br>3,150<br>2,703<br>24<br>222<br>63<br>206<br>326<br>1,030<br>434<br>666<br>92<br>1,638<br>122<br>5,561<br>2,939 |
| 6         1790 DES DEPT OF ENTERPRISE SVCS         12,295         -           Subtotal Central Service Agencies         37,056         -           11         100 BRI         106         98           12         110 REP HOUSE OF REPRESENTATIVES         4,593         6,035           13         120 SEN SENATE         3,648         4,593           14         130 JTC JOINT TRANSPORT COMMITTEE         93         163           15         140 JLARC JOINT LEG AUDIT & RVW CMTE         305         388           16         200 LEAP LEG EVAL & ACCOUNT PROG CMTE         141         220           17         350 OSA OFFICE OF STATE ACTUARY         246         286           18         370 OLSS LEGISLATIVE SUPPT SVCS         586         846           19         380 JLS JOINT LEGISLATIVE SYS CMTE         1,012         993           20         400 SLC STATUTE LAW CMTE         538         642           21         450 SUP SUPREME COURT         839         1,012           22         460 LAW STATE LAW LIBRARY         179         267           23         480 COA COURT OF APPEALS         1,819         2,000           24         500 CJC COMM ON JUDICIAL CONDUCT         170         218 <t< td=""><td>(1,442)<br/>(945)<br/>(70)<br/>(83)<br/>(79)<br/>(40)<br/>(260)<br/>18<br/>(104)<br/>(173)<br/>(88)<br/>(181)<br/>(48)<br/>(2,542)<br/>(507)</td><td>12,295<br/>37,056<br/>114<br/>3,150<br/>2,703<br/>24<br/>222<br/>63<br/>206<br/>326<br/>1,030<br/>434<br/>666<br/>92<br/>1,638<br/>122<br/>5,561<br/>2,939</td></t<> | (1,442)<br>(945)<br>(70)<br>(83)<br>(79)<br>(40)<br>(260)<br>18<br>(104)<br>(173)<br>(88)<br>(181)<br>(48)<br>(2,542)<br>(507) | 12,295<br>37,056<br>114<br>3,150<br>2,703<br>24<br>222<br>63<br>206<br>326<br>1,030<br>434<br>666<br>92<br>1,638<br>122<br>5,561<br>2,939          |
| Subtotal Central Service Agencies         37,056         -           11         100 BRI         106         98           12         110 REP HOUSE OF REPRESENTATIVES         4,593         6,035           13         120 SEN SENATE         3,648         4,593           14         130 JTC JOINT TRANSPORT COMMITTEE         93         163           15         140 JLARC JOINT LEG AUDIT & RVW CMTE         305         388           16         200 LEAP LEG EVAL & ACCOUNT PROG CMTE         141         220           17         350 OSA OFFICE OF STATE ACTUARY         246         286           18         370 OLSS LEGISLATIVE SUPPT SVCS         586         846           19         380 JLS JOINT LEGISLATIVE SYS CMTE         1,012         993           20         400 SLC STATUTE LAW CMTE         538         642           21         450 SUP SUPREME COURT         839         1,012           22         460 LAW STATE LAW LIBRARY         179         267           23         480 COA COURT OF APPEALS         1,819         2,000           24         500 CJC COMM ON JUDICIAL CONDUCT         170         218           25         550 AOC ADMIN OFFICE OF COURTS         8,102         10,644                                                                                                                                                                                                                                                                                                                                      | (1,442)<br>(945)<br>(70)<br>(83)<br>(79)<br>(40)<br>(260)<br>18<br>(104)<br>(173)<br>(88)<br>(181)<br>(48)<br>(2,542)<br>(507) | 37,056<br>114<br>3,150<br>2,703<br>24<br>222<br>63<br>206<br>326<br>1,030<br>434<br>666<br>92<br>1,638<br>122<br>5,561<br>2,939                    |
| 11       100 BRI       106       98         12       110 REP HOUSE OF REPRESENTATIVES       4,593       6,035         13       120 SEN SENATE       3,648       4,593         14       130 JTC JOINT TRANSPORT COMMITTEE       93       163         15       140 JLARC JOINT LEG AUDIT & RVW CMTE       305       388         16       200 LEAP LEG EVAL & ACCOUNT PROG CMTE       141       220         17       350 OSA OFFICE OF STATE ACTUARY       246       286         18       370 OLSS LEGISLATIVE SUPPT SVCS       586       846         19       380 JLS JOINT LEGISLATIVE SYS CMTE       1,012       993         20       400 SLC STATUTE LAW CMTE       538       642         21       450 SUP SUPREME COURT       839       1,012         22       460 LAW STATE LAW LIBRARY       179       267         23       480 COA COURT OF APPEALS       1,819       2,000         24       500 CJC COMM ON JUDICIAL CONDUCT       170       218         25       550 AOC ADMIN OFFICE OF COURTS       8,102       10,644         26       560 OPD PUBLIC DEFENSE       3,447       3,954                                                                                                                                                                                                                                                                                                                                                                                                                                                                 | (1,442)<br>(945)<br>(70)<br>(83)<br>(79)<br>(40)<br>(260)<br>18<br>(104)<br>(173)<br>(88)<br>(181)<br>(48)<br>(2,542)<br>(507) | 114 3,150 2,703 24 222 63 206 326 1,030 434 666 92 1,638 122 5,561 2,939                                                                           |
| 12       110 REP HOUSE OF REPRESENTATIVES       4,593       6,035         13       120 SEN SENATE       3,648       4,593         14       130 JTC JOINT TRANSPORT COMMITTEE       93       163         15       140 JLARC JOINT LEG AUDIT & RVW CMTE       305       388         16       200 LEAP LEG EVAL & ACCOUNT PROG CMTE       141       220         17       350 OSA OFFICE OF STATE ACTUARY       246       286         18       370 OLSS LEGISLATIVE SUPPT SVCS       586       846         19       380 JLS JOINT LEGISLATIVE SYS CMTE       1,012       993         20       400 SLC STATUTE LAW CMTE       538       642         21       450 SUP SUPREME COURT       839       1,012         22       460 LAW STATE LAW LIBRARY       179       267         23       480 COA COURT OF APPEALS       1,819       2,000         24       500 CJC COMM ON JUDICIAL CONDUCT       170       218         25       550 AOC ADMIN OFFICE OF COURTS       8,102       10,644         26       560 OPD PUBLIC DEFENSE       3,447       3,954                                                                                                                                                                                                                                                                                                                                                                                                                                                                                                             | (1,442)<br>(945)<br>(70)<br>(83)<br>(79)<br>(40)<br>(260)<br>18<br>(104)<br>(173)<br>(88)<br>(181)<br>(48)<br>(2,542)<br>(507) | 3,150<br>2,703<br>24<br>222<br>63<br>206<br>326<br>1,030<br>434<br>666<br>92<br>1,638<br>122<br>5,561<br>2,939                                     |
| 13       120 SEN SENATE       3,648       4,593         14       130 JTC JOINT TRANSPORT COMMITTEE       93       163         15       140 JLARC JOINT LEG AUDIT & RVW CMTE       305       388         16       200 LEAP LEG EVAL & ACCOUNT PROG CMTE       141       220         17       350 OSA OFFICE OF STATE ACTUARY       246       286         18       370 OLSS LEGISLATIVE SUPPT SVCS       586       846         19       380 JLS JOINT LEGISLATIVE SYS CMTE       1,012       993         20       400 SLC STATUTE LAW CMTE       538       642         21       450 SUP SUPREME COURT       839       1,012         22       460 LAW STATE LAW LIBRARY       179       267         23       480 COA COURT OF APPEALS       1,819       2,000         24       500 CJC COMM ON JUDICIAL CONDUCT       170       218         25       550 AOC ADMIN OFFICE OF COURTS       8,102       10,644         26       560 OPD PUBLIC DEFENSE       3,447       3,954                                                                                                                                                                                                                                                                                                                                                                                                                                                                                                                                                                                       | (945)<br>(70)<br>(83)<br>(79)<br>(40)<br>(260)<br>18<br>(104)<br>(173)<br>(88)<br>(181)<br>(48)<br>(2,542)<br>(507)            | 2,703<br>24<br>222<br>63<br>206<br>326<br>1,030<br>434<br>666<br>92<br>1,638<br>122<br>5,561<br>2,939                                              |
| 14       130 JTC JOINT TRANSPORT COMMITTEE       93       163         15       140 JLARC JOINT LEG AUDIT & RVW CMTE       305       388         16       200 LEAP LEG EVAL & ACCOUNT PROG CMTE       141       220         17       350 OSA OFFICE OF STATE ACTUARY       246       286         18       370 OLSS LEGISLATIVE SUPPT SVCS       586       846         19       380 JLS JOINT LEGISLATIVE SYS CMTE       1,012       993         20       400 SLC STATUTE LAW CMTE       538       642         21       450 SUP SUPREME COURT       839       1,012         22       460 LAW STATE LAW LIBRARY       179       267         23       480 COA COURT OF APPEALS       1,819       2,000         24       500 CJC COMM ON JUDICIAL CONDUCT       170       218         25       550 AOC ADMIN OFFICE OF COURTS       8,102       10,644         26       560 OPD PUBLIC DEFENSE       3,447       3,954                                                                                                                                                                                                                                                                                                                                                                                                                                                                                                                                                                                                                                               | (70)<br>(83)<br>(79)<br>(40)<br>(260)<br>18<br>(104)<br>(173)<br>(88)<br>(181)<br>(48)<br>(2,542)<br>(507)                     | 24<br>222<br>63<br>206<br>326<br>1,030<br>434<br>666<br>92<br>1,638<br>122<br>5,561<br>2,939                                                       |
| 15       140 JLARC JOINT LEG AUDIT & RVW CMTE       305       388         16       200 LEAP LEG EVAL & ACCOUNT PROG CMTE       141       220         17       350 OSA OFFICE OF STATE ACTUARY       246       286         18       370 OLSS LEGISLATIVE SUPPT SVCS       586       846         19       380 JLS JOINT LEGISLATIVE SYS CMTE       1,012       993         20       400 SLC STATUTE LAW CMTE       538       642         21       450 SUP SUPREME COURT       839       1,012         22       460 LAW STATE LAW LIBRARY       179       267         23       480 COA COURT OF APPEALS       1,819       2,000         24       500 CJC COMM ON JUDICIAL CONDUCT       170       218         25       550 AOC ADMIN OFFICE OF COURTS       8,102       10,644         26       560 OPD PUBLIC DEFENSE       3,447       3,954                                                                                                                                                                                                                                                                                                                                                                                                                                                                                                                                                                                                                                                                                                                     | (83)<br>(79)<br>(40)<br>(260)<br>18<br>(104)<br>(173)<br>(88)<br>(181)<br>(48)<br>(2,542)<br>(507)                             | 222<br>63<br>206<br>326<br>1,030<br>434<br>666<br>92<br>1,638<br>122<br>5,561<br>2,939                                                             |
| 16       200 LEAP LEG EVAL & ACCOUNT PROG CMTE       141       220         17       350 OSA OFFICE OF STATE ACTUARY       246       286         18       370 OLSS LEGISLATIVE SUPPT SVCS       586       846         19       380 JLS JOINT LEGISLATIVE SYS CMTE       1,012       993         20       400 SLC STATUTE LAW CMTE       538       642         21       450 SUP SUPREME COURT       839       1,012         22       460 LAW STATE LAW LIBRARY       179       267         23       480 COA COURT OF APPEALS       1,819       2,000         24       500 CJC COMM ON JUDICIAL CONDUCT       170       218         25       550 AOC ADMIN OFFICE OF COURTS       8,102       10,644         26       560 OPD PUBLIC DEFENSE       3,447       3,954                                                                                                                                                                                                                                                                                                                                                                                                                                                                                                                                                                                                                                                                                                                                                                                               | (79)<br>(40)<br>(260)<br>18<br>(104)<br>(173)<br>(88)<br>(181)<br>(48)<br>(2,542)<br>(507)                                     | 63<br>206<br>326<br>1,030<br>434<br>666<br>92<br>1,638<br>122<br>5,561<br>2,939                                                                    |
| 17       350 OSA OFFICE OF STATE ACTUARY       246       286         18       370 OLSS LEGISLATIVE SUPPT SVCS       586       846         19       380 JLS JOINT LEGISLATIVE SYS CMTE       1,012       993         20       400 SLC STATUTE LAW CMTE       538       642         21       450 SUP SUPREME COURT       839       1,012         22       460 LAW STATE LAW LIBRARY       179       267         23       480 COA COURT OF APPEALS       1,819       2,000         24       500 CJC COMM ON JUDICIAL CONDUCT       170       218         25       550 AOC ADMIN OFFICE OF COURTS       8,102       10,644         26       560 OPD PUBLIC DEFENSE       3,447       3,954                                                                                                                                                                                                                                                                                                                                                                                                                                                                                                                                                                                                                                                                                                                                                                                                                                                                          | (40)<br>(260)<br>18<br>(104)<br>(173)<br>(88)<br>(181)<br>(48)<br>(2,542)<br>(507)                                             | 206<br>326<br>1,030<br>434<br>666<br>92<br>1,638<br>122<br>5,561<br>2,939                                                                          |
| 18       370 OLSS LEGISLATIVE SUPPT SVCS       586       846         19       380 JLS JOINT LEGISLATIVE SYS CMTE       1,012       993         20       400 SLC STATUTE LAW CMTE       538       642         21       450 SUP SUPREME COURT       839       1,012         22       460 LAW STATE LAW LIBRARY       179       267         23       480 COA COURT OF APPEALS       1,819       2,000         24       500 CJC COMM ON JUDICIAL CONDUCT       170       218         25       550 AOC ADMIN OFFICE OF COURTS       8,102       10,644         26       560 OPD PUBLIC DEFENSE       3,447       3,954                                                                                                                                                                                                                                                                                                                                                                                                                                                                                                                                                                                                                                                                                                                                                                                                                                                                                                                                               | (260)<br>18<br>(104)<br>(173)<br>(88)<br>(181)<br>(48)<br>(2,542)<br>(507)                                                     | 326<br>1,030<br>434<br>666<br>92<br>1,638<br>122<br>5,561<br>2,939                                                                                 |
| 19       380 JLS JOINT LEGISLATIVE SYS CMTE       1,012       993         20       400 SLC STATUTE LAW CMTE       538       642         21       450 SUP SUPREME COURT       839       1,012         22       460 LAW STATE LAW LIBRARY       179       267         23       480 COA COURT OF APPEALS       1,819       2,000         24       500 CJC COMM ON JUDICIAL CONDUCT       170       218         25       550 AOC ADMIN OFFICE OF COURTS       8,102       10,644         26       560 OPD PUBLIC DEFENSE       3,447       3,954                                                                                                                                                                                                                                                                                                                                                                                                                                                                                                                                                                                                                                                                                                                                                                                                                                                                                                                                                                                                                    | 18<br>(104)<br>(173)<br>(88)<br>(181)<br>(48)<br>(2,542)<br>(507)                                                              | 1,030<br>434<br>666<br>92<br>1,638<br>122<br>5,561<br>2,939                                                                                        |
| 20       400 SLC STATUTE LAW CMTE       538       642         21       450 SUP SUPREME COURT       839       1,012         22       460 LAW STATE LAW LIBRARY       179       267         23       480 COA COURT OF APPEALS       1,819       2,000         24       500 CJC COMM ON JUDICIAL CONDUCT       170       218         25       550 AOC ADMIN OFFICE OF COURTS       8,102       10,644         26       560 OPD PUBLIC DEFENSE       3,447       3,954                                                                                                                                                                                                                                                                                                                                                                                                                                                                                                                                                                                                                                                                                                                                                                                                                                                                                                                                                                                                                                                                                              | (104)<br>(173)<br>(88)<br>(181)<br>(48)<br>(2,542)<br>(507)                                                                    | 434<br>666<br>92<br>1,638<br>122<br>5,561<br>2,939                                                                                                 |
| 21       450 SUP SUPREME COURT       839       1,012         22       460 LAW STATE LAW LIBRARY       179       267         23       480 COA COURT OF APPEALS       1,819       2,000         24       500 CJC COMM ON JUDICIAL CONDUCT       170       218         25       550 AOC ADMIN OFFICE OF COURTS       8,102       10,644         26       560 OPD PUBLIC DEFENSE       3,447       3,954                                                                                                                                                                                                                                                                                                                                                                                                                                                                                                                                                                                                                                                                                                                                                                                                                                                                                                                                                                                                                                                                                                                                                            | (173)<br>(88)<br>(181)<br>(48)<br>(2,542)<br>(507)                                                                             | 666<br>92<br>1,638<br>122<br>5,561<br>2,939                                                                                                        |
| 22       460 LAW STATE LAW LIBRARY       179       267         23       480 COA COURT OF APPEALS       1,819       2,000         24       500 CJC COMM ON JUDICIAL CONDUCT       170       218         25       550 AOC ADMIN OFFICE OF COURTS       8,102       10,644         26       560 OPD PUBLIC DEFENSE       3,447       3,954                                                                                                                                                                                                                                                                                                                                                                                                                                                                                                                                                                                                                                                                                                                                                                                                                                                                                                                                                                                                                                                                                                                                                                                                                         | (88)<br>(181)<br>(48)<br>(2,542)<br>(507)                                                                                      | 92<br>1,638<br>122<br>5,561<br>2,939                                                                                                               |
| 23       480 COA COURT OF APPEALS       1,819       2,000         24       500 CJC COMM ON JUDICIAL CONDUCT       170       218         25       550 AOC ADMIN OFFICE OF COURTS       8,102       10,644         26       560 OPD PUBLIC DEFENSE       3,447       3,954                                                                                                                                                                                                                                                                                                                                                                                                                                                                                                                                                                                                                                                                                                                                                                                                                                                                                                                                                                                                                                                                                                                                                                                                                                                                                        | (181)<br>(48)<br>(2,542)<br>(507)                                                                                              | 1,638<br>122<br>5,561<br>2,939                                                                                                                     |
| 24       500 CJC COMM ON JUDICIAL CONDUCT       170       218         25       550 AOC ADMIN OFFICE OF COURTS       8,102       10,644         26       560 OPD PUBLIC DEFENSE       3,447       3,954                                                                                                                                                                                                                                                                                                                                                                                                                                                                                                                                                                                                                                                                                                                                                                                                                                                                                                                                                                                                                                                                                                                                                                                                                                                                                                                                                          | (48)<br>(2,542)<br>(507)                                                                                                       | 122<br>5,561<br>2,939                                                                                                                              |
| 25       550 AOC ADMIN OFFICE OF COURTS       8,102       10,644         26       560 OPD PUBLIC DEFENSE       3,447       3,954                                                                                                                                                                                                                                                                                                                                                                                                                                                                                                                                                                                                                                                                                                                                                                                                                                                                                                                                                                                                                                                                                                                                                                                                                                                                                                                                                                                                                                | (2,542)<br>(507)                                                                                                               | 5,561<br>2,939                                                                                                                                     |
| 26 560 OPD PUBLIC DEFENSE 3,447 3,954                                                                                                                                                                                                                                                                                                                                                                                                                                                                                                                                                                                                                                                                                                                                                                                                                                                                                                                                                                                                                                                                                                                                                                                                                                                                                                                                                                                                                                                                                                                           | (507)                                                                                                                          | 2,939                                                                                                                                              |
|                                                                                                                                                                                                                                                                                                                                                                                                                                                                                                                                                                                                                                                                                                                                                                                                                                                                                                                                                                                                                                                                                                                                                                                                                                                                                                                                                                                                                                                                                                                                                                 |                                                                                                                                |                                                                                                                                                    |
| 27 570 OCLA CIVIL LEGAL AID 566 447                                                                                                                                                                                                                                                                                                                                                                                                                                                                                                                                                                                                                                                                                                                                                                                                                                                                                                                                                                                                                                                                                                                                                                                                                                                                                                                                                                                                                                                                                                                             | 118                                                                                                                            | 201                                                                                                                                                |
|                                                                                                                                                                                                                                                                                                                                                                                                                                                                                                                                                                                                                                                                                                                                                                                                                                                                                                                                                                                                                                                                                                                                                                                                                                                                                                                                                                                                                                                                                                                                                                 | 110                                                                                                                            | 684                                                                                                                                                |
| 28 750 GOV GOVERNOR 1,036 863                                                                                                                                                                                                                                                                                                                                                                                                                                                                                                                                                                                                                                                                                                                                                                                                                                                                                                                                                                                                                                                                                                                                                                                                                                                                                                                                                                                                                                                                                                                                   | 173                                                                                                                            | 1,209                                                                                                                                              |
| 29 760 SAG - 1                                                                                                                                                                                                                                                                                                                                                                                                                                                                                                                                                                                                                                                                                                                                                                                                                                                                                                                                                                                                                                                                                                                                                                                                                                                                                                                                                                                                                                                                                                                                                  | (1)                                                                                                                            | (1)                                                                                                                                                |
| 30 800 LTG LIEUTENANT GOVERNOR 113 135                                                                                                                                                                                                                                                                                                                                                                                                                                                                                                                                                                                                                                                                                                                                                                                                                                                                                                                                                                                                                                                                                                                                                                                                                                                                                                                                                                                                                                                                                                                          | (22)                                                                                                                           | 92                                                                                                                                                 |
| 31 820 PDC PUBLIC DISCLOSURE COMM 549 336                                                                                                                                                                                                                                                                                                                                                                                                                                                                                                                                                                                                                                                                                                                                                                                                                                                                                                                                                                                                                                                                                                                                                                                                                                                                                                                                                                                                                                                                                                                       | 213                                                                                                                            | 762                                                                                                                                                |
| 35 860 INA INDIAN AFFAIRS 52 85                                                                                                                                                                                                                                                                                                                                                                                                                                                                                                                                                                                                                                                                                                                                                                                                                                                                                                                                                                                                                                                                                                                                                                                                                                                                                                                                                                                                                                                                                                                                 | (34)                                                                                                                           | 18                                                                                                                                                 |
| 36 870 APA ASIAN PACIFIC AMER AFFAIRS 76 120                                                                                                                                                                                                                                                                                                                                                                                                                                                                                                                                                                                                                                                                                                                                                                                                                                                                                                                                                                                                                                                                                                                                                                                                                                                                                                                                                                                                                                                                                                                    | (44)                                                                                                                           | 32                                                                                                                                                 |
| 37 900 OST TREASURER OTHER 2,054,294 1,911,286                                                                                                                                                                                                                                                                                                                                                                                                                                                                                                                                                                                                                                                                                                                                                                                                                                                                                                                                                                                                                                                                                                                                                                                                                                                                                                                                                                                                                                                                                                                  | 143,008                                                                                                                        | 2,197,302                                                                                                                                          |
| 38 910 RDC 44 -                                                                                                                                                                                                                                                                                                                                                                                                                                                                                                                                                                                                                                                                                                                                                                                                                                                                                                                                                                                                                                                                                                                                                                                                                                                                                                                                                                                                                                                                                                                                                 | -                                                                                                                              | 44                                                                                                                                                 |
| 39 950 SAO STATE AUDITOR 4,910 6,750                                                                                                                                                                                                                                                                                                                                                                                                                                                                                                                                                                                                                                                                                                                                                                                                                                                                                                                                                                                                                                                                                                                                                                                                                                                                                                                                                                                                                                                                                                                            | (1,840)                                                                                                                        | 3,070                                                                                                                                              |
| 40 990 COS CMTE ON SALARIES ELECTED OFFICIALS 63 71                                                                                                                                                                                                                                                                                                                                                                                                                                                                                                                                                                                                                                                                                                                                                                                                                                                                                                                                                                                                                                                                                                                                                                                                                                                                                                                                                                                                                                                                                                             | (8)                                                                                                                            | 55                                                                                                                                                 |
| 41 1000 ATG ATTORNEY GENERAL 18,846 20,272                                                                                                                                                                                                                                                                                                                                                                                                                                                                                                                                                                                                                                                                                                                                                                                                                                                                                                                                                                                                                                                                                                                                                                                                                                                                                                                                                                                                                                                                                                                      | (1,427)                                                                                                                        | 17,419                                                                                                                                             |
| 42 1010 CFC 178 167                                                                                                                                                                                                                                                                                                                                                                                                                                                                                                                                                                                                                                                                                                                                                                                                                                                                                                                                                                                                                                                                                                                                                                                                                                                                                                                                                                                                                                                                                                                                             | 11                                                                                                                             | 189                                                                                                                                                |
| 43 1020 DFI FINANCIAL INSTITUTIONS 2,606 3,919                                                                                                                                                                                                                                                                                                                                                                                                                                                                                                                                                                                                                                                                                                                                                                                                                                                                                                                                                                                                                                                                                                                                                                                                                                                                                                                                                                                                                                                                                                                  | (1,313)                                                                                                                        | 1,293                                                                                                                                              |
| 44 1030 COM COMMERCE 11,237 9,232                                                                                                                                                                                                                                                                                                                                                                                                                                                                                                                                                                                                                                                                                                                                                                                                                                                                                                                                                                                                                                                                                                                                                                                                                                                                                                                                                                                                                                                                                                                               | 2,005                                                                                                                          | 13,241                                                                                                                                             |
| 45 1040 ERFC ECON & REV FORECAST CNCL 89 104                                                                                                                                                                                                                                                                                                                                                                                                                                                                                                                                                                                                                                                                                                                                                                                                                                                                                                                                                                                                                                                                                                                                                                                                                                                                                                                                                                                                                                                                                                                    | (15)                                                                                                                           | 74                                                                                                                                                 |
| 63 1060 EDA ECON DEVELOP AUTHORITY 31 26                                                                                                                                                                                                                                                                                                                                                                                                                                                                                                                                                                                                                                                                                                                                                                                                                                                                                                                                                                                                                                                                                                                                                                                                                                                                                                                                                                                                                                                                                                                        | 4                                                                                                                              | 35                                                                                                                                                 |
| 64 1070 HCA HEALTH CARE AUTHORITY 131,528 155,949                                                                                                                                                                                                                                                                                                                                                                                                                                                                                                                                                                                                                                                                                                                                                                                                                                                                                                                                                                                                                                                                                                                                                                                                                                                                                                                                                                                                                                                                                                               | (24,420)                                                                                                                       | 107,108                                                                                                                                            |
| 65 1100 OAH ADMINISTRATIVE HEARINGS 2,744 2,572                                                                                                                                                                                                                                                                                                                                                                                                                                                                                                                                                                                                                                                                                                                                                                                                                                                                                                                                                                                                                                                                                                                                                                                                                                                                                                                                                                                                                                                                                                                 | 172                                                                                                                            | 2,916                                                                                                                                              |
| 68 1160 LOT STATE LOTTERY CMSN 1,594 1,981                                                                                                                                                                                                                                                                                                                                                                                                                                                                                                                                                                                                                                                                                                                                                                                                                                                                                                                                                                                                                                                                                                                                                                                                                                                                                                                                                                                                                                                                                                                      | (387)                                                                                                                          | 1,207                                                                                                                                              |
| 69 1170 GMB GAMBLING CMSN 2,016 2,354                                                                                                                                                                                                                                                                                                                                                                                                                                                                                                                                                                                                                                                                                                                                                                                                                                                                                                                                                                                                                                                                                                                                                                                                                                                                                                                                                                                                                                                                                                                           | (338)                                                                                                                          | 1,678                                                                                                                                              |
| 70 1180 CHA CMSN HISPANIC AFFAIRS 114 161                                                                                                                                                                                                                                                                                                                                                                                                                                                                                                                                                                                                                                                                                                                                                                                                                                                                                                                                                                                                                                                                                                                                                                                                                                                                                                                                                                                                                                                                                                                       | (47)                                                                                                                           | 66                                                                                                                                                 |
| 71 1190 CAA CMSN AFRICAN-AMERICAN AFFAIRS 61 77                                                                                                                                                                                                                                                                                                                                                                                                                                                                                                                                                                                                                                                                                                                                                                                                                                                                                                                                                                                                                                                                                                                                                                                                                                                                                                                                                                                                                                                                                                                 | (16)                                                                                                                           | 45                                                                                                                                                 |
| 72 1200 HUM HUMAN RIGHTS CMSN 463 508                                                                                                                                                                                                                                                                                                                                                                                                                                                                                                                                                                                                                                                                                                                                                                                                                                                                                                                                                                                                                                                                                                                                                                                                                                                                                                                                                                                                                                                                                                                           | (44)                                                                                                                           | 419                                                                                                                                                |
| 73 1240 DRS RETIREMENT SYSTEMS 1,100,155 1,046,970                                                                                                                                                                                                                                                                                                                                                                                                                                                                                                                                                                                                                                                                                                                                                                                                                                                                                                                                                                                                                                                                                                                                                                                                                                                                                                                                                                                                                                                                                                              | 53,186                                                                                                                         | 1,153,341                                                                                                                                          |
| 74 1260 SIB INVESTMENT BOARD 1,351 1,807                                                                                                                                                                                                                                                                                                                                                                                                                                                                                                                                                                                                                                                                                                                                                                                                                                                                                                                                                                                                                                                                                                                                                                                                                                                                                                                                                                                                                                                                                                                        | (456)                                                                                                                          | 896                                                                                                                                                |
| 77 1400 DOR DEPT OF REVENUE 99,424 90,328                                                                                                                                                                                                                                                                                                                                                                                                                                                                                                                                                                                                                                                                                                                                                                                                                                                                                                                                                                                                                                                                                                                                                                                                                                                                                                                                                                                                                                                                                                                       | 9,096                                                                                                                          | 108,519                                                                                                                                            |
| 78 1420 BTA BOARD OF TAX APPEALS 262 258                                                                                                                                                                                                                                                                                                                                                                                                                                                                                                                                                                                                                                                                                                                                                                                                                                                                                                                                                                                                                                                                                                                                                                                                                                                                                                                                                                                                                                                                                                                        | 3                                                                                                                              | 265                                                                                                                                                |
| 80 1470 OMWBE MINORITY & WOMENS BUSINESS 359 414                                                                                                                                                                                                                                                                                                                                                                                                                                                                                                                                                                                                                                                                                                                                                                                                                                                                                                                                                                                                                                                                                                                                                                                                                                                                                                                                                                                                                                                                                                                | (54)                                                                                                                           | 305                                                                                                                                                |
| 81 1480 HFC HOUSING FINANCE CMSN 844 890                                                                                                                                                                                                                                                                                                                                                                                                                                                                                                                                                                                                                                                                                                                                                                                                                                                                                                                                                                                                                                                                                                                                                                                                                                                                                                                                                                                                                                                                                                                        | (46)                                                                                                                           | 798                                                                                                                                                |
| 83 1600 INS INSURANCE COMMISSIONER 3,645 4,076                                                                                                                                                                                                                                                                                                                                                                                                                                                                                                                                                                                                                                                                                                                                                                                                                                                                                                                                                                                                                                                                                                                                                                                                                                                                                                                                                                                                                                                                                                                  | (431)                                                                                                                          | 3,214                                                                                                                                              |

#### STATE OF WASHINGTON FY 2023 SWCAP CALCULATION OF FIXED COSTS

### BASED UP FISCAL YEAR 2021, FOR USE IN FISCAL YEAR 2023

### 900 STATE TREASURER

| CAP<br>Code | Department / Budget Account               | Current Year<br>Totals | Prior Year Totals | Carry Forward | Fixed Allocation |
|-------------|-------------------------------------------|------------------------|-------------------|---------------|------------------|
| 84          | 1630 CTS CONSOLIDATED TECH SVCS           | 4,175                  | 6,506             | (2,331)       | 1,844            |
| 85          | 1650 ACB BOARD OF ACCOUNTANCY             | 241                    | 327               | (86)          | 156              |
| 86          | 1660 BD OF REG ENGINEER/SURVEYORS         | 181                    | -                 | -             | 181              |
| 87          | 1670 FIC                                  | 3                      | 22                | (19)          | (15)             |
| 105         | 1850 HRC HORSE RACING COMMISSION          | 586                    | 806               | (220)         | 366              |
| 106         | 1900 IND BD OF INDUST INSURANCE APLS      | 2,299                  | 3,151             | (852)         | 1,447            |
| 107         | 1950 LCB LIQUOR CONTROL BOARD             | 6,452                  | 10,726            | (4,274)       | 2,178            |
| 108         | 2050 BPC BOARD OF PILOTAGE COMM           | 183                    | 191               | (9)           | 174              |
| 109         | 2150 UTC UTILITIES & TRANSPORT COMM       | 2,056                  | 2,717             | (662)         | 1,394            |
| 110         | 2200 BVFFRO VD OF VOLUNTEER FIREFIGHTERS  | 32,263                 | 33,109            | (846)         | 31,416           |
| 111         | 2250 WSP STATE PATROL                     | 33,336                 | 38,190            | (4,854)       | 28,482           |
| 112         | 2270 CJT CRIMINAL JUSTICE TRAIN CMSN      | 2,050                  | 2,905             | (856)         | 1,194            |
| 113         | 2280 STS TRAFFIC SAFETY CMSN              | 902                    | 1,669             | (766)         | 136              |
| 114         | 2350 L&I LABOR & INDUSTRIES               | 605,465                | 719,257           | (113,792)     | 491,673          |
| 115         | 2400 DOL LICENSING                        | 36,599                 | 46,027            | (9,428)       | 27,171           |
| 116         | 2450 MIL MILITARY                         | 9,025                  | 7,864             | 1,160         | 10,185           |
| 118         | 2750 PERC PUBLIC EMP RELTNS CMSN          | 446                    | 672               | (226)         | 221              |
| 120         | 3000 DSHS SOCIAL & HEALTH SVCS            | 362,260                | 767,187           | (404,927)     | (42,667)         |
| 122         | 3030 DOH HEALTH                           | 32,340                 | 35,798            | (3,457)       | 28,883           |
| 123         |                                           | 3                      | 6                 | (3)           | 0                |
| 124         | 3050 DVA VETERANS AFFAIRS                 | 14,254                 | 14,552            | (299)         | 13.955           |
| 125         | 3070 DEPT OF CHILDREN, YOUTH, & FAMILLIES | 260,852                | -                 | -             | 260,852          |
| 126         | · · · · · · · · · · · · · · · · · · ·     | 114,089                | 125,034           | (10,944)      | 103,145          |
| 127         |                                           | 2,205                  | 3,848             | (1,644)       | 561              |
| 129         |                                           | 11,490                 | 23,833            | (12,343)      | (854)            |
| 130         |                                           | 157                    | 226               | (69)          | 88               |
| 131         |                                           | 5                      | 6                 | (1)           | 4                |
| 132         |                                           | 9,688                  | 13,076            | (3,388)       | 6,301            |
| 133         |                                           | 1,828                  | 2,151             | (323)         | 1,505            |
| 135         |                                           | 2.227                  | 2,537             | (310)         | 1,917            |
| 136         |                                           | 510                    | 699               | (189)         | 320              |
| 137         |                                           | 339                    | 441               | (102)         | 237              |
| 138         |                                           | -                      | 64                | (64)          | (64)             |
| 139         |                                           | -                      | 12,382            | (12,382)      | (12,382)         |
| 140         |                                           | -                      | 15                | (15)          | (15)             |
| 148         |                                           | 1,368                  | 702               | 666           | 2,034            |
| 149         |                                           | 824                    | 841               | (17)          | 807              |
| 150         |                                           | 795                    | 1,076             | (280)         | 515              |
| 151         |                                           | 100.188                | 119,553           | (19,365)      | 80.823           |
| 152         |                                           | 381                    | 390               | (9)           | 373              |
| 153         |                                           | 586                    | 771               | (185)         | 401              |
| 155         |                                           | 203                    | 258               | (55)          | 149              |
| 156         | ***************************************   | 72                     | 93                | (21)          | 52               |
| 157         |                                           | 246                    | 305               | (59)          | 187              |
| 158         |                                           | 25.637                 | 29.938            | (4,301)       | 21.337           |
| 159         |                                           | 504                    | 459               | 45            | 548              |
| 160         |                                           | 13,121                 | 15,404            | (2,283)       | 10,838           |
| 161         |                                           | 1,905                  | 1,910             | (5)           | 1,899            |
| 162         |                                           | 300                    | 333               | (34)          | 266              |
|             | 4710 SCC STATE CONSERV COMM               | 999                    | 1,084             | (85)          | 915              |
| 165         |                                           | 29.444                 | 35,354            | (5,909)       | 23,535           |
| 166         |                                           | 781                    | 858               | (77)          | 704              |
| 167         |                                           | 28,346                 | 33,945            | (5,599)       | 22,746           |
| .57         |                                           | 20,010                 | 55,510            | (0,000)       | ,                |

### CALCULATION OF FIXED COSTS BASED UP FISCAL YEAR 2021, FOR USE IN FISCAL YEAR 2023

### 900 STATE TREASURER

| CAP<br>Code | Department / Budget Account             | Current Year<br>Totals | Prior Year Totals | Carry Forward | Fixed Allocation |
|-------------|-----------------------------------------|------------------------|-------------------|---------------|------------------|
| 168         | 4950 AGR DEPT OF AGRICULTURE            | 13,686                 | 17,239            | (3,553)       | 10,133           |
| 169         | 5400 ESD EMPLOYMENT SECURITY DEPT       | 511,157                | 56,009            | 455,148       | 966,305          |
| 170         | 5990 WHCFA WA HEALTH CARE FAC AUTH      | 63                     | 69                | (6)           | 58               |
| 172         | 7070 SUNDRY CLAIMS                      | 5                      | 19                | (14)          | (9)              |
| 173         | 7270 STADIUM & EXHIBITION CENTER (SECD) | 1                      | -                 | -             | 1                |
|             | Subtotal Recieving Agencies             | 5,744,197              | 5,487,125         | (4,006)       | 5,740,191        |
|             | Total                                   | 5,781,253              | 5,487,125         | (4,006)       | 5,777,247        |

### CALCULATION OF FIXED COSTS BASED UP FISCAL YEAR 2021, FOR USE IN FISCAL YEAR 2023

### **850 SEC ADMINISTRATION**

| CAP<br>Code | Department / Budget Account       | Current Year<br>Totals | Prior Year Totals | Carry Forward | Fixed Allocation |
|-------------|-----------------------------------|------------------------|-------------------|---------------|------------------|
|             | Subtotal Central Service Agencies | -                      | -                 | -             | -                |
| 32          | 850 SEC OF STATE - ARCHIVES       | 486,386                | 331,335           | 155,051       | 641,437          |
| 33          | 850 SEC OF STATE - IMAGING        | 87,307                 | 61,123            | 26,184        | 113,491          |
| 34          | 850 SEC OF STATE - OTHER          | 4,522,754              | 3,169,447         | 1,353,307     | 5,876,062        |
|             | Subtotal Recieving Agencies       | 5,096,447              | 3,561,905         | 1,534,542     | 6,630,990        |
|             | Total                             | 5,096,447              | 3,561,905         | 1,534,542     | 6,630,990        |

### CALCULATION OF FIXED COSTS BASED UP FISCAL YEAR 2021, FOR USE IN FISCAL YEAR 2023

### 1790 DES DEPT OF ENTERPRISE SVC

| CAP<br>Code | Department / Budget Account            | Current Year<br>Totals | Prior Year Totals | Carry Forward | Fixed Allocation |
|-------------|----------------------------------------|------------------------|-------------------|---------------|------------------|
|             | Subtotal Central Service Agencies      | -                      | -                 | -             | -                |
| 88          | 1790 DES EXECUTIVE MGMT 422            | 17,180                 | 12,368            | 4,812         | 21,992           |
| 89          | 1790 DES FACILITIES MGMT 422           | 82,545                 | 60,930            | 21,615        | 104,160          |
| 90          | 1790 DES PRINTING SVCS 422             | 13,505                 | 9,402             | 4,104         | 17,609           |
| 91          | 1790 DES MOTOR POOL 422                | 13,224                 | 8,799             | 4,425         | 17,649           |
| 92          | 1790 DES CONSOLIDATED MAIL 422         | 26,269                 | 16,969            | 9,299         | 35,568           |
| 93          | 1790 DES REAL ESTATE SVCS 422          | 15,521                 | 10,025            | 5,496         | 21,017           |
| 95          | 1790 DES PERSONNEL SVCS 422            | 20,145                 | 17,952            | 2,193         | 22,339           |
| 96          | 1790 DES RISK MGMT 546                 | 12,127                 | 8,111             | 4,016         | 16,144           |
| 99          | 1790 DES OTHER SERVICES 422            | 87,271                 | 78,197            | 9,074         | 96,345           |
| 101         | 1790 DES SMALL AGENCY SVCS 422         | 14,159                 | 17,584            | (3,425)       | 10,734           |
| 102         | 1790 DES TECHNOLOGY LEASING 422        | 2,303                  | 1,017             | 1,286         | 3,590            |
| 103         | 1790 DES ENTERPRISE TECH SOLUTIONS 422 | 30,884                 | · -               | -             | 30,884           |
| 104         | 1790 DES ALL OTHERS                    | 57,281                 | 14,826            | 42,455        | 99,736           |
|             | Subtotal Recieving Agencies            | 392,416                | 256,182           | 105,350       | 497,765          |
|             | Total                                  | 392,416                | 256,182           | 105,350       | 497,765          |



### **SECTION V: SWCAP RECONCILIATION**

Exhibit V, Reconciliation of Allocated Costs, is provided in this Section. Exhibit V provides a reconciliation of FY 2021 costs allocated in the SWCAP to the State's expenditure and revenue reports.

### Exhibit V is formatted as follows:

- **Description**. A brief description of the cost adjustments made to the costs reported in each central service's revenue and expenditure reports.
- Central Services. A column is provided for each central service reconciling its costs with the costs allocated in the detailed cost plan in Section VI.
- ❖ Total. The total amount of costs allocated in the detailed cost allocation plan. The grand total on this exhibit reconciles to the grand total on the Summary Schedule of the detailed cost plan in Section VI.

Exhibit V is provided on the following page.

### STATE OF WASHINGTON FY 2023 STATEWIDE COST ALLOCATION PLAN

### RECONCILIATION OF COSTS ALLOCATED

|                                                           |              |             | OFM          |              |             |          |              |
|-----------------------------------------------------------|--------------|-------------|--------------|--------------|-------------|----------|--------------|
|                                                           | Building     | OFM         | Mgtm. &      | State        | sos         | DES      |              |
| Description                                               | Deprec.      | Admin.      | Productivity | Treasurer    | Admin.      | Admin.   | Total        |
|                                                           |              |             |              |              |             |          |              |
| Per Expenditure Report                                    |              |             |              |              |             |          |              |
| Office of Financial Management                            |              |             |              |              |             |          |              |
| Administration (105-010-001)                              |              | 1,465,937   |              |              |             |          | 1,465,937    |
| Budget (105-020-001)                                      |              |             |              |              |             |          | 0            |
| Support Svcs (105-040-001)<br>SW Accounting (105-050-001) |              |             |              |              |             |          | 0            |
| State Policy (105-060-001)                                |              |             |              |              |             |          | 0            |
| Forecasting (105-000-001)                                 |              |             |              |              |             |          | 0            |
| Mgmt. & Productivity (105-080-001)                        |              |             | 8,976,947    |              |             |          | 8,976,947    |
| Subtotal                                                  | 0            | 1,465,937   | 8,976,947    | 0            | 0           | 0        | 10,442,884   |
| Subtotal                                                  |              | 1,403,337   | 0,570,547    |              |             |          | 10,442,004   |
| Office of the Secretary of State                          |              |             |              |              |             |          |              |
| Administration (085-040)                                  |              |             |              |              | 4,889,384   |          | 4,889,384    |
|                                                           |              |             |              |              |             |          |              |
| Office of the State Treasurer                             |              |             |              | 51,887,304   |             |          | 51,887,304   |
| Cost Adjustments                                          |              |             |              |              |             |          |              |
| Depreciation from Asset Records                           |              |             |              |              |             |          |              |
| Buildings & Improvements                                  | 16,068,039   |             |              |              |             |          | 16,068,039   |
| Equipment                                                 |              | 3,373       |              | 25,116       | 83,378      |          | 111,867      |
|                                                           |              |             |              |              |             |          |              |
| Equipment Amortization                                    |              |             |              |              |             |          | 0            |
| Disallowed Costs                                          |              |             |              |              |             |          |              |
| Equipment > \$5,000                                       |              |             | 0            | 0            | 0           |          | 0            |
| Transfer Out                                              |              |             |              |              | 0           |          | 0            |
| Grants                                                    |              |             |              |              |             |          | 0            |
| Debt Service                                              |              |             |              |              | (3,554)     |          | (3,554)      |
| Unallocated Costs                                         |              |             |              |              |             |          | 0            |
| 50% of Treasurer                                          |              |             |              | (121,266)    |             |          | (121,266)    |
| PDPC                                                      |              |             |              | (123,620)    |             |          | (123,620)    |
| Investments/Debt Mgt/Purchase                             |              |             |              | (2,727,493)  |             |          | (2,727,493)  |
| Grants/Benefits & Client Svcs                             |              |             | (255)        | (43,576,888) |             |          | (43,577,143) |
| 10% of SOS for Secretary Costs                            |              |             |              |              | (496,921)   |          | (496,921)    |
| Special Projects                                          |              |             |              |              |             |          | 0            |
| 1/3 of State Policy                                       |              |             |              |              |             |          | 0            |
| 25% Of Forecasting                                        |              |             |              |              |             |          | 0            |
| 6.25% of Budget                                           |              |             |              |              |             |          | 0            |
| Intra-Agency Reimbursements                               |              |             | (4,353,552)  |              |             |          | (4,353,552)  |
| Total Allocated Costs                                     | \$16,068,039 | \$1,469,310 | \$4,623,140  | \$5,363,153  | \$4,472,287 | \$0      | 31,995,929   |
| Software Reconciliation/Rounding                          |              |             |              |              |             | <u>-</u> | 1            |
| Total Per SWCAP Summary Schedule                          |              |             |              |              |             | =        | \$31,995,930 |



### SECTION VI: DETAILED COST ALLOCATION PLAN

The Statewide Cost Allocation Plan (SWCAP) has been prepared in accordance with principles and procedures as presented in 2 CFR Part 200, UNIFORM ADMINISTRATIVE REQUIREMENTS, COST PRINCIPLES, AND AUDIT REQUIREMENTS FOR FEDERAL AWARDS. A consistent approach has been followed in the treatment of costs as direct or indirect costs. In no case have costs charged as direct costs to programs been included as indirect costs. Data utilized in the SWCAP is actual data incurred by the State during the fiscal year ended June 30, 2020 (FY 2020). Statistics used to allocate costs are from full years' FY 2020 data.

The methodology utilized in developing the SWCAP allows for the allocation of the costs of each organization unit or unit activity utilizing an appropriate allocation base, and utilizes a double step-down process for the comprehensive allocation of costs. The detailed cost allocation plan includes summary and detail schedules that reconcile all costs allocated in the Plan to Exhibit V. Schedules are also included providing auditable detail on all costs and calculations performed in the Plan.

#### Allocation Process and Plan Format

The process utilized to allocate costs and develop the Plan was comprised of three steps. First, central service costs to be allocated were identified for each organization unit from Exhibit V and entered into the cost allocation software. A separate section in the software was created for each organization unit. Within each organization unit section at least one cost allocation pool was established into which costs were entered. Where multiple activities were performed by a unit requiring different allocation bases, more than one cost pool was established within the section. Second, the allocation base data to be utilized to allocate costs assigned to each cost allocation pool of a section was entered into the software. Third, the software performed the mathematical operations of allocating costs from each cost allocation pool to benefiting state agencies. The following overall summary schedules and section schedules were created by the software summarizing the costs allocated and reconciling all costs allocated in the Plan to Exhibit V:

- **Table of Contents.** In addition to assisting in the navigation and location of information in the Plan, the Table of Contents identifies each activity that was allocated and the allocation base that was used to allocate the costs of each activity.
- Summary Schedule. The Summary Schedule provides a summary of the costs allocated from each section in the Plan to each benefiting state agency. The sections from which costs were allocated are listed on the left side of the page, and the benefiting state agencies are listed across the top of the page with a total at the bottom of the page. The grand total at the bottom of the last column of the schedule labeled "Total" reconciles to Exhibit V in Section V. Due to rounding in the cost allocation software, total costs on the Summary Schedule differ slightly from the costs to be allocated on Exhibit V. An adjustment for this difference is included on Exhibit V on a line labeled "Software Reconciliation".

- **Section Schedules.** Each section of the Plan includes the following schedules:
  - **Department Costs**. Provides the unit's total costs. If more than one cost allocation pool was established for the unit, the schedule provides the costs included in each cost allocation pool. Total schedule costs reconcile to Exhibit V.
  - Incoming Costs. Provides the costs allocated to the unit by other allocated or central service units. For example, costs of the OFM
    Administration and other central service costs benefit the OFM State-wide Accounting and Fiscal Services Division. Therefore a
    portion of their costs were allocated to the OFM State-wide Accounting and Fiscal Services Division and included with the Division's
    costs.
  - Allocations. A schedule is provided for each cost allocation pool of a section that documents the calculation of the percentage of the
    allocation base attributable to each benefiting state agency; the application of the percentage to the total costs assigned to the pool;
    and the amount allocated to each benefiting state agency.
  - **Allocation Summary**. Provides the total costs allocated from all cost pools of the section to each benefiting state agency. The total costs from each section's allocation summary are the costs carried forward to the Plan Summary Schedule.

The Table of Contents, Summary Schedule, and detailed allocation schedules are provided on the following pages.

### Table of Contents

| Summary Schedule                                                                                                                                                                                                                                                                                                                                                                                                                                                                                                                                                                                                                                                                                                                                                                                                                                                                                                                                                                                                                                                                                                                                                                                                                                                                                             | Schedule Description          | Allocation Basis Units                | Page # |
|--------------------------------------------------------------------------------------------------------------------------------------------------------------------------------------------------------------------------------------------------------------------------------------------------------------------------------------------------------------------------------------------------------------------------------------------------------------------------------------------------------------------------------------------------------------------------------------------------------------------------------------------------------------------------------------------------------------------------------------------------------------------------------------------------------------------------------------------------------------------------------------------------------------------------------------------------------------------------------------------------------------------------------------------------------------------------------------------------------------------------------------------------------------------------------------------------------------------------------------------------------------------------------------------------------------|-------------------------------|---------------------------------------|--------|
| Department Costs   20                                                                                                                                                                                                                                                                                                                                                                                                                                                                                                                                                                                                                                                                                                                                                                                                                                                                                                                                                                                                                                                                                                                                                                                                                                                                                        | Table of Contents             |                                       | 1      |
| 1 Department Costs   21   1 Incoming Costs   23   1 OBZ   Square feet occupied   24   1 Legislative   Square feet occupied   25   1 Prickard   Square feet occupied   26   27   1 Can Admin   Square feet occupied   27   1 Gan Admin   Square feet occupied   27   1 Gan Admin   Square feet occupied   29   1 Hwy & Lic   Square feet occupied   30   1 Natural Resc   Square feet occupied   31   1 Transport   Square feet occupied   31   1 Transport   Square feet occupied   33   1 Capitol Court   Square feet occupied   33   1 Capitol Court   Square feet occupied   33   1 Capitol Court   Square feet occupied   35   1 Single Use Bildgs   Depreciation of buildings socupied   36   1 Single Use Bildgs   Depreciation of buildings socupied   36   1 Allocation Summary   Square feet occupied on Capitol Campus   37   1 Helen Sommens   Square feet occupied on Capitol Campus   37   2 Department Costs   44   2 Incoming Costs   45   2 Department Costs   45   2 Department Costs   45   45   45   45   45   45   45   4                                                                                        | Summary Schedule              |                                       | 3      |
| 1 Incoming Costs   24                                                                                                                                                                                                                                                                                                                                                                                                                                                                                                                                                                                                                                                                                                                                                                                                                                                                                                                                                                                                                                                                                                                                                                                                                                                                                        | BUILDING DEPRECIATION         |                                       | 20     |
| 1 OB2                                                                                                                                                                                                                                                                                                                                                                                                                                                                                                                                                                                                                                                                                                                                                                                                                                                                                                                                                                                                                                                                                                                                                                                                                                                                                                        | 1 Department Costs            |                                       | 21     |
| 1 Legislative         Square feet occupied         25           1 Pritichard         Square feet occupied         26           1 Justice         Square feet occupied         27           1 Gen Admin         Square feet occupied         28           1 Insurance         Square feet occupied         29           1 Hwy & Lic         Square feet occupied         30           1 Natural Resc         Square feet occupied         31           1 Transport         Square feet occupied         32           1 Turnwater Mod         Square feet occupied         33           1 Capitol Court         Square feet occupied         34           1 Power House         Square feet occupied in building served         35           1 Single Use Bldgs         Depreciation of buildings occupied         36           1 Capitol Campus         Square feet occupied of Depreciation of Square feet occupied         36           1 Single Use Bldgs         Depreciation of Square feet occupied         36           1 Helen Sommens         Square feet occupied         39           1 Holen Sommens         Square feet occupied         39           2 Department Costs         4         4           2 Incoming Costs         45           3 New Many Markington                               | 1 Incoming Costs              |                                       | 23     |
| 1 Legislative         Square feet occupied         25           1 Pritchard         Square feet occupied         27           1 Gen Admin         Square feet occupied         27           1 Insurance         Square feet occupied         28           1 Insurance         Square feet occupied         30           1 Natural Resc         Square feet occupied         31           1 Transport         Square feet occupied         32           1 Turwater Mod         Square feet occupied         33           1 Capitol Court         Square feet occupied         34           1 Power House         Square feet occupied in building served         35           1 Single Use Btdgs         Depreciation of buildings served         35           1 Single Use Btdgs         Depreciation of buildings served         36           1 Capitol Campus         Square feet occupied         36           1 Helen Sommers         Square feet occupied         36           1 Helen Sommers         Square feet occupied         39           2 Department Costs         4         4           2 Incoming Costs         45           2 OFM Administration         FTEs of OFM divisions         48           3 Incoming Costs         51                                                             | 1 OB2                         | Square feet occupied                  | 24     |
| 1 Pritchard         Square feet occupied         26           1 Justice         Square feet occupied         27           1 Gen Admin         Square feet occupied         28           1 Insurance         Square feet occupied         29           1 Hwy & Lic         Square feet occupied         30           1 Natural Resc         Square feet occupied         31           1 Transport         Square feet occupied         32           1 Tumwater Mod         Square feet occupied         33           1 Capitol Court         Square feet occupied         34           1 Power House         Square feet occupied         35           1 Single Use Bldgs         Depreciation of buildings occupied         36           1 Capitol Campus         Square feet occupied on Capitol Campus         37           1 Helen Sommers         Square feet occupied on Capitol Campus         38           1 Allocation Summary         39           1050 OFM ADMINISTRATION         43           2 Department Costs         45           2 Incoming Costs         45           2 OFM Admin         FTEs of OFM divisions         48           3 Department Costs         49           3 Incoming Costs         51           3 OFM Ast                                                                | 1 Legislative                 |                                       | 25     |
| 1 Justice         Square feet occupied         27           1 Gen Admin         Square feet occupied         28           1 Insurance         Square feet occupied         29           1 Hwy & Lic         Square feet occupied         30           1 Natural Resc         Square feet occupied         31           1 Transport         Square feet occupied         32           1 Turmwater Mod         Square feet occupied         33           1 Capitol Court         Square feet occupied in building served         34           1 Power House         Square feet occupied in building served         35           1 Single Use Bitigs         Depreciation of buildings occupied         36           1 Capitol Campus         Square feet occupied on Capitol Campus         36           1 Leghan Sommers         Square feet occupied on Capitol Campus         37           1 Helen Sommers         Square feet occupied         36           2 Leghan Summary         39           1050 OFM ADMINISTRATION         43           2 Department Costs         45           2 OFM Admin         FTEs of OFM divisions         45           3 Incoming Costs         49           3 Incoming Costs         51           3 OFM Asst         FTEs of OFM div                                      |                               |                                       |        |
| 1 Gen Admin         Square feet occupied         28           1 Insurance         Square feet occupied         30           1 Natural Resc         Square feet occupied         31           1 Transport         Square feet occupied         32           1 Tumwater Mod         Square feet occupied         33           1 Capitol Court         Square feet occupied         34           1 Power House         Square feet occupied         35           1 Single Use Bldgs         Depreciation of buildings occupied         36           1 Capitol Campus         Square feet occupied on Capitol Campus         37           1 Helen Sommers         Square feet occupied on Capitol Campus         37           1 Allocation Summary         39           1050 OFM ADMINISTRATION         43           2 Department Costs         44           2 Incoming Costs         45           2 OFM Admin         FTEs of OFM divisions         46           2 Allocation Summary         47           OFM MANAGEMENT & PRODUCTIVITY         48           3 Incoming Costs         50           3 Results Washington         Total State FTEs           3 Allocation Summary         50           90 STATE TREASURER         59                                                                             |                               |                                       |        |
| 1 Insurance         Square feet occupied         39           1 Hwy & Lic         Square feet occupied         30           1 Natural Resc         Square feet occupied         31           1 Transport         Square feet occupied         32           1 Tumwater Mod         Square feet occupied         33           1 Capitol Court         Square feet occupied         34           1 Power House         Square feet occupied building served         35           1 Single Use Bidgs         Depreciation of buildings occupied         36           1 Capitol Campus         Square feet occupied on Capitol Campus         37           1 Helen Sommers         Square feet occupied         38           1 Helen Sommers         Square feet occupied         38           1 Helen Sommers         Square feet occupied         36           2 Department Costs         43         38           2 Department Costs         45         45           2 OFM Admin         FTEs of OFM divisions         46           2 Allocation Summary         49         3 Incoming Costs         50           3 Results Washington         Total State FTEs         51           3 OFM Asst         FTEs of OFM divisions         55           590 A Journal Costs <td>1 Gen Admin</td> <td></td> <td></td> | 1 Gen Admin                   |                                       |        |
| 1 Hwy & Lic         Square feet occupied         30           1 Natural Resc         Square feet occupied         31           1 Transport         Square feet occupied         32           1 Turnwater Mod         Square feet occupied         33           1 Capitol Court         Square feet occupied         34           1 Power House         Square feet occupied in building served         35           1 Single Use Bldgs         Depreciation of buildings occupied         36           1 Capitol Campus         Square feet occupied on Capitol Campus         37           1 Helen Sommers         Square feet occupied on Capitol Campus         37           1 Helen Sommers         Square feet occupied on Capitol Campus         38           2 Department Costs         Square feet occupied         38           2 Department Costs         43           2 Department Costs         44           2 Incoming Costs         45           2 OFM Admin         FTEs of OFM divisions         48           3 Department Costs         49           3 Incoming Costs         50           3 Results Washington         Total State FTEs         50           3 Allocation Summary         50           900 STATE TREASURER         59                                                      |                               |                                       |        |
| 1 Natural Resc         Square feet occupied         31           1 Transport         Square feet occupied         32           1 Tumwater Mod         Square feet occupied         33           1 Capitol Court         Square feet occupied         34           1 Power House         Square feet occupied in building served         35           1 Single Use Bldgs         Depreciation of buildings occupied         36           1 Capitol Campus         Square feet occupied on Capitol Campus         37           1 Helen Sommers         Square feet occupied         38           1 Allocation Summary         39           1050 OFM ADMINISTRATION         43           2 Department Costs         45           2 Department Costs         45           2 OFM Admin         FTEs of OFM divisions         46           2 Allocation Summary         46           OFM MANAGEMENT & PRODUCTIVITY         48           3 Department Costs         50           3 Results Washington         Total State FTEs         50           3 Results Washington         Total State FTEs         50           3 Allocation Summary         55           900 STATE TREASURER         58           4 Department Costs         58                                                                             | 1 Hwy & Lic                   |                                       |        |
| 1 Transport         Square feet occupied         32           1 Tumwater Mod         Square feet occupied         33           1 Capitol Court         Square feet occupied         34           1 Power House         Square feet occupied in building served         35           1 Single Use Bldgs         Depreciation of buildings occupied         36           1 Capitol Campus         Square feet occupied on Capitol Campus         37           1 Helen Sommers         Square feet occupied         38           1 Allocation Summary         38           1 Suppartment Costs         43           2 Department Costs         44           2 Incoming Costs         45           2 OFM Admin         FTEs of OFM divisions         45           2 OFM ADMINISTRATION         45           2 Incoming Costs         45           3 Commany         45           4 Department Costs         48           3 Department Costs         48           3 Results Washington         Total State FTEs         51           3 OFM Asst         FTEs of OFM divisions         54           3 Allocation Summary         55           900 STATE TREASURER         58           4 Department Costs         58 <tr< td=""><td></td><td></td><td></td></tr<>                                                  |                               |                                       |        |
| 1 Tumwater Mod         Square feet occupied         33           1 Capitol Court         Square feet occupied in building served         35           1 Power House         Square feet occupied in buildings served         36           1 Single Use Bldgs         Depreciation of buildings occupied         36           1 Capitol Campus         Square feet occupied on Capitol Campus         37           1 Helen Sommers         Square feet occupied         38           1 Allocation Summary         39           1050 OFM ADMINISTRATION         43           2 Department Costs         44           2 Incoming Costs         45           2 OFM Admin         FTEs of OFM divisions           2 Allocation Summary         46           3 Department Costs         49           3 Department Costs         49           3 Results Washington         Total State FTEs           3 Results Washington         Total State FTEs           3 Results Washington         Total State FTEs           3 Allocation Summary         55           900 STATE TREASURER         59           4 Department Costs         59           4 Incoming Costs         60           4 Incoming Costs         61           4 Cash Mgmt                                                                            | 1 Transport                   |                                       |        |
| 1 Capitol Court         Square feet occupied         34           1 Power House         Square feet occupied in building served         35           1 Single Use BitIgs         Depreciation of buildings occupied         36           1 Capitol Campus         Square feet occupied on Capitol Campus         37           1 Helen Sommers         Square feet occupied         38           1 Allocation Summary         38           2 Department Costs         44           2 Incoming Costs         45           2 OFM Admin         FTEs of OFM divisions         46           2 Allocation Summary         47           OFM MANAGEMENT & PRODUCTIVITY         48           3 Department Costs         50           3 Results Washington         Total State FTEs         51           3 Results Washington         Total State FTEs         51           3 Allocation Summary         55           900 STATE TREASURER         FTEs of OFM divisions         58           4 Department Costs         59           4 Loconing Costs         59           4 Loconing Costs         59           4 Department Costs         59           4 Department Costs         59           4 Department Costs         60 <td></td> <td></td> <td></td>                                                           |                               |                                       |        |
| 1 Power House         Square feet occupied in building served         35           1 Single Use Bldgs         Depreciation of buildings occupied         36           1 Capitol Campus         Square feet occupied on Capitol Campus         38           1 Helen Sommers         Square feet occupied         38           1 Allocation Summary         39           1050 OFM ADMINISTRATION         43           2 Department Costs         44           2 Incoming Costs         45           2 OFM Admin         FTEs of OFM divisions         46           2 Allocation Summary         46           2 Allocation Summary         48           3 Department Costs         49           3 Incoming Costs         50           3 Results Washington         Total State FTEs         51           3 OFM Asst         FTEs of OFM divisions         55           900 STATE TREASURER         55           4 Department Costs         4 Department Costs         58           4 Locaning Costs         60           4 Cash Mgmt         Number of warrants and EFTs processed         61           4 Treasurer 50%         100% to State Treasurer Other         61                                                                                                                                        |                               |                                       |        |
| 1 Single Use Bldgs         Depreciation of buildings occupied         36           1 Capitol Campus         Square feet occupied on Capitol Campus         37           1 Helen Sommers         Square feet occupied         38           1 Allocation Summary         39           1050 OFM ADMINISTRATION         43           2 Department Costs         44           2 Incoming Costs         45           2 OFM Admin         45           2 Allocation Summary         46           3 Department Costs         46           3 Department Costs         48           3 Department Costs         48           3 Incoming Costs         50           3 Results Washington         Total State FTEs           3 OFM Ast         FTEs of OFM divisions           3 Allocation Summary         55           900 STATE TREASURER         58           4 Department Costs         58           4 Department Costs         59           4 Incoming Costs         60           4 Cash Mgmt         Number of warrants and EFTs processed         61           4 Treasurer 50%         100% to State Treasurer Other         64                                                                                                                                                                                   | •                             |                                       |        |
| 1 Capitol Campus         Square feet occupied on Capitol Campus         37           1 Helen Sommers         Square feet occupied         38           3 Possible Summary         39           1050 OFM ADMINISTRATION         43           2 Department Costs         44           2 Incoming Costs         45           2 OFM Admin         FTEs of OFM divisions         46           2 Allocation Summary         47           OFM MANAGEMENT & PRODUCTIVITY         48           3 Department Costs         49           3 Incoming Costs         50           3 Results Washington         Total State FTEs         51           3 OFM Asst         FTEs of OFM divisions         54           3 Allocation Summary         55           900 STATE TREASURER         58           4 Department Costs         58           4 Department Costs         58           4 Incoming Costs         59           4 Cash Mgmt         Number of warrants and EFTs processed         61           4 Treasurer 50%         100% to State Treasurer Other         64                                                                                                                                                                                                                                                |                               |                                       |        |
| 1 Helen Sommers       Square feet occupied       38         1 Allocation Summary       39         1050 OFM ADMINISTRATION       43         2 Department Costs       44         2 Incoming Costs       45         2 OFM Admin       FTEs of OFM divisions       45         2 Allocation Summary       47         OFM MANAGEMENT & PRODUCTIVITY       48         3 Department Costs       49         3 Incoming Costs       50         3 Results Washington       Total State FTEs       50         3 OFM Asst       FTEs of OFM divisions       54         3 Allocation Summary       55         900 STATE TREASURER       58         4 Department Costs       59         4 Department Costs       59         4 Department Costs       59         4 Incoming Costs       60         4 Cash Mgmt       Number of warrants and EFTs processed       60         4 Treasurer 50%       100% to State Treasurer Other       64                                                                                                                                                                                                                                                                                                                                                                                     |                               |                                       |        |
| 1 Allocation Summary       39         1050 OFM ADMINISTRATION       43         2 Department Costs       44         2 Incoming Costs       45         2 OFM Admin       FTEs of OFM divisions       46         2 Allocation Summary       47         OFM MANAGEMENT & PRODUCTIVITY       48         3 Department Costs       49         3 Incoming Costs       49         3 Results Washington       Total State FTEs       50         3 OFM Asst       FTEs of OFM divisions       54         3 Allocation Summary       55         900 STATE TREASURER       58         4 Department Costs       59         4 Incoming Costs       60         4 Cash Mgmt       Number of warrants and EFTs processed       61         4 Treasurer 50%       100% to State Treasurer Other       64                                                                                                                                                                                                                                                                                                                                                                                                                                                                                                                         |                               |                                       |        |
| 2 Department Costs       44         2 Incoming Costs       45         2 OFM Admin       FTEs of OFM divisions       46         2 Allocation Summary       47         OFM MANAGEMENT & PRODUCTIVITY       48         3 Department Costs       49         3 Incoming Costs       50         3 Results Washington       Total State FTEs       50         3 OFM Asst       FTEs of OFM divisions       51         3 Allocation Summary       55         900 STATE TREASURER       58         4 Department Costs       59         4 Incoming Costs       59         4 Incoming Costs       61         4 Treasurer 50%       Number of warrants and EFTs processed       61         4 Treasurer 50%       100% to State Treasurer Other       64                                                                                                                                                                                                                                                                                                                                                                                                                                                                                                                                                                  |                               | oquare reet occupied                  |        |
| 2 Department Costs       44         2 Incoming Costs       45         2 OFM Admin       FTEs of OFM divisions       46         2 Allocation Summary       47         OFM MANAGEMENT & PRODUCTIVITY       48         3 Department Costs       49         3 Incoming Costs       50         3 Results Washington       Total State FTEs       50         3 OFM Asst       FTEs of OFM divisions       51         3 Allocation Summary       55         900 STATE TREASURER       58         4 Department Costs       59         4 Incoming Costs       59         4 Incoming Costs       61         4 Treasurer 50%       Number of warrants and EFTs processed       61         4 Treasurer 50%       100% to State Treasurer Other       64                                                                                                                                                                                                                                                                                                                                                                                                                                                                                                                                                                  | 1050 OFM ADMINISTRATION       |                                       | 43     |
| 2 Incoming Costs       45         2 OFM Admin       FTEs of OFM divisions       46         2 Allocation Summary       47         OFM MANAGEMENT & PRODUCTIVITY       48         3 Department Costs       49         3 Incoming Costs       50         3 Results Washington       Total State FTEs       50         3 OFM Asst       FTEs of OFM divisions       51         3 Allocation Summary       54         900 STATE TREASURER       58         4 Department Costs       59         4 Incoming Costs       59         4 Incoming Costs       60         4 Cash Mgmt       Number of warrants and EFTs processed       61         4 Treasurer 50%       100% to State Treasurer Other       64                                                                                                                                                                                                                                                                                                                                                                                                                                                                                                                                                                                                          |                               |                                       |        |
| 2 OFM Admin 2 Allocation Summary       FTEs of OFM divisions       46         OFM MANAGEMENT & PRODUCTIVITY       48         3 Department Costs       49         3 Incoming Costs       50         3 Results Washington       Total State FTEs       50         3 OFM Asst       FTEs of OFM divisions       54         3 Allocation Summary       55         900 STATE TREASURER       58         4 Department Costs       59         4 Incoming Costs       60         4 Cash Mgmt       Number of warrants and EFTs processed       61         4 Treasurer 50%       100% to State Treasurer Other       64                                                                                                                                                                                                                                                                                                                                                                                                                                                                                                                                                                                                                                                                                               |                               |                                       |        |
| 2 Allocation Summary       47         OFM MANAGEMENT & PRODUCTIVITY       48         3 Department Costs       49         3 Incoming Costs       50         3 Results Washington       Total State FTEs       50         3 OFM Asst       FTEs of OFM divisions       54         3 Allocation Summary       55         900 STATE TREASURER       58         4 Department Costs       59         4 Incoming Costs       60         4 Cash Mgmt       Number of warrants and EFTs processed       61         4 Treasurer 50%       100% to State Treasurer Other       64                                                                                                                                                                                                                                                                                                                                                                                                                                                                                                                                                                                                                                                                                                                                       |                               | FTEs of OFM divisions                 |        |
| 3 Department Costs       49         3 Incoming Costs       50         3 Results Washington       Total State FTEs       51         3 OFM Asst       FTEs of OFM divisions       54         3 Allocation Summary       55         900 STATE TREASURER       58         4 Department Costs       59         4 Incoming Costs       59         4 Cash Mgmt       Number of warrants and EFTs processed       61         4 Treasurer 50%       100% to State Treasurer Other       64                                                                                                                                                                                                                                                                                                                                                                                                                                                                                                                                                                                                                                                                                                                                                                                                                            |                               | 1 123 Of Of M divisions               |        |
| 3 Department Costs       49         3 Incoming Costs       50         3 Results Washington       Total State FTEs       51         3 OFM Asst       FTEs of OFM divisions       54         3 Allocation Summary       55         900 STATE TREASURER       58         4 Department Costs       59         4 Incoming Costs       59         4 Cash Mgmt       Number of warrants and EFTs processed       61         4 Treasurer 50%       100% to State Treasurer Other       64                                                                                                                                                                                                                                                                                                                                                                                                                                                                                                                                                                                                                                                                                                                                                                                                                            | OEM MANAGEMENT & PRODUCTIVITY |                                       | 48     |
| 3 Incoming Costs       50         3 Results Washington       Total State FTEs       51         3 OFM Asst       FTEs of OFM divisions       54         3 Allocation Summary       55         900 STATE TREASURER       58         4 Department Costs       59         4 Incoming Costs       60         4 Cash Mgmt       Number of warrants and EFTs processed       61         4 Treasurer 50%       100% to State Treasurer Other       64                                                                                                                                                                                                                                                                                                                                                                                                                                                                                                                                                                                                                                                                                                                                                                                                                                                                |                               |                                       |        |
| 3 Results Washington       Total State FTEs       51         3 OFM Asst       FTEs of OFM divisions       54         3 Allocation Summary       55         900 STATE TREASURER       58         4 Department Costs       59         4 Incoming Costs       60         4 Cash Mgmt       Number of warrants and EFTs processed       61         4 Treasurer 50%       100% to State Treasurer Other       64                                                                                                                                                                                                                                                                                                                                                                                                                                                                                                                                                                                                                                                                                                                                                                                                                                                                                                  |                               |                                       |        |
| 3 OFM Asst 3 Allocation Summary       FTEs of OFM divisions       54         900 STATE TREASURER       58         4 Department Costs 4 Incoming Costs 4 Incoming Costs 4 Cash Mgmt A Treasurer 50%       Number of warrants and EFTs processed 61       61         4 Treasurer 50%       100% to State Treasurer Other       64                                                                                                                                                                                                                                                                                                                                                                                                                                                                                                                                                                                                                                                                                                                                                                                                                                                                                                                                                                              |                               | Total State FTEs                      |        |
| 3 Allocation Summary       55         900 STATE TREASURER       58         4 Department Costs       59         4 Incoming Costs       60         4 Cash Mgmt       Number of warrants and EFTs processed       61         4 Treasurer 50%       100% to State Treasurer Other       64                                                                                                                                                                                                                                                                                                                                                                                                                                                                                                                                                                                                                                                                                                                                                                                                                                                                                                                                                                                                                       |                               |                                       |        |
| 4 Department Costs 4 Incoming Costs 59 4 Cash Mgmt Number of warrants and EFTs processed 61 4 Treasurer 50% 100% to State Treasurer Other 69                                                                                                                                                                                                                                                                                                                                                                                                                                                                                                                                                                                                                                                                                                                                                                                                                                                                                                                                                                                                                                                                                                                                                                 |                               | 1 1LS OF OF IN UNISIONS               |        |
| 4 Department Costs 4 Incoming Costs 59 4 Cash Mgmt Number of warrants and EFTs processed 61 4 Treasurer 50% 100% to State Treasurer Other 69                                                                                                                                                                                                                                                                                                                                                                                                                                                                                                                                                                                                                                                                                                                                                                                                                                                                                                                                                                                                                                                                                                                                                                 | 900 STATE TREASURER           |                                       | 5.8    |
| 4 Incoming Costs 4 Cash Mgmt Number of warrants and EFTs processed 61 4 Treasurer 50% 100% to State Treasurer Other 64                                                                                                                                                                                                                                                                                                                                                                                                                                                                                                                                                                                                                                                                                                                                                                                                                                                                                                                                                                                                                                                                                                                                                                                       |                               |                                       |        |
| 4 Cash Mgmt Number of warrants and EFTs processed 61 4 Treasurer 50% 100% to State Treasurer Other 64                                                                                                                                                                                                                                                                                                                                                                                                                                                                                                                                                                                                                                                                                                                                                                                                                                                                                                                                                                                                                                                                                                                                                                                                        |                               |                                       |        |
| 4 Treasurer 50% 100% to State Treasurer Other 64                                                                                                                                                                                                                                                                                                                                                                                                                                                                                                                                                                                                                                                                                                                                                                                                                                                                                                                                                                                                                                                                                                                                                                                                                                                             |                               | Number of warrants and EETs processed |        |
|                                                                                                                                                                                                                                                                                                                                                                                                                                                                                                                                                                                                                                                                                                                                                                                                                                                                                                                                                                                                                                                                                                                                                                                                                                                                                                              |                               |                                       |        |
|                                                                                                                                                                                                                                                                                                                                                                                                                                                                                                                                                                                                                                                                                                                                                                                                                                                                                                                                                                                                                                                                                                                                                                                                                                                                                                              |                               |                                       |        |

MGT Consulting Group Page 1 of 80

|                                  | STATE OF WASHINGTON FY 2023 SWCAP | FY 2021 Actua<br>7/12/202 |  |  |
|----------------------------------|-----------------------------------|---------------------------|--|--|
| 4 Treasurer Other                | 100% to State Treasurer Other     | 66                        |  |  |
| 4 Allocation Summary             |                                   | 67                        |  |  |
| 850 SEC ADMINISTRATION           |                                   | 70                        |  |  |
| 5 Department Costs               |                                   | 71                        |  |  |
| 5 Incoming Costs                 |                                   | 72                        |  |  |
| 5 SEC Admin                      | SEC department salaries           | 73                        |  |  |
| 5 SEC Other                      | 100% to Secretary of State Other  | 74                        |  |  |
| 5 Allocation Summary             |                                   | 75                        |  |  |
| 1790 DES DEPT OF ENTERPRISE SVCS |                                   | 76                        |  |  |
| 6 Department Costs               |                                   | 77                        |  |  |
| 6 Incoming Costs                 |                                   | 78                        |  |  |
| 6 DES ADMIN                      | Salaries & Wages in DES           | 79                        |  |  |
| 6 Allocation Summary             |                                   | 80                        |  |  |

MGT Consulting Group Page 2 of 80

### Summary Schedule

| Department                       | 1110 DOP<br>ADMINISTR<br>ATION | 1500 DGA<br>ADMINISTR<br>ATION | REVENUE | 091<br>REDISTRICT<br>ING<br>COMMISSIO | 100 BRI | 110 REP<br>HOUSE OF<br>REPRESENT<br>ATIVES | 120 SEN<br>SENATE | 130 JTC<br>JOINT<br>TRANSPOR<br>T | AUDIT &  | 200 LEAP<br>LEG EVAL &<br>ACCOUNT<br>PROG CMTE |
|----------------------------------|--------------------------------|--------------------------------|---------|---------------------------------------|---------|--------------------------------------------|-------------------|-----------------------------------|----------|------------------------------------------------|
| 1 BUILDING DEPRECIATION          | \$0                            | \$0                            | \$0     | \$0                                   | \$0     | \$2,001,829                                | \$2,338,465       | \$0                               | \$19,907 | \$9,504                                        |
| 2 1050 OFM ADMINISTRATION        | 0                              | 0                              | 0       | 0                                     | (       | 0                                          | 0                 | 0                                 | 0        | 0                                              |
| 3 OFM MANAGEMENT & PRODUCTIVI    | 0                              | 0                              | 0       | 22                                    | C       | 3,183                                      | 2,364             | 29                                | 219      | 90                                             |
| 4 900 STATE TREASURER            | 0                              | 0                              | 0       | 0                                     | 106     | 4,593                                      | 3,648             | 93                                | 305      | 141                                            |
| 5 850 SEC ADMINISTRATION         | 0                              | 0                              | 0       | 0                                     | (       | 0                                          | 0                 | 0                                 | 0        | 0                                              |
| 6 1790 DES DEPT OF ENTERPRISE S\ | 0                              | 0                              | 0       | 0                                     | C       | 0                                          | 0                 | 0                                 | 0        | 0                                              |
| Total Current Allocations        | \$0                            | \$0                            | \$0     | \$22                                  | \$106   | \$2,009,604                                | \$2,344,476       | \$122                             | \$20,431 | \$9,735                                        |

MGT Consulting Group Page 3 of 80

### Summary Schedule

| Department                       | 350 OSA<br>OFFICE OF<br>STATE<br>ACTUARY | 370 OLSS<br>LEGISLATIV<br>E SUPPT<br>SVCS | 380 JLS<br>JOINT<br>LEGISLATIV<br>E SYS CMTE | 400 SLC<br>STATUTE<br>LAW CMTE | 450 SUP<br>SUPREME<br>COURT | 460 LAW<br>STATE LAW<br>LIBRARY | 480 COA<br>COURT OF<br>APPEALS | 500 CJC<br>COMM ON<br>JUDICIAL<br>CONDUCT | 550 AOC<br>ADMIN<br>OFFICE OF<br>COURTS | 560 OPD<br>PUBLIC<br>DEFENSE |
|----------------------------------|------------------------------------------|-------------------------------------------|----------------------------------------------|--------------------------------|-----------------------------|---------------------------------|--------------------------------|-------------------------------------------|-----------------------------------------|------------------------------|
| 1 BUILDING DEPRECIATION          | \$0                                      | \$203,082                                 | \$41,727                                     | \$2,294                        | \$968,801                   | \$440,099                       | \$0                            | \$12,791                                  | \$121,343                               | \$0                          |
| 2 1050 OFM ADMINISTRATION        | 0                                        | 0                                         | 0                                            | 0                              | 0                           | 0                               | 0                              | 0                                         | 0                                       | 0                            |
| 3 OFM MANAGEMENT & PRODUCTIVI    | 152                                      | 297                                       | 538                                          | 373                            | 563                         | 73                              | 1,189                          | 64                                        | 4,038                                   | 183                          |
| 4 900 STATE TREASURER            | 246                                      | 586                                       | 1,012                                        | 538                            | 839                         | 179                             | 1,819                          | 170                                       | 8,102                                   | 3,447                        |
| 5 850 SEC ADMINISTRATION         | 0                                        | 0                                         | 0                                            | 0                              | 0                           | 0                               | 0                              | 0                                         | 0                                       | 0                            |
| 6 1790 DES DEPT OF ENTERPRISE S\ | 0                                        | 0                                         | 0                                            | 0                              | 0                           | 0                               | 0                              | 0                                         | 0                                       | 0                            |
| Total Current Allocations        | \$399                                    | \$203,965                                 | \$43,277                                     | \$3,205                        | \$970,203                   | \$440,351                       | \$3,008                        | \$13,024                                  | \$133,483                               | \$3,629                      |

MGT Consulting Group Page 4 of 80

### Summary Schedule

| Department                       | 570 OCLA<br>CIVIL LEGAL<br>AID | 750 GOV<br>GOVERNOR | 760 SAG | 800 LTG<br>LIEUTENAN<br>T<br>GOVERNOR | 820 PDC<br>PUBLIC<br>DISCLOSUR<br>E COMM | 850 SEC OF<br>STATE -<br>ARCHIVES | 850 SEC OF<br>STATE -<br>IMAGING | 850 SEC OF<br>STATE -<br>OTHER | 860 INA<br>INDIAN<br>AFFAIRS | 870 APA<br>ASIAN<br>PACIFIC<br>AMER |
|----------------------------------|--------------------------------|---------------------|---------|---------------------------------------|------------------------------------------|-----------------------------------|----------------------------------|--------------------------------|------------------------------|-------------------------------------|
| 1 BUILDING DEPRECIATION          | \$0                            | \$608,459           | \$0     | \$312,886                             | \$0                                      | \$0                               | \$0                              | \$0                            | \$3,243                      | \$2,133                             |
| 2 1050 OFM ADMINISTRATION        | 0                              | 0                   | C       | 0                                     | 0                                        | 0                                 | 0                                | 0                              | 0                            | 0                                   |
| 3 OFM MANAGEMENT & PRODUCTIVI    | 39                             | 612                 | C       | 59                                    | 267                                      | 0                                 | 0                                | 0                              | 17                           | 24                                  |
| 4 900 STATE TREASURER            | 566                            | 1,036               | C       | 113                                   | 549                                      | 0                                 | 0                                | 0                              | 52                           | 76                                  |
| 5 850 SEC ADMINISTRATION         | 0                              | 0                   | C       | 0                                     | 0                                        | 486,386                           | 87,307                           | 4,522,754                      | 0                            | 0                                   |
| 6 1790 DES DEPT OF ENTERPRISE SY | . 0                            | 0                   | C       | 0                                     | 0                                        | 0                                 | 0                                | 0                              | 0                            | 0                                   |
| Total Current Allocations        | \$604                          | \$610,107           | \$0     | \$313,058                             | \$816                                    | \$486,386                         | \$87,307                         | \$4,522,754                    | \$3,311                      | \$2,233                             |

MGT Consulting Group Page 5 of 80

# Summary Schedule

| Department                       | 900 OST<br>TREASURE<br>R OTHER | 910 RDC | 950 SAO<br>STATE<br>AUDITOR | 990 COS<br>CMTE ON<br>SALARIES<br>ELECTED | 1000 ATG<br>ATTORNEY<br>GENERAL | 1010 CFC | 1020 DFI<br>FINANCIAL<br>INSTITUTIO<br>NS | 1030 COM<br>COMMERCE | 1040 ERFC<br>ECON &<br>REV<br>FORECAST | OFM<br>BUDGET |
|----------------------------------|--------------------------------|---------|-----------------------------|-------------------------------------------|---------------------------------|----------|-------------------------------------------|----------------------|----------------------------------------|---------------|
| 1 BUILDING DEPRECIATION          | \$0                            | \$0     | \$15,442                    | \$1,646                                   | \$738,622                       | \$12,749 | \$0                                       | \$0                  | \$0                                    | \$0           |
| 2 1050 OFM ADMINISTRATION        | 0                              | 0       | 0                           | 0                                         | 0                               | 0        | 0                                         | 0                    | 0                                      | 0             |
| 3 OFM MANAGEMENT & PRODUCTIVI    | 0                              | 0       | 3,558                       | 10                                        | 12,661                          | 95       | 1,739                                     | 3,204                | 44                                     | 66            |
| 4 900 STATE TREASURER            | 2,054,294                      | 44      | 4,910                       | 63                                        | 18,846                          | 178      | 2,606                                     | 11,237               | 89                                     | 0             |
| 5 850 SEC ADMINISTRATION         | 0                              | 0       | 0                           | 0                                         | 0                               | 0        | 0                                         | 0                    | 0                                      | 0             |
| 6 1790 DES DEPT OF ENTERPRISE S\ | 0                              | 0       | 0                           | 0                                         | 0                               | 0        | 0                                         | 0                    | 0                                      | 0             |
| Total Current Allocations        | \$2,054,294                    | \$44    | \$23,910                    | \$1,719                                   | \$770,129                       | \$13,022 | \$4,345                                   | \$14,441             | \$133                                  | \$66          |

MGT Consulting Group Page 6 of 80

# Summary Schedule

| Department                      | OFM SW<br>ACCOUNTIN<br>G & FISCAL<br>SERVICES | OFM STATE<br>POLICY | OFM<br>FORECASTI<br>NG | OFM DP<br>FUND 419 | OFM SACS | OFM LABOR<br>FUND 436 | OFM RISK<br>MGMT | OFM<br>SPECIAL<br>PROJECTS | OFM<br>CAPITAL<br>FUND 057 | OFM<br>MOTOR<br>VEHICLE |
|---------------------------------|-----------------------------------------------|---------------------|------------------------|--------------------|----------|-----------------------|------------------|----------------------------|----------------------------|-------------------------|
| 1 BUILDING DEPRECIATION         | \$0                                           | \$0                 | \$0                    | \$0                | \$0      | \$0                   | \$0              | \$0                        | \$0                        | \$0                     |
| 2 1050 OFM ADMINISTRATION       | 0                                             | 0                   | 0                      | 0                  | 0        | 117,794               | 0                | 34,918                     | 0                          | 16,407                  |
| 3 OFM MANAGEMENT & PRODUCTIV    | ľ 0                                           | 211                 | 168                    | 0                  | 0        | (103,541)             | 0                | 127,584                    | 0                          | 80,120                  |
| 4 900 STATE TREASURER           | 0                                             | 0                   | 0                      | 0                  | 0        | 0                     | 0                | 0                          | 0                          | 0                       |
| 5 850 SEC ADMINISTRATION        | 0                                             | 0                   | 0                      | 0                  | 0        | 0                     | 0                | 0                          | 0                          | 0                       |
| 6 1790 DES DEPT OF ENTERPRISE S | ٥ (                                           | 0                   | 0                      | 0                  | 0        | 0                     | 0                | 0                          | 0                          | 0                       |
| Total Current Allocations       | \$0                                           | \$211               | \$168                  | \$0                | \$0      | \$14,253              | \$0              | \$162,502                  | \$0                        | \$96,527                |

MGT Consulting Group Page 7 of 80

# Summary Schedule

| Department                       | OFM MULTI-<br>MODAL<br>TRANSPOR<br>T | OFM OCIO<br>FUND 001 | OFM OCIO<br>FUND 419 | OFM<br>HIGHER<br>EDUCATION<br>455 | OFM<br>CENTRAL<br>SERVICES<br>468 | 1050 OFM<br>OTHER | 1060 EDA<br>ECON<br>DEVELOP<br>AUTHORITY | 1070 HCA<br>HEALTH<br>CARE<br>AUTHORITY | 1100 OAH<br>ADMINISTR<br>ATIVE<br>HEARINGS | OFM<br>PERSONNE<br>L FUND 415 |
|----------------------------------|--------------------------------------|----------------------|----------------------|-----------------------------------|-----------------------------------|-------------------|------------------------------------------|-----------------------------------------|--------------------------------------------|-------------------------------|
| 1 BUILDING DEPRECIATION          | \$0                                  | \$0                  | \$0                  | \$0                               | \$0                               | \$0               | \$0                                      | \$0                                     | \$0                                        | \$0                           |
| 2 1050 OFM ADMINISTRATION        | 0                                    | 0                    | 0                    | 0                                 | 287,334                           | 999,149           | 0                                        | 0                                       | 0                                          | 156,498                       |
| 3 OFM MANAGEMENT & PRODUCTIVI    | 0                                    | 0                    | 0                    | (748,500)                         | 1,403,131                         | 2,055,447         | 0                                        | 11,999                                  | 1,878                                      | 704,083                       |
| 4 900 STATE TREASURER            | 0                                    | 0                    | 0                    | 0                                 | 0                                 | 0                 | 31                                       | 131,528                                 | 2,744                                      | 0                             |
| 5 850 SEC ADMINISTRATION         | 0                                    | 0                    | 0                    | 0                                 | 0                                 | 0                 | 0                                        | 0                                       | 0                                          | 0                             |
| 6 1790 DES DEPT OF ENTERPRISE SV | 0                                    | 0                    | 0                    | 0                                 | 0                                 | 0                 | 0                                        | 0                                       | 0                                          | 0                             |
| Total Current Allocations        | \$0                                  | \$0                  | \$0                  | \$(748,500)                       | \$1,690,465                       | \$3,054,596       | \$31                                     | \$143,528                               | \$4,622                                    | \$860,582                     |

MGT Consulting Group Page 8 of 80

# Summary Schedule

| Department                       | DOP FUND<br>419 | 1160 LOT<br>STATE<br>LOTTERY<br>CMSN | 1170 GMB<br>GAMBLING<br>CMSN | 1180 CHA<br>CMSN<br>HISPANIC<br>AFFAIRS | 1190 CAA<br>CMSN<br>AFRICAN-<br>AMERICAN | 1200 HUM<br>HUMAN<br>RIGHTS<br>CMSN | 1240 DRS<br>RETIREMEN<br>T SYSTEMS | 1260 SIB<br>INVESTMEN<br>T BOARD | 1300 PRT | 1350<br>INNOVATE<br>WASHINGT<br>ON |
|----------------------------------|-----------------|--------------------------------------|------------------------------|-----------------------------------------|------------------------------------------|-------------------------------------|------------------------------------|----------------------------------|----------|------------------------------------|
| 1 BUILDING DEPRECIATION          | \$0             | \$0                                  | \$0                          | \$2,133                                 | \$2,133                                  | \$0                                 | \$0                                | \$0                              | \$0      | \$0                                |
| 2 1050 OFM ADMINISTRATION        | 0               | 0                                    | 0                            | 0                                       | 0                                        | 0                                   | 0                                  | 0                                | 0        | 0                                  |
| 3 OFM MANAGEMENT & PRODUCTIVI    | 0               | 1,055                                | 916                          | 26                                      | 18                                       | 220                                 | 2,188                              | 967                              | 0        | 0                                  |
| 4 900 STATE TREASURER            | 0               | 1,594                                | 2,016                        | 114                                     | 61                                       | 463                                 | 1,100,155                          | 1,351                            | 0        | 0                                  |
| 5 850 SEC ADMINISTRATION         | 0               | 0                                    | 0                            | 0                                       | 0                                        | 0                                   | 0                                  | 0                                | 0        | 0                                  |
| 6 1790 DES DEPT OF ENTERPRISE S\ | 0               | 0                                    | 0                            | 0                                       | 0                                        | 0                                   | 0                                  | 0                                | 0        | 0                                  |
| Total Current Allocations        | \$0             | \$2,649                              | \$2,932                      | \$2,273                                 | \$2,212                                  | \$683                               | \$1,102,344                        | \$2,318                          | \$0      | \$0                                |

MGT Consulting Group Page 9 of 80

# Summary Schedule

| Department                       | 1400 DOR<br>DEPT OF<br>REVENUE | 1420 BTA<br>BOARD OF<br>TAX<br>APPEALS | 1440 MRC | 1470<br>OMWBE<br>MINORITY &<br>WOMENS | 1480 HFC<br>HOUSING<br>FINANCE<br>CMSN | 1550 DIS | 1600 INS<br>INSURANCE<br>COMMISSIO<br>NER | 1630 CTS<br>CONSOLIDA<br>TED TECH<br>SVCS | 1650 ACB<br>BOARD OF<br>ACCOUNTA<br>NCY | 1660 BD OF<br>REG<br>ENGINEER/<br>SURVEYOR |
|----------------------------------|--------------------------------|----------------------------------------|----------|---------------------------------------|----------------------------------------|----------|-------------------------------------------|-------------------------------------------|-----------------------------------------|--------------------------------------------|
| 1 BUILDING DEPRECIATION          | \$0                            | \$11,542                               | \$0      | \$0                                   | \$0                                    | \$0      | \$16,832                                  | \$1,452                                   | \$0                                     | \$0                                        |
| 2 1050 OFM ADMINISTRATION        | 0                              | 0                                      | 0        | 0                                     | 0                                      | 0        | 0                                         | 0                                         | 0                                       | 0                                          |
| 3 OFM MANAGEMENT & PRODUCTIVI    | 10,289                         | 130                                    | 0        | 220                                   | 27                                     | 0        | 2,199                                     | 2,481                                     | 88                                      | 73                                         |
| 4 900 STATE TREASURER            | 99,424                         | 262                                    | 0        | 359                                   | 844                                    | 0        | 3,645                                     | 4,175                                     | 241                                     | 181                                        |
| 5 850 SEC ADMINISTRATION         | 0                              | 0                                      | 0        | 0                                     | 0                                      | 0        | 0                                         | 0                                         | 0                                       | 0                                          |
| 6 1790 DES DEPT OF ENTERPRISE S\ | 0                              | 0                                      | 0        | 0                                     | 0                                      | 0        | 0                                         | 0                                         | 0                                       | 0                                          |
| Total Current Allocations        | \$109,712                      | \$11,934                               | \$0      | \$579                                 | \$871                                  | \$0      | \$22,676                                  | \$8,108                                   | \$329                                   | \$255                                      |

MGT Consulting Group Page 10 of 80

# Summary Schedule

| Department                       | 1670 FIC | 1790 DES<br>EXECUTIVE<br>MGMT 422 | 1790 DES<br>FACILITIES<br>MGMT 422 | 1790 DES<br>PRINTING<br>SVCS 422 | 1790 DES<br>MOTOR<br>POOL 422 | 1790 DES<br>CONSOLIDA<br>TED MAIL<br>422 | 1790 DES<br>REAL<br>ESTATE<br>SVCS 422 | 1790 DES<br>BROKERING<br>422 | 1790 DES<br>PERSONNE<br>L SVCS 422 | 1790 DES<br>RISK MGMT<br>546 |
|----------------------------------|----------|-----------------------------------|------------------------------------|----------------------------------|-------------------------------|------------------------------------------|----------------------------------------|------------------------------|------------------------------------|------------------------------|
| 1 BUILDING DEPRECIATION          | \$0      | \$0                               | \$0                                | \$0                              | \$0                           | \$0                                      | \$0                                    | \$0                          | \$0                                | \$0                          |
| 2 1050 OFM ADMINISTRATION        | 0        | 0                                 | 0                                  | 0                                | 0                             | 0                                        | C                                      | 0                            | 0                                  | 0                            |
| 3 OFM MANAGEMENT & PRODUCTIVI    | 0        | 0                                 | 0                                  | 0                                | 0                             | 0                                        | C                                      | ) 0                          | 0                                  | 0                            |
| 4 900 STATE TREASURER            | 3        | 0                                 | 0                                  | 0                                | 0                             | 0                                        | C                                      | ) 0                          | 0                                  | 0                            |
| 5 850 SEC ADMINISTRATION         | 0        | 0                                 | 0                                  | 0                                | 0                             | 0                                        | C                                      | 0                            | 0                                  | 0                            |
| 6 1790 DES DEPT OF ENTERPRISE S\ | 0        | 17,180                            | 82,545                             | 13,505                           | 13,224                        | 26,269                                   | 15,521                                 | 0                            | 20,145                             | 12,127                       |
| Total Current Allocations        | \$3      | \$17,180                          | \$82,545                           | \$13,505                         | \$13,224                      | \$26,269                                 | \$15,521                               | \$0                          | \$20,145                           | \$12,127                     |

MGT Consulting Group Page 11 of 80

# Summary Schedule

| Department                       | 1790 DES<br>ENTERPRIS<br>E SYSTEMS<br>419 | 1790 DES IT<br>SERVICES<br>419 | 1790 DES<br>OTHER<br>SERVICES<br>422 | 1790 DES<br>MISC<br>SERVICES<br>419 | 1790 DES<br>SMALL<br>AGENCY<br>SVCS 422 | 1790 DES<br>TECHNOLO<br>GY LEASING<br>422 | 1790 DES<br>ENTERPRIS<br>E TECH<br>SOLUTIONS | 1790 DES<br>ALL<br>OTHERS | 1850 HRC<br>HORSE<br>RACING<br>COMMISSIO | 1900 IND BD<br>OF INDUST<br>INSURANCE<br>APLS |
|----------------------------------|-------------------------------------------|--------------------------------|--------------------------------------|-------------------------------------|-----------------------------------------|-------------------------------------------|----------------------------------------------|---------------------------|------------------------------------------|-----------------------------------------------|
| 1 BUILDING DEPRECIATION          | \$0                                       | \$0                            | \$0                                  | \$0                                 | \$0                                     | \$0                                       | \$0                                          | \$0                       | \$0                                      | \$0                                           |
| 2 1050 OFM ADMINISTRATION        | 0                                         | 0                              | 0                                    | 0                                   | 0                                       | 0                                         | 0                                            | 0                         | 0                                        | 0                                             |
| 3 OFM MANAGEMENT & PRODUCTIVI    | . 0                                       | 0                              | 0                                    | 0                                   | 0                                       | 0                                         | 0                                            | 0                         | 89                                       | 1,254                                         |
| 4 900 STATE TREASURER            | 0                                         | 0                              | 0                                    | 0                                   | 0                                       | 0                                         | 0                                            | 0                         | 586                                      | 2,299                                         |
| 5 850 SEC ADMINISTRATION         | 0                                         | 0                              | 0                                    | 0                                   | 0                                       | 0                                         | 0                                            | 0                         | 0                                        | 0                                             |
| 6 1790 DES DEPT OF ENTERPRISE SV | . 0                                       | 0                              | 87,271                               | 0                                   | 14,159                                  | 2,303                                     | 30,884                                       | 57,281                    | 0                                        | 0                                             |
| Total Current Allocations        | \$0                                       | \$0                            | \$87,271                             | \$0                                 | \$14,159                                | \$2,303                                   | \$30,884                                     | \$57,281                  | \$675                                    | \$3,553                                       |

MGT Consulting Group Page 12 of 80

# Summary Schedule

| Department                       | 1950 LCB<br>LIQUOR<br>CONTROL<br>BOARD | 2050 BPC<br>BOARD OF<br>PILOTAGE<br>COMM | 2150 UTC<br>UTILITIES &<br>TRANSPOR<br>T COMM | 2200<br>BVFFRO VD<br>OF<br>VOLUNTEER | 2250 WSP<br>STATE<br>PATROL | 2270 CJT<br>CRIMINAL<br>JUSTICE<br>TRAIN | 2280 STS<br>TRAFFIC<br>SAFETY<br>CMSN | 2350 L&I<br>LABOR &<br>INDUSTRIES | 2400 DOL<br>LICENSING | 2450 MIL<br>MILITARY |
|----------------------------------|----------------------------------------|------------------------------------------|-----------------------------------------------|--------------------------------------|-----------------------------|------------------------------------------|---------------------------------------|-----------------------------------|-----------------------|----------------------|
| 1 BUILDING DEPRECIATION          | \$0                                    | \$0                                      | \$0                                           | \$0                                  | \$326,109                   | \$0                                      | \$0                                   | \$0                               | \$1,059,149           | \$0                  |
| 2 1050 OFM ADMINISTRATION        | 0                                      | 0                                        | 0                                             | 0                                    | 0                           | 0                                        | 0                                     | 0                                 | 0                     | 0                    |
| 3 OFM MANAGEMENT & PRODUCTIVI    | 2,935                                  | 30                                       | 1,344                                         | 27                                   | 20,720                      | 522                                      | 190                                   | 27,480                            | 11,413                | 3,080                |
| 4 900 STATE TREASURER            | 6,452                                  | 183                                      | 2,056                                         | 32,263                               | 33,336                      | 2,050                                    | 902                                   | 605,465                           | 36,599                | 9,025                |
| 5 850 SEC ADMINISTRATION         | 0                                      | 0                                        | 0                                             | 0                                    | 0                           | 0                                        | 0                                     | 0                                 | 0                     | 0                    |
| 6 1790 DES DEPT OF ENTERPRISE S\ | 0                                      | 0                                        | 0                                             | 0                                    | 0                           | 0                                        | O                                     | 0                                 | 0                     | 0                    |
| Total Current Allocations        | \$9,387                                | \$212                                    | \$3,400                                       | \$32,290                             | \$380,165                   | \$2,572                                  | \$1,092                               | \$632,945                         | \$1,107,162           | \$12,105             |

MGT Consulting Group Page 13 of 80

# Summary Schedule

| Department                       | 2500 SRB | 2750 PERC<br>PUBLIC EMP<br>RELTNS<br>CMSN | 2750 PERC<br>HIGHER ED<br>FUND 455 | 3000 DSHS<br>SOCIAL &<br>HEALTH<br>SVCS | 3020 HCQA | 3030 DOH<br>HEALTH | 3040<br>TOBACCO<br>SETTLEMEN<br>T | 3050 DVA<br>VETERANS<br>AFFAIRS | 3070 DEPT<br>OF<br>CHILDREN,<br>YOUTH, & | 3100 DOC<br>CORRECTIO<br>NS |
|----------------------------------|----------|-------------------------------------------|------------------------------------|-----------------------------------------|-----------|--------------------|-----------------------------------|---------------------------------|------------------------------------------|-----------------------------|
| 1 BUILDING DEPRECIATION          | \$0      | \$0                                       | \$0                                | \$802,124                               | \$0       | \$0                | \$0                               | \$0                             | \$328,437                                | \$0                         |
| 2 1050 OFM ADMINISTRATION        | 0        | 0                                         | 0                                  | 0                                       | 0         | 0                  | 0                                 | 0                               | 0                                        | 0                           |
| 3 OFM MANAGEMENT & PRODUCTIVI    | 0        | 253                                       | 0                                  | 141,780                                 | 0         | 20,204             | 0                                 | 7,577                           | 38,656                                   | 82,152                      |
| 4 900 STATE TREASURER            | 0        | 446                                       | 0                                  | 362,260                                 | 0         | 32,340             | 3                                 | 14,254                          | 260,852                                  | 114,089                     |
| 5 850 SEC ADMINISTRATION         | 0        | 0                                         | 0                                  | 0                                       | 0         | 0                  | 0                                 | 0                               | 0                                        | 0                           |
| 6 1790 DES DEPT OF ENTERPRISE S\ | 0        | 0                                         | 0                                  | 0                                       | 0         | 0                  | 0                                 | 0                               | 0                                        | 0                           |
| Total Current Allocations        | \$0      | \$699                                     | \$0                                | \$1,306,164                             | \$0       | \$52,544           | \$3                               | \$21,830                        | \$627,944                                | \$196,242                   |

MGT Consulting Group Page 14 of 80

# Summary Schedule

| Department                       | 3150 DSB<br>SERVICES<br>FOR THE<br>BLIND | 3250 SGC | 3400 SAC<br>STUDENT<br>ACHIEVEME<br>NT COUNCIL | 3410 LEOFF<br>RETIREMEN<br>T BD | 3460 WA<br>HIGHER<br>EDUCATION<br>FAC AUTH | 3500 SPI<br>SUPT OF<br>PUBLIC<br>INSTRUCTIO | 3510 SFB<br>SCHOOL<br>FOR BLIND | 3520 SBCTC<br>(Combined<br>w/ 6990) | 3530 CDHL<br>CHILD<br>DEAFNESS | 3540<br>WFTECB<br>WORKFORC<br>E TRAIN & |
|----------------------------------|------------------------------------------|----------|------------------------------------------------|---------------------------------|--------------------------------------------|---------------------------------------------|---------------------------------|-------------------------------------|--------------------------------|-----------------------------------------|
| 1 BUILDING DEPRECIATION          | \$71,475                                 | \$0      | \$0                                            | \$0                             | \$0                                        | \$359,800                                   | \$0                             | \$0                                 | \$0                            | \$0                                     |
| 2 1050 OFM ADMINISTRATION        | 0                                        | 0        | 0                                              | 0                               | 0                                          | 0                                           | 0                               | 0                                   | 0                              | 0                                       |
| 3 OFM MANAGEMENT & PRODUCTIVI    | 699                                      | 0        | 946                                            | 63                              | 0                                          | 3,912                                       | 915                             | 0                                   | 1,100                          | 223                                     |
| 4 900 STATE TREASURER            | 2,205                                    | 0        | 11,490                                         | 157                             | 5                                          | 9,688                                       | 1,828                           | 0                                   | 2,227                          | 510                                     |
| 5 850 SEC ADMINISTRATION         | 0                                        | 0        | 0                                              | 0                               | 0                                          | 0                                           | 0                               | 0                                   | 0                              | 0                                       |
| 6 1790 DES DEPT OF ENTERPRISE S\ | 0                                        | 0        | 0                                              | 0                               | 0                                          | 0                                           | 0                               | 0                                   | 0                              | 0                                       |
| Total Current Allocations        | \$74,378                                 | \$0      | \$12,436                                       | \$220                           | \$5                                        | \$373,400                                   | \$2,743                         | \$0                                 | \$3,327                        | \$733                                   |

MGT Consulting Group Page 15 of 80

# Summary Schedule

| Department                       | 3550 DAHP<br>ARCH &<br>HIST<br>PRESERVAT | 3560 LSDFA | 3570 DEL<br>EARLY<br>LEARNING | 3590 WCSC<br>WA<br>CHARTER<br>SCHOOL | 3600 UW<br>UNIV OF<br>WASHINGT<br>ON | 3650 WSU<br>WASHINGT<br>ON STATE<br>UNIV | 3700 EWU<br>EASTERN<br>WA UNIV | 3750 CWU<br>CENTRAL<br>WA UNIV | 3760 TESC<br>EVERGREE<br>N STATE<br>COLLEGE | 3770 SIRTI |
|----------------------------------|------------------------------------------|------------|-------------------------------|--------------------------------------|--------------------------------------|------------------------------------------|--------------------------------|--------------------------------|---------------------------------------------|------------|
| 1 BUILDING DEPRECIATION          | \$23,075                                 | \$0        | \$0                           | \$0                                  | \$0                                  | \$0                                      | \$0                            | \$0                            | \$0                                         | \$0        |
| 2 1050 OFM ADMINISTRATION        | 0                                        | 0          | 0                             | 0                                    | 0                                    | 0                                        | 0                              | 0                              | 0                                           | 0          |
| 3 OFM MANAGEMENT & PRODUCTIVI    | 172                                      | 0          | 0                             | 0                                    | 274,379                              | 64,363                                   | 12,316                         | 17,143                         | 5,470                                       | 0          |
| 4 900 STATE TREASURER            | 339                                      | 0          | 0                             | 0                                    | 0                                    | 0                                        | 0                              | 0                              | 0                                           | 0          |
| 5 850 SEC ADMINISTRATION         | 0                                        | 0          | 0                             | 0                                    | 0                                    | 0                                        | 0                              | 0                              | 0                                           | 0          |
| 6 1790 DES DEPT OF ENTERPRISE SY | . 0                                      | 0          | 0                             | 0                                    | 0                                    | 0                                        | 0                              | 0                              | 0                                           | 0          |
| Total Current Allocations        | \$23,586                                 | \$0        | \$0                           | \$0                                  | \$274,379                            | \$64,363                                 | \$12,316                       | \$17,143                       | \$5,470                                     | \$0        |

MGT Consulting Group Page 16 of 80

# Summary Schedule

| Department                       | 3800 WWU<br>WESTERN<br>WA UNIV | 3870 ART<br>STATE<br>ARTS<br>COMMISSIO | 3900 WHS<br>STATE<br>HISTORICAL<br>SOCIETY | 3950 EWH<br>EAST WA<br>STATE HIST<br>SOCIETY | 4050 DOT<br>TRANSPOR<br>TATION | 4060 CRAB<br>COUNTY<br>ROAD<br>ADMIN BD | 4070 TIB<br>TRANSPOR<br>T IMPROV<br>BD | 4080 MAR | 4100 TRC | 4110 FMSIB<br>FREIGHT<br>MOBILITY<br>STRATEGIC |
|----------------------------------|--------------------------------|----------------------------------------|--------------------------------------------|----------------------------------------------|--------------------------------|-----------------------------------------|----------------------------------------|----------|----------|------------------------------------------------|
| 1 BUILDING DEPRECIATION          | \$0                            | \$0                                    | \$0                                        | \$0                                          | \$1,183,776                    | \$0                                     | \$0                                    | \$0      | \$0      |                                                |
| 2 1050 OFM ADMINISTRATION        | 0                              | 0                                      | 0                                          | 0                                            | 0                              | 0                                       | 0                                      | 0        | 0        | 0                                              |
| 3 OFM MANAGEMENT & PRODUCTIVI    | 19,657                         | 167                                    | 286                                        | 215                                          | 63,204                         | 148                                     | 80                                     | 0        | 65       | 21                                             |
| 4 900 STATE TREASURER            | 0                              | 1,368                                  | 824                                        | 795                                          | 100,188                        | 381                                     | 586                                    | 0        | 203      | 72                                             |
| 5 850 SEC ADMINISTRATION         | 0                              | 0                                      | 0                                          | 0                                            | 0                              | 0                                       | 0                                      | 0        | 0        | 0                                              |
| 6 1790 DES DEPT OF ENTERPRISE S\ | 0                              | 0                                      | 0                                          | 0                                            | 0                              | 0                                       | 0                                      | 0        | 0        | 0                                              |
| Total Current Allocations        | \$19,657                       | \$1,535                                | \$1,110                                    | \$1,010                                      | \$1,347,169                    | \$529                                   | \$666                                  | \$0      | \$269    | \$93                                           |

MGT Consulting Group Page 17 of 80

# Summary Schedule

| Department                       | 4600 CRG<br>COLUMBIA<br>RIVER<br>GORGE | 4610 ECY<br>ECOLOGY | 4620 PLI<br>POLLUTION<br>LIABILITY<br>INS | 4650 PARKS<br>& REC<br>COMMISSIO<br>N | 4670 RCFB<br>REC &<br>CONSERV<br>FUND BD | 4680 EHO<br>ENVIRON<br>HEARINGS<br>OFC | 4710 SCC<br>STATE<br>CONSERV<br>COMM | 4760 GMHB<br>REC &<br>CONSERV<br>FUND BD | 4770 DFW<br>DEPT OF<br>FISH &<br>FILDLIFE | 4780 PSP<br>PUGET<br>SOUND<br>PARTNERS |
|----------------------------------|----------------------------------------|---------------------|-------------------------------------------|---------------------------------------|------------------------------------------|----------------------------------------|--------------------------------------|------------------------------------------|-------------------------------------------|----------------------------------------|
| 1 BUILDING DEPRECIATION          | \$0                                    | \$0                 | \$0                                       | \$0                                   | \$77,242                                 | \$0                                    | \$0                                  | \$0                                      | \$919,873                                 | \$3,416                                |
| 2 1050 OFM ADMINISTRATION        | 0                                      | 0                   | 0                                         | 0                                     | 0                                        | 0                                      | 0                                    | 0                                        | 0                                         | 0                                      |
| 3 OFM MANAGEMENT & PRODUCTIVI    | 66                                     | 13,942              | 156                                       | 6,356                                 | 541                                      | 129                                    | 202                                  | 0                                        | 16,576                                    | 404                                    |
| 4 900 STATE TREASURER            | 246                                    | 25,637              | 504                                       | 13,121                                | 1,905                                    | 300                                    | 999                                  | 0                                        | 29,444                                    | 781                                    |
| 5 850 SEC ADMINISTRATION         | 0                                      | 0                   | 0                                         | 0                                     | 0                                        | 0                                      | 0                                    | 0                                        | 0                                         | 0                                      |
| 6 1790 DES DEPT OF ENTERPRISE S\ | 0                                      | 0                   | 0                                         | 0                                     | 0                                        | 0                                      | 0                                    | 0                                        | 0                                         | 0                                      |
| Total Current Allocations        | \$313                                  | \$39,579            | \$660                                     | \$19,477                              | \$79,688                                 | \$429                                  | \$1,202                              | \$0                                      | \$965,894                                 | \$4,601                                |

MGT Consulting Group Page 18 of 80

# Summary Schedule

| Department                       | 4900 DNR<br>DEPT OF<br>NAT<br>RESOURCE | 4950 AGR<br>DEPT OF<br>AGRICULTU<br>RE | 5400 ESD<br>EMPLOYME<br>NT<br>SECURITY | 5990<br>WHCFA WA<br>HEALTH<br>CARE FAC | 6990 CTCS | 7070<br>SUNDRY<br>CLAIMS | 7270<br>STADIUM &<br>EXHIBITION<br>CENTER | OTHER     | 2nd<br>Allocation<br>Orphans | Total        |
|----------------------------------|----------------------------------------|----------------------------------------|----------------------------------------|----------------------------------------|-----------|--------------------------|-------------------------------------------|-----------|------------------------------|--------------|
| 1 BUILDING DEPRECIATION          | \$996,203                              | \$314,657                              | \$17,208                               | \$0                                    | \$0       | \$0                      | \$0                                       | \$144,335 | \$0                          | \$14,515,991 |
| 2 1050 OFM ADMINISTRATION        | 0                                      | 0                                      | 0                                      | 0                                      | 0         | 0                        | 0                                         | 0         | 0                            | 1,612,100    |
| 3 OFM MANAGEMENT & PRODUCTIVI    | 16,688                                 | 7,088                                  | 23,745                                 | 0                                      | 134,388   | 0                        | 0                                         | 0         | 0                            | 4,634,779    |
| 4 900 STATE TREASURER            | 28,346                                 | 13,686                                 | 511,157                                | 63                                     | 0         | 5                        | 1                                         | 0         | 0                            | 5,744,197    |
| 5 850 SEC ADMINISTRATION         | 0                                      | 0                                      | 0                                      | 0                                      | 0         | 0                        | 0                                         | 0         | 0                            | 5,096,447    |
| 6 1790 DES DEPT OF ENTERPRISE S\ | 0                                      | 0                                      | 0                                      | 0                                      | 0         | 0                        | 0                                         | 0         | 0                            | 392,416      |
| Total Current Allocations        | \$1,041,236                            | \$335,431                              | \$552,110                              | \$63                                   | \$134,388 | \$5                      | \$1                                       | \$144,335 | \$0                          | \$31,995,930 |

MGT Consulting Group Page 19 of 80

#### STATE OF WASHINGTON

# FY 2023 STATEWIDE COST ALLOCATION PLAN BASED ON EXPENDITURES AND DATA INCURRED DURING

#### THE FISCAL YEAR ENDED JUNE 30, 2021

# BUILDING DEPRECIATION NATURE AND EXTENT OF SERVICES

In compliance with FASB 34, the State calculates depreciation on the purchase, construction, and subsequent improvements or renovation of State buildings. In this section of the Statewide Cost Allocation Plan building related depreciation has been identified and allocated as follows:

- Office Building #2 Depreciation on the Office Building #2 has been allocated on the square feet of rentable space occupied in the building.
- Legislative Depreciation on the Legislative Building has been allocated on the square feet of rentable space occupied in the building.
- Pritchard Depreciation on the Pritchard Building has been allocated on the square feet of rentable space occupied in the building.
- Justice Depreciation on the Temple of Justice Building has been allocated on the square feet of rentable space occupied in the building.
- General Administration Depreciation on the General Administration Building has been allocated on the square feet of rentable space occupied in the building.
- Insurance Depreciation on the Insurance Building has been allocated on the square feet of rentable space occupied in the building.
- Highway & Licensing Depreciation on the Highway & Licensing Building has been allocated on the square feet of rentable space occupied in the building.
- Natural Resources Depreciation on the Natural Resources Building has been allocated on the square feet of rentable space occupied in the building.
- Transportation Depreciation on the Transportation Building has been allocated on the square feet of rentable space occupied in the building.
- Tumwater Modular Depreciation on the Tumwater Modular Building has been allocated on the square feet of rentable space occupied in the building.

#### STATE OF WASHINGTON

#### **FY 2023 STATEWIDE COST ALLOCATION PLAN**

#### **BASED ON EXPENDITURES AND DATA INCURRED DURING**

#### THE FISCAL YEAR ENDED JUNE 30, 2021

- Capitol Court Depreciation on the Capitol Court Building has been allocated on the square feet of rentable space occupied in the building.
- Power House Depreciation on the Power House has been allocated on the square feet occupied in the buildings served by the Power House.
- Single Use Depreciation on buildings occupied by a single department have been allocated on the depreciation on the building occupied. Single use buildings include:
  - John L. O'Brien Building House of Representatives
  - John A. Cherberg Building Senate
  - Irving Newhouse Building Senate
  - Archives Building Secretary of State
  - Old Capitol Building Superintendent of Public Instruction
  - Dolliver Building Secretary of State
  - Isabella Bush Records Building Secretary of State
- Capitol Campus Depreciation on improvements benefiting buildings located on the capitol campus has been allocated on the square feet of rentable feet occupied in all the capitol campus buildings.
- Helen Sommers Building Depreciation on the Helen Sommers building has been allocated on square feet occupied in the building.

# A. Department Costs

# Dept:1 BUILDING DEPRECIATION

| Description                    |   | Amount       | General<br>Admin | OB2         | Legislative | Pritchard | Justice     | Gen Admin | Insurance | Hwy & Lic   |
|--------------------------------|---|--------------|------------------|-------------|-------------|-----------|-------------|-----------|-----------|-------------|
| Personnel Costs                |   |              |                  |             |             |           |             |           |           |             |
| Salaries                       | S | 0            | 0                | 0           | 0           | 0         | 0           | 0         | 0         | 0           |
| Salary % Split                 |   |              | .00%             | .00%        | .00%        | .00%      | .00%        | .00%      | .00%      | .00%        |
| Benefits                       | S | 0            | 0                | 0           | 0           | 0         | 0           | 0         | 0         | 0           |
| Subtotal - Personnel Costs     |   | 0            | 0                | 0           | 0           | 0         | 0           | 0         | 0         | 0           |
| Services & Supplies Cost       |   |              |                  |             |             |           |             |           |           |             |
| Buildings                      | S | 0            | 0                | 0           | 0           | 0         | 0           | 0         | 0         | 0           |
| General Admin.                 | Р | 119,971      | 0                | 0           | 0           | 0         | 0           | 119,971   | 0         | 0           |
| Insurance                      | Р | 122,478      | 0                | 0           | 0           | 0         | 0           | 0         | 122,478   | 0           |
| Temple of Justice              | Р | 1,520,283    | 0                | 0           | 0           | 0         | 1,520,283   | 0         | 0         | 0           |
| Highwary Licensing             | Р | 1,773,587    | 0                | 0           | 0           | 0         | 0           | 0         | 0         | 1,773,587   |
| Pritchard Library              | Р | 0            | 0                | 0           | 0           | 0         | 0           | 0         | 0         | 0           |
| Transportation                 | Р | 1,178,616    | 0                | 0           | 0           | 0         | 0           | 0         | 0         | 0           |
| Office Building #2             | Р | 1,199,140    | 0                | 1,199,140   | 0           | 0         | 0           | 0         | 0         | 0           |
| Tumwater Modular               | Р | 16,297       | 0                | 0           | 0           | 0         | 0           | 0         | 0         | 0           |
| Legislative                    | Р | 4,989,259    | 0                | 0           | 4,989,259   | 0         | 0           | 0         | 0         | 0           |
| Powerhouse                     | Р | 109,987      | 0                | 0           | 0           | 0         | 0           | 0         | 0         | 0           |
| Natural Resources              | Р | 2,299,962    | 0                | 0           | 0           | 0         | 0           | 0         | 0         | 0           |
| Capitol Court                  | Р | 89,880       | 0                | 0           | 0           | 0         | 0           | 0         | 0         | 0           |
| O'Brien House                  | Р | 389,867      | 0                | 0           | 0           | 0         | 0           | 0         | 0         | 0           |
| Cherberg                       | Р | 1,072,293    | 0                | 0           | 0           | 0         | 0           | 0         | 0         | 0           |
| Newhouse                       | Р | 2,947        | 0                | 0           | 0           | 0         | 0           | 0         | 0         | 0           |
| Old Capitol                    | Р | 351,858      | 0                | 0           | 0           | 0         | 0           | 0         | 0         | 0           |
| Archives                       | Р | 114,556      | 0                | 0           | 0           | 0         | 0           | 0         | 0         | 0           |
| Dolliver                       | Р | 19,339       | 0                | 0           | 0           | 0         | 0           | 0         | 0         | 0           |
| I. Bush Records                | Р | 94,091       | 0                | 0           | 0           | 0         | 0           | 0         | 0         | 0           |
| 120 Union                      | Р | 24,364       | 0                | 0           | 0           | 0         | 0           | 0         | 0         | 0           |
| Helen Sommers                  | Р | 449,327      | 0                | 0           | 0           | 0         | 0           | 0         | 0         | 0           |
| Improvements                   | Р | 129,937      | 0                | 0           | 0           | 0         | 0           | 0         | 0         | 0           |
| Subtotal - Services & Supplies |   | 16,068,039   | 0                | 1,199,140   | 4,989,259   | 0         | 1,520,283   | 119,971   | 122,478   | 1,773,587   |
| Department Cost Total          |   | 16,068,039   | 0                | 1,199,140   | 4,989,259   | 0         | 1,520,283   | 119,971   | 122,478   | 1,773,587   |
| Adjustments to Cost            |   |              |                  |             |             |           |             |           |           |             |
| Subtotal - Adjustments         |   | 0            | 0                | 0           | 0           | 0         | 0           | 0         | 0         | 0           |
| Total Costs After Adjustments  |   | 16,068,039   | 0                | 1,199,140   | 4,989,259   | 0         | 1,520,283   | 119,971   | 122,478   | 1,773,587   |
| General Admin Distribution     |   |              | 0                | 0           | 0           | 0         | 0           | 0         | 0         | 0           |
| Grand Total                    |   | \$16,068,039 |                  | \$1,199,140 | \$4,989,259 | \$0       | \$1,520,283 | \$119,971 | \$122,478 | \$1,773,587 |

MGT Consulting Group Page 21 of 80

# A. Department Costs

# Dept:1 BUILDING DEPRECIATION

| Description                                 |   | Amount                | Natural Resc | Transport      | Tumwater<br>Mod | Capitol Court | Power House | Single Use<br>Bldgs | Capitol<br>Campus  | Helen<br>Sommers |
|---------------------------------------------|---|-----------------------|--------------|----------------|-----------------|---------------|-------------|---------------------|--------------------|------------------|
| Personnel Costs                             |   |                       |              |                |                 |               |             |                     |                    |                  |
| Salaries                                    | S | 0                     | 0            | 0              | 0               |               |             | 0                   | 0                  | 0                |
| Salary % Split                              |   |                       | .00%         | .00%           | .00%            |               | .00%        | .00%                | .00%               | .00%             |
| Benefits                                    | S | 0                     | 0            | 0              | 0               |               |             | 0                   | 0                  | 0                |
| Subtotal - Personnel Costs                  |   | 0                     | 0            | 0              | 0               | 0             | 0           | 0                   | 0                  | 0                |
| Services & Supplies Cost                    |   |                       |              |                |                 |               |             |                     |                    |                  |
| Buildings                                   | S | 0                     | 0            | 0              | 0               | 0             | 0           | 0                   | 0                  | 0                |
| General Admin.                              | Р | 119,971               | 0            | 0              | 0               | 0             | 0           | 0                   | 0                  | 0                |
| Insurance                                   | Р | 122,478               | 0            | 0              | 0               | 0             | 0           | 0                   | 0                  | 0                |
| Temple of Justice                           | Р | 1,520,283             | 0            | 0              | 0               | 0             | 0           | 0                   | 0                  | 0                |
| Highwary Licensing                          | Р | 1,773,587             | 0            | 0              | 0               | -             | 0           | 0                   | 0                  | 0                |
| Pritchard Library                           | Р | 0                     | 0            | 0              | 0               | •             | 0           | 0                   | 0                  | 0                |
| Transportation                              | Р | 1,178,616             | 0            | 1,178,616      | 0               | ū             | 0           | 0                   | 0                  | 0                |
| Office Building #2                          | Р | 1,199,140             | 0            | 0              | 0               | ū             | 0           | 0                   | 0                  | 0                |
| Tumwater Modular                            | Р | 16,297                | 0            | 0              | 16,297          |               | 0           | 0                   | 0                  | 0                |
| Legislative                                 | Р | 4,989,259             | 0            | 0              | 0               |               | 0           | 0                   | 0                  | 0                |
| Powerhouse                                  | Р | 109,987               | 0            | 0              | 0               | -             | 109,987     | 0                   | 0                  | 0                |
| Natural Resources                           | Р | 2,299,962             | 2,299,962    | 0              | 0               |               | 0           | 0                   | 0                  | 0                |
| Capitol Court                               | Р | 89,880                | 0            | 0              | 0               | ,             | 0           | 0                   | 0                  | 0                |
| O'Brien House                               | Р | 389,867               | 0            | 0              | 0               |               | -           | 389,867             | 0                  | 0                |
| Cherberg                                    | Р | 1,072,293             | 0            | 0              | 0               |               | 0           | 1,072,293           | 0                  | 0                |
| Newhouse                                    | Р | 2,947                 | 0            | 0              | 0               | -             | 0           | 2,947               | 0                  | 0                |
| Old Capitol                                 | Р | 351,858               | 0            | 0              | 0               | ū             | 0           | 351,858             | 0                  | 0                |
| Archives                                    | Р | 114,556               | 0            | 0              | 0               | -             | 0           | 114,556             | 0                  | 0                |
| Dolliver                                    | Р | 19,339                | 0            | 0              | 0               |               | 0           | 19,339              | 0                  | 0                |
| I. Bush Records                             | Р | 94,091                | 0            | 0              | 0               |               | 0           | 94,091              | 0                  | 0                |
| 120 Union                                   | Р | 24,364                | 0            | 0              | 0               | ū             | 0           | 24,364              | 0                  | 0                |
| Helen Sommers                               | Р | 449,327               | 0            | 0              | 0               | •             | 0           | 0                   | 0                  | 449,327          |
| Improvements Subtotal - Services & Supplies | Р | 129,937<br>16,068,039 | 2,299,962    | 0<br>1,178,616 | 0<br>16,297     |               |             | 2,069,315           | 129,937<br>129,937 | 0<br>449,327     |
|                                             |   |                       |              |                |                 |               | ·           |                     | •                  |                  |
| Department Cost Total                       |   | 16,068,039            | 2,299,962    | 1,178,616      | 16,297          | 89,880        | 109,987     | 2,069,315           | 129,937            | 449,327          |
| Adjustments to Cost                         |   | -                     |              |                |                 |               |             |                     |                    |                  |
| Subtotal - Adjustments                      |   | 0                     | 0            | 0              | 0               | 0             | 0           | 0                   | 0                  | 0                |
| Total Costs After Adjustments               |   | 16,068,039            | 2,299,962    | 1,178,616      | 16,297          | 89,880        | 109,987     | 2,069,315           | 129,937            | 449,327          |
| General Admin Distribution                  |   |                       | 0            | 0              | 0               | 0             | 0           | 0                   | 0                  | 0                |
| Grand Total                                 |   | \$16,068,039          | \$2,299,962  | \$1,178,616    | \$16,297        | \$89,880      | \$109,987   | \$2,069,315         | \$129,937          | \$449,327        |

MGT Consulting Group Page 22 of 80

FY 2021 Actual 7/12/2022

**Dept:1 BUILDING DEPRECIATION** 

| В. | Incoming | Costs - | (Default | Spread | Expense% | ,) |
|----|----------|---------|----------|--------|----------|----|
|----|----------|---------|----------|--------|----------|----|

No Indirect Costs

Page Intentionally Left Blank

MGT Consulting Group Page 23 of 80

#### **OB2 Allocations**

**Dept:1 BUILDING DEPRECIATION** 

| Department                          | Units   | Allocation<br>Percent | First<br>Allocation | Direct Billed | Department<br>Allocation | Second<br>Allocation | Total       |
|-------------------------------------|---------|-----------------------|---------------------|---------------|--------------------------|----------------------|-------------|
| 6 1790 DES DEPT OF ENTERPRISE S\    | 20,286  | 8.10%                 | \$97,116            | \$0           | \$97,116                 | \$0                  | \$97,116    |
| 84 1630 CTS CONSOLIDATED TECH SV    | 292     | 0.12%                 | 1,398               | 0             | 1,398                    | 0                    | 1,398       |
| 120 3000 DSHS SOCIAL & HEALTH SVCS  | 161,291 | 64.39%                | 772,156             | 0             | 772,156                  | 0                    | 772,156     |
| 125 3070 DEPT OF CHILDREN, YOUTH, & | 66,042  | 26.37%                | 316,166             | 0             | 316,166                  | 0                    | 316,166     |
| 127 3150 DSB SERVICES FOR THE BLIN  | 2,570   | 1.03%                 | 12,303              | 0             | 12,303                   | 0                    | 12,303      |
| Subtotal                            | 250,481 | 100.00%               | 1,199,140           | 0             | 1,199,140                | 0                    | 1,199,140   |
| Direct Bills                        |         |                       |                     |               | 0                        |                      | 0           |
| Total =                             |         |                       |                     |               | \$1,199,140              |                      | \$1,199,140 |

Basis Units: Square feet occupied

MGT Consulting Group Page 24 of 80

Legislative Allocations

Dept:1 BUILDING DEPRECIATION

| Department                          | Units   | Allocation<br>Percent | First<br>Allocation | Direct Billed | Department<br>Allocation | Second<br>Allocation | Total       |
|-------------------------------------|---------|-----------------------|---------------------|---------------|--------------------------|----------------------|-------------|
| 4 900 STATE TREASURER               | 10,715  | 7.53%                 | \$375,806           | \$0           | \$375,806                | \$0                  | \$375,806   |
| 5 850 SEC ADMINISTRATION            | 10,650  | 7.49%                 | 373,526             | 0             | 373,526                  | 0                    | 373,526     |
| 6 1790 DES DEPT OF ENTERPRISE S\    | 6,917   | 4.86%                 | 242,599             | 0             | 242,599                  | 0                    | 242,599     |
| 12 110 REP HOUSE OF REPRESENTAT     | 45,304  | 31.85%                | 1,588,942           | 0             | 1,588,942                | 0                    | 1,588,942   |
| 13 120 SEN SENATE                   | 35,304  | 24.82%                | 1,238,213           | 0             | 1,238,213                | 0                    | 1,238,213   |
| 18 370 OLSS LEGISLATIVE SUPPT SVC   | 4,979   | 3.50%                 | 174,628             | 0             | 174,628                  | 0                    | 174,628     |
| 19 380 JLS JOINT LEGISLATIVE SYS CN | 1,143   | 0.80%                 | 40,088              | 0             | 40,088                   | 0                    | 40,088      |
| 28 750 GOV GOVERNOR                 | 17,257  | 12.13%                | 605,253             | 0             | 605,253                  | 0                    | 605,253     |
| 30 800 LTG LIEUTENANT GOVERNOR      | 8,874   | 6.24%                 | 311,237             | 0             | 311,237                  | 0                    | 311,237     |
| 111 2250 WSP STATE PATROL           | 520     | 0.37%                 | 18,238              | 0             | 18,238                   | 0                    | 18,238      |
| 127 3150 DSB SERVICES FOR THE BLIN  | 591     | 0.42%                 | 20,728              | 0             | 20,728                   | 0                    | 20,728      |
| Subtotal                            | 142,254 | 100.00%               | 4,989,259           | 0             | 4,989,259                | 0                    | 4,989,259   |
| Direct Bills                        |         |                       |                     |               | 0                        |                      | 0           |
| Total                               |         |                       |                     |               | \$4,989,259              |                      | \$4,989,259 |
| Basis Units: Square feet occupied   |         |                       |                     |               |                          |                      |             |

Basis Units: Square feet occupied

MGT Consulting Group Page 25 of 80

### Pritchard Allocations

### **Dept:1 BUILDING DEPRECIATION**

| Department                          | Units  | Allocation<br>Percent | First<br>Allocation | Direct Billed | Department<br>Allocation | Second<br>Allocation | Total |
|-------------------------------------|--------|-----------------------|---------------------|---------------|--------------------------|----------------------|-------|
| 18 370 OLSS LEGISLATIVE SUPPT SVC   | 3,864  | 16.17%                | \$0                 | \$0           | \$0                      | \$0                  | \$0   |
| 19 380 JLS JOINT LEGISLATIVE SYS CN | 7,679  | 32.14%                | 0                   | 0             | 0                        | 0                    | 0     |
| 20 400 SLC STATUTE LAW CMTE         | 12,347 | 51.68%                | 0                   | 0             | 0                        | 0                    | 0     |
| Subtotal                            | 23,890 | 100.00%               | 0                   | 0             | 0                        | 0                    | 0     |
| Direct Bills                        |        |                       |                     |               | 0                        |                      | 0     |
| Total                               |        |                       |                     |               | \$0                      |                      | \$0   |
| Basis Units: Square feet occupied   | •      | •                     | •                   | •             | •                        | •                    |       |

Basis Units: Square feet occupied

MGT Consulting Group Page 26 of 80

#### Justice Allocations

Dept:1 BUILDING DEPRECIATION

| Department                        | Units  | Allocation<br>Percent | First<br>Allocation | Direct Billed | Department<br>Allocation | Second<br>Allocation | Total       |
|-----------------------------------|--------|-----------------------|---------------------|---------------|--------------------------|----------------------|-------------|
| 21 450 SUP SUPREME COURT          | 33,940 | 63.31%                | \$962,495           | \$0           | \$962,495                | \$0                  | \$962,495   |
| 22 460 LAW STATE LAW LIBRARY      | 15,418 | 28.76%                | 437,235             | 0             | 437,235                  | 0                    | 437,235     |
| 25 550 AOC ADMIN OFFICE OF COURTS | 4,251  | 7.93%                 | 120,553             | 0             | 120,553                  | 0                    | 120,553     |
| Subtotal                          | 53,609 | 100.00%               | 1,520,283           | 0             | 1,520,283                | 0                    | 1,520,283   |
| Direct Bills                      |        |                       |                     |               | 0                        |                      | 0           |
| Total                             |        |                       |                     |               | \$1,520,283              |                      | \$1,520,283 |

Basis Units: Square feet occupied

MGT Consulting Group Page 27 of 80

### Gen Admin Allocations

### **Dept:1 BUILDING DEPRECIATION**

| Department                                     | Units | Allocation<br>Percent | First<br>Allocation | Direct Billed | Department<br>Allocation | Second<br>Allocation | Total     |
|------------------------------------------------|-------|-----------------------|---------------------|---------------|--------------------------|----------------------|-----------|
| 174 OTHER                                      | 100   | 100.00%               | \$119,971           | \$0           | \$119,971                | \$0                  | \$119,971 |
| Subtotal                                       | 100   | 100.00%               | 119,971             | 0             | 119,971                  | 0                    | 119,971   |
| Direct Bills                                   |       |                       |                     |               | 0                        |                      | 0         |
| <b>Total</b> Basis Units: Square feet occupied |       |                       |                     |               | \$119,971                |                      | \$119,971 |

MGT Consulting Group Page 28 of 80

### Insurance Allocations

**Dept:1 BUILDING DEPRECIATION** 

| Department                       | Units  | Allocation<br>Percent | First<br>Allocation | Direct Billed | Department<br>Allocation | Second<br>Allocation | Total     |
|----------------------------------|--------|-----------------------|---------------------|---------------|--------------------------|----------------------|-----------|
| 2 1050 OFM ADMINISTRATION        | 41,707 | 75.68%                | \$92,694            | \$0           | \$92,694                 | \$0                  | \$92,694  |
| 39 950 SAO STATE AUDITOR         | 6,412  | 11.64%                | 14,251              | 0             | 14,251                   | 0                    | 14,251    |
| 83 1600 INS INSURANCE COMMISSION | 6,989  | 12.68%                | 15,533              | 0             | 15,533                   | 0                    | 15,533    |
| Subtotal                         | 55,108 | 100.00%               | 122,478             | 0             | 122,478                  | 0                    | 122,478   |
| Direct Bills                     |        |                       |                     |               | 0                        |                      | 0         |
| Total                            |        |                       |                     |               | \$122,478                |                      | \$122,478 |

Basis Units: Square feet occupied

MGT Consulting Group Page 29 of 80

Hwy & Lic Allocations

Dept:1 BUILDING DEPRECIATION

| Department                         | Units   | Allocation<br>Percent | First<br>Allocation | Direct Billed | Department<br>Allocation | Second<br>Allocation | Total       |
|------------------------------------|---------|-----------------------|---------------------|---------------|--------------------------|----------------------|-------------|
| 41 1000 ATG ATTORNEY GENERAL       | 72,639  | 40.88%                | \$725,125           | \$0           | \$725,125                | \$0                  | \$725,125   |
| 115 2400 DOL LICENSING             | 104,161 | 58.63%                | 1,039,797           | 0             | 1,039,797                | 0                    | 1,039,797   |
| 127 3150 DSB SERVICES FOR THE BLIN | 868     | 0.49%                 | 8,665               | 0             | 8,665                    | 0                    | 8,665       |
| Subtotal                           | 177,668 | 100.00%               | 1,773,587           | 0             | 1,773,587                | 0                    | 1,773,587   |
| Direct Bills                       |         |                       |                     |               | 0                        |                      | 0           |
| Total                              |         |                       |                     |               | \$1,773,587              |                      | \$1,773,587 |

Basis Units: Square feet occupied

MGT Consulting Group Page 30 of 80

Natural Resc Allocations

Dept:1 BUILDING DEPRECIATION

| Department                           | Units   | Allocation<br>Percent | First<br>Allocation | Direct Billed | Department<br>Allocation | Second<br>Allocation | Total       |
|--------------------------------------|---------|-----------------------|---------------------|---------------|--------------------------|----------------------|-------------|
| 127 3150 DSB SERVICES FOR THE BLIN   | 3,010   | 0.85%                 | \$19,518            | \$0           | \$19,518                 | \$0                  | \$19,518    |
| 161 4670 RCFB REC & CONSERV FUND     | 11,770  | 3.32%                 | 76,320              | 0             | 76,320                   | 0                    | 76,320      |
| 165 4770 DFW DEPT OF FISH & FILDLIFE | 140,169 | 39.52%                | 908,901             | 0             | 908,901                  | 0                    | 908,901     |
| 167 4900 DNR DEPT OF NAT RESOURCE    | 151,800 | 42.80%                | 984,320             | 0             | 984,320                  | 0                    | 984,320     |
| 168 4950 AGR DEPT OF AGRICULTURE     | 47,947  | 13.52%                | 310,904             | 0             | 310,904                  | 0                    | 310,904     |
| Subtotal                             | 354,696 | 100.00%               | 2,299,962           | 0             | 2,299,962                | 0                    | 2,299,962   |
| Direct Bills                         |         |                       |                     |               | 0                        |                      | 0           |
| Total                                |         |                       |                     |               | \$2,299,962              |                      | \$2,299,962 |

Basis Units: Square feet occupied

MGT Consulting Group Page 31 of 80

### Transport Allocations

# Dept:1 BUILDING DEPRECIATION

| Department                         | Units   | Allocation<br>Percent | First<br>Allocation | Direct Billed | Department<br>Allocation | Second<br>Allocation | Total       |
|------------------------------------|---------|-----------------------|---------------------|---------------|--------------------------|----------------------|-------------|
| 127 3150 DSB SERVICES FOR THE BLIN | 1,434   | 0.78%                 | \$9,164             | \$0           | \$9,164                  | \$0                  | \$9,164     |
| 151 4050 DOT TRANSPORTATION        | 182,993 | 99.22%                | 1,169,452           | 0             | 1,169,452                | 0                    | 1,169,452   |
| Subtotal                           | 184,427 | 100.00%               | 1,178,616           | 0             | 1,178,616                | 0                    | 1,178,616   |
| Direct Bills                       |         |                       |                     |               | 0                        |                      | 0           |
| Total =                            |         |                       |                     |               | \$1,178,616              |                      | \$1,178,616 |

Basis Units: Square feet occupied

MGT Consulting Group Page 32 of 80

### **Tumwater Mod Allocations**

**Dept:1 BUILDING DEPRECIATION** 

| Department                       | Units  | Allocation<br>Percent | First<br>Allocation | Direct Billed | Department<br>Allocation | Second<br>Allocation | Total    |
|----------------------------------|--------|-----------------------|---------------------|---------------|--------------------------|----------------------|----------|
| 5 850 SEC ADMINISTRATION         | 6,382  | 6.69%                 | \$1,090             | \$0           | \$1,090                  | \$0                  | \$1,090  |
| 6 1790 DES DEPT OF ENTERPRISE S\ | 89,004 | 93.31%                | 15,207              | 0             | 15,207                   | 0                    | 15,207   |
| Subtotal                         | 95,386 | 100.00%               | 16,297              | 0             | 16,297                   | 0                    | 16,297   |
| Direct Bills                     |        |                       |                     |               | 0                        |                      | 0        |
| Total                            |        |                       |                     |               | \$16,297                 |                      | \$16,297 |

Basis Units: Square feet occupied

MGT Consulting Group Page 33 of 80

### Capitol Court Allocations

Dept:1 BUILDING DEPRECIATION

| Department                         | Units  | Allocation<br>Percent | First<br>Allocation | Direct Billed | Department<br>Allocation | Second<br>Allocation | Total    |
|------------------------------------|--------|-----------------------|---------------------|---------------|--------------------------|----------------------|----------|
| 2 1050 OFM ADMINISTRATION          | 699    | 1.92%                 | \$1,728             | \$0           | \$1,728                  | \$0                  | \$1,728  |
| 6 1790 DES DEPT OF ENTERPRISE S\   | 5,378  | 14.79%                | 13,292              | 0             | 13,292                   | 0                    | 13,292   |
| 24 500 CJC COMM ON JUDICIAL CONDI  | 5,175  | 14.23%                | 12,791              | 0             | 12,791                   | 0                    | 12,791   |
| 35 860 INA INDIAN AFFAIRS          | 1,312  | 3.61%                 | 3,243               | 0             | 3,243                    | 0                    | 3,243    |
| 36 870 APA ASIAN PACIFIC AMER AFF! | 863    | 2.37%                 | 2,133               | 0             | 2,133                    | 0                    | 2,133    |
| 40 990 COS CMTE ON SALARIES ELEC   | 666    | 1.83%                 | 1,646               | 0             | 1,646                    | 0                    | 1,646    |
| 42 1010 CFC                        | 5,158  | 14.18%                | 12,749              | 0             | 12,749                   | 0                    | 12,749   |
| 70 1180 CHA CMSN HISPANIC AFFAIRS  | 863    | 2.37%                 | 2,133               | 0             | 2,133                    | 0                    | 2,133    |
| 71 1190 CAA CMSN AFRICAN-AMERICA   | 863    | 2.37%                 | 2,133               | 0             | 2,133                    | 0                    | 2,133    |
| 78 1420 BTA BOARD OF TAX APPEALS   | 4,670  | 12.84%                | 11,542              | 0             | 11,542                   | 0                    | 11,542   |
| 137 3550 DAHP ARCH & HIST PRESERV/ | 9,336  | 25.67%                | 23,075              | 0             | 23,075                   | 0                    | 23,075   |
| 166 4780 PSP PUGET SOUND PARTNER   | 1,382  | 3.80%                 | 3,416               | 0             | 3,416                    | 0                    | 3,416    |
| Subtotal                           | 36,365 | 100.00%               | 89,880              | 0             | 89,880                   | 0                    | 89,880   |
| Direct Bills                       |        |                       |                     |               | 0                        |                      | 0        |
| Total                              |        |                       |                     |               | \$89,880                 |                      | \$89,880 |

Basis Units: Square feet occupied

MGT Consulting Group Page 34 of 80

### Power House Allocations

**Dept:1 BUILDING DEPRECIATION** 

| Department                          | Units     | Allocation<br>Percent | First<br>Allocation | Direct Billed | Department<br>Allocation | Second<br>Allocation | Total     |
|-------------------------------------|-----------|-----------------------|---------------------|---------------|--------------------------|----------------------|-----------|
| 2 1050 OFM ADMINISTRATION           | 41,707    | 4.08%                 | \$4,484             | \$0           | \$4,484                  | \$0                  | \$4,484   |
| 4 900 STATE TREASURER               | 10,715    | 1.05%                 | 1,152               | 0             | 1,152                    | 0                    | 1,152     |
| 5 850 SEC ADMINISTRATION            | 58,550    | 5.72%                 | 6,295               | 0             | 6,295                    | 0                    | 6,295     |
| 6 1790 DES DEPT OF ENTERPRISE S\    | 27,203    | 2.66%                 | 2,925               | 0             | 2,925                    | 0                    | 2,925     |
| 12 110 REP HOUSE OF REPRESENTAT     | 123,898   | 12.11%                | 13,321              | 0             | 13,321                   | 0                    | 13,321    |
| 13 120 SEN SENATE                   | 134,617   | 13.16%                | 14,474              | 0             | 14,474                   | 0                    | 14,474    |
| 18 370 OLSS LEGISLATIVE SUPPT SVC   | 8,843     | 0.86%                 | 951                 | 0             | 951                      | 0                    | 951       |
| 19 380 JLS JOINT LEGISLATIVE SYS CN | 8,822     | 0.86%                 | 949                 | 0             | 949                      | 0                    | 949       |
| 20 400 SLC STATUTE LAW CMTE         | 12,347    | 1.21%                 | 1,328               | 0             | 1,328                    | 0                    | 1,328     |
| 21 450 SUP SUPREME COURT            | 33,940    | 3.32%                 | 3,649               | 0             | 3,649                    | 0                    | 3,649     |
| 22 460 LAW STATE LAW LIBRARY        | 15,418    | 1.51%                 | 1,658               | 0             | 1,658                    | 0                    | 1,658     |
| 25 550 AOC ADMIN OFFICE OF COURT:   | 4,251     | 0.42%                 | 457                 | 0             | 457                      | 0                    | 457       |
| 28 750 GOV GOVERNOR                 | 17,257    | 1.69%                 | 1,855               | 0             | 1,855                    | 0                    | 1,855     |
| 30 800 LTG LIEUTENANT GOVERNOR      | 8,874     | 0.87%                 | 954                 | 0             | 954                      | 0                    | 954       |
| 39 950 SAO STATE AUDITOR            | 6,412     | 0.63%                 | 689                 | 0             | 689                      | 0                    | 689       |
| 41 1000 ATG ATTORNEY GENERAL        | 72,639    | 7.10%                 | 7,810               | 0             | 7,810                    | 0                    | 7,810     |
| 83 1600 INS INSURANCE COMMISSION    | 6,989     | 0.68%                 | 751                 | 0             | 751                      | 0                    | 751       |
| 84 1630 CTS CONSOLIDATED TECH SV    | 292       | 0.03%                 | 31                  | 0             | 31                       | 0                    | 31        |
| 111 2250 WSP STATE PATROL           | 520       | 0.05%                 | 56                  | 0             | 56                       | 0                    | 56        |
| 115 2400 DOL LICENSING              | 104,161   | 10.18%                | 11,199              | 0             | 11,199                   | 0                    | 11,199    |
| 120 3000 DSHS SOCIAL & HEALTH SVCS  | 161,291   | 15.77%                | 17,341              | 0             | 17,341                   | 0                    | 17,341    |
| 125 3070 DEPT OF CHILDREN, YOUTH, & | 66,042    | 6.46%                 | 7,101               | 0             | 7,101                    | 0                    | 7,101     |
| 127 3150 DSB SERVICES FOR THE BLIN  | 4,029     | 0.39%                 | 433                 | 0             | 433                      | 0                    | 433       |
| 132 3500 SPI SUPT OF PUBLIC INSTRUC | 1,539     | 0.15%                 | 165                 | 0             | 165                      | 0                    | 165       |
| 169 5400 ESD EMPLOYMENT SECURITY    | 92,619    | 9.05%                 | 9,958               | 0             | 9,958                    | 0                    | 9,958     |
| Subtotal                            | 1,022,975 | 100.00%               | 109,987             | 0             | 109,987                  | 0                    | 109,987   |
| Direct Bills                        |           |                       |                     |               | 0                        |                      | 0         |
| Total                               |           |                       |                     |               | \$109,987                |                      | \$109,987 |

Basis Units: Square feet occupied in building served

MGT Consulting Group Page 35 of 80

### Single Use Bldgs Allocations

### **Dept:1 BUILDING DEPRECIATION**

| Department                          | Units        | Allocation<br>Percent | First<br>Allocation | Direct Billed | Department<br>Allocation | Second<br>Allocation | Total       |
|-------------------------------------|--------------|-----------------------|---------------------|---------------|--------------------------|----------------------|-------------|
| 5 850 SEC ADMINISTRATION            | 227,985.62   | 11.02%                | \$227,986           | \$0           | \$227,986                | \$0                  | \$227,986   |
| 12 110 REP HOUSE OF REPRESENTAT     | 389,866.56   | 18.84%                | 389,867             | 0             | 389,867                  | 0                    | 389,867     |
| 13 120 SEN SENATE                   | 1,075,239.42 | 51.96%                | 1,075,240           | 0             | 1,075,240                | 0                    | 1,075,240   |
| 132 3500 SPI SUPT OF PUBLIC INSTRUC | 351,858.00   | 17.00%                | 351,858             | 0             | 351,858                  | 0                    | 351,858     |
| 174 OTHER                           | 24,364.44    | 1.18%                 | 24,364              | 0             | 24,364                   | 0                    | 24,364      |
| Subtotal                            | 2,069,314.04 | 100.00%               | 2,069,315           | 0             | 2,069,315                | 0                    | 2,069,315   |
| Direct Bills                        |              |                       |                     |               | 0                        |                      | 0           |
| Total                               |              |                       |                     |               | \$2,069,315              |                      | \$2,069,315 |

Basis Units: Depreciation of buildings occupied

MGT Consulting Group Page 36 of 80

### **Capitol Campus Allocations**

Dept:1 BUILDING DEPRECIATION

|                                      |           |         | Allocation |     | Allocation | Allocation |           |
|--------------------------------------|-----------|---------|------------|-----|------------|------------|-----------|
| 2 1050 OFM ADMINISTRATION            | 41,707    | 2.51%   | \$3,265    | \$0 | \$3,265    | \$0        | \$3,265   |
| 4 900 STATE TREASURER                | 10,715    | 0.65%   | 839        | 0   | 839        | 0          | 839       |
| 5 850 SEC ADMINISTRATION             | 58,550    | 3.53%   | 4,583      | 0   | 4,583      | 0          | 4,583     |
| 6 1790 DES DEPT OF ENTERPRISE S\     | 27,203    | 1.64%   | 2,129      | 0   | 2,129      | 0          | 2,129     |
| 12 110 REP HOUSE OF REPRESENTAT      | 123,898   | 7.46%   | 9,699      | 0   | 9,699      | 0          | 9,699     |
| 13 120 SEN SENATE                    | 134,617   | 8.11%   | 10,538     | 0   | 10,538     | 0          | 10,538    |
| 18 370 OLSS LEGISLATIVE SUPPT SVC    | 8,843     | 0.53%   | 692        | 0   | 692        | 0          | 692       |
| 19 380 JLS JOINT LEGISLATIVE SYS CN  | 8,822     | 0.53%   | 691        | 0   | 691        | 0          | 691       |
| 20 400 SLC STATUTE LAW CMTE          | 12,347    | 0.74%   | 967        | 0   | 967        | 0          | 967       |
| 21 450 SUP SUPREME COURT             | 33,940    | 2.04%   | 2,657      | 0   | 2,657      | 0          | 2,657     |
| 22 460 LAW STATE LAW LIBRARY         | 15,418    | 0.93%   | 1,207      | 0   | 1,207      | 0          | 1,207     |
| 25 550 AOC ADMIN OFFICE OF COURTS    | 4,251     | 0.26%   | 333        | 0   | 333        | 0          | 333       |
| 28 750 GOV GOVERNOR                  | 17,257    | 1.04%   | 1,351      | 0   | 1,351      | 0          | 1,351     |
| 30 800 LTG LIEUTENANT GOVERNOR       | 8,874     | 0.53%   | 695        | 0   | 695        | 0          | 695       |
| 39 950 SAO STATE AUDITOR             | 6,412     | 0.39%   | 502        | 0   | 502        | 0          | 502       |
| 41 1000 ATG ATTORNEY GENERAL         | 72,639    | 4.38%   | 5,686      | 0   | 5,686      | 0          | 5,686     |
| 83 1600 INS INSURANCE COMMISSION     | 6,989     | 0.42%   | 547        | 0   | 547        | 0          | 547       |
| 84 1630 CTS CONSOLIDATED TECH SV     | 292       | 0.02%   | 23         | 0   | 23         | 0          | 23        |
| 111 2250 WSP STATE PATROL            | 520       | 0.03%   | 41         | 0   | 41         | 0          | 41        |
| 115 2400 DOL LICENSING               | 104,161   | 6.28%   | 8,154      | 0   | 8,154      | 0          | 8,154     |
| 120 3000 DSHS SOCIAL & HEALTH SVCS   | 161,291   | 9.72%   | 12,626     | 0   | 12,626     | 0          | 12,626    |
| 125 3070 DEPT OF CHILDREN, YOUTH, &  | 66,042    | 3.98%   | 5,170      | 0   | 5,170      | 0          | 5,170     |
| 127 3150 DSB SERVICES FOR THE BLIN   | 8,473     | 0.51%   | 663        | 0   | 663        | 0          | 663       |
| 132 3500 SPI SUPT OF PUBLIC INSTRUC  | 99,339    | 5.98%   | 7,776      | 0   | 7,776      | 0          | 7,776     |
| 151 4050 DOT TRANSPORTATION          | 182,993   | 11.02%  | 14,325     | 0   | 14,325     | 0          | 14,325    |
| 161 4670 RCFB REC & CONSERV FUND     | 11,770    | 0.71%   | 921        | 0   | 921        | 0          | 921       |
| 165 4770 DFW DEPT OF FISH & FILDLIFE | 140,169   | 8.44%   | 10,972     | 0   | 10,972     | 0          | 10,972    |
| 167 4900 DNR DEPT OF NAT RESOURCE    | 151,800   | 9.15%   | 11,883     | 0   | 11,883     | 0          | 11,883    |
| 168 4950 AGR DEPT OF AGRICULTURE     | 47,947    | 2.89%   | 3,753      | 0   | 3,753      | 0          | 3,753     |
| 169 5400 ESD EMPLOYMENT SECURITY     | 92,619    | 5.58%   | 7,250      | 0   | 7,250      | 0          | 7,250     |
| Subtotal                             | 1,659,898 | 100.00% | 129,937    | 0   | 129,937    | 0          | 129,937   |
| Direct Bills                         |           |         |            |     | 0          |            | 0         |
| Total -                              |           |         |            |     | \$129,937  |            | \$129,937 |

Basis Units: Square feet occupied on Capitol Campus

MGT Consulting Group Page 37 of 80

### Helen Sommers Allocations

**Dept:1 BUILDING DEPRECIATION** 

| Department                         | Units   | Allocation<br>Percent | First<br>Allocation | Direct Billed | Department<br>Allocation | Second<br>Allocation | Total     |
|------------------------------------|---------|-----------------------|---------------------|---------------|--------------------------|----------------------|-----------|
| 2 1050 OFM ADMINISTRATION          | 24,879  | 12.40%                | \$55,729            | \$0           | \$55,729                 | \$0                  | \$55,729  |
| 4 900 STATE TREASURER              | 12,915  | 6.44%                 | 28,930              | 0             | 28,930                   | 0                    | 28,930    |
| 6 1790 DES DEPT OF ENTERPRISE S\   | 300     | 0.15%                 | 672                 | 0             | 672                      | 0                    | 672       |
| 15 140 JLARC JOINT LEG AUDIT & RVW | 8,887   | 4.43%                 | 19,907              | 0             | 19,907                   | 0                    | 19,907    |
| 16 200 LEAP LEG EVAL & ACCOUNT PF  | 4,243   | 2.12%                 | 9,504               | 0             | 9,504                    | 0                    | 9,504     |
| 18 370 OLSS LEGISLATIVE SUPPT SVC  | 11,969  | 5.97%                 | 26,811              | 0             | 26,811                   | 0                    | 26,811    |
| 111 2250 WSP STATE PATROL          | 137,399 | 68.50%                | 307,774             | 0             | 307,774                  | 0                    | 307,774   |
| Subtotal                           | 200,592 | 100.00%               | 449,327             | 0             | 449,327                  | 0                    | 449,327   |
| Direct Bills                       |         |                       |                     |               | 0                        |                      | 0         |
| Total                              |         |                       |                     |               | \$449,327                |                      | \$449,327 |

Basis Units: Square feet occupied

MGT Consulting Group Page 38 of 80

**Allocation Summary** 

Dept:1 BUILDING DEPRECIATION

| Department                           | OB2     | Legislative | Pritchard | Justice | Gen Admin | Insurance | Hwy & Lic | Natural Resc | Transport | Tumwater<br>Mod |
|--------------------------------------|---------|-------------|-----------|---------|-----------|-----------|-----------|--------------|-----------|-----------------|
| 2 1050 OFM ADMINISTRATION            | \$0     | \$0         | \$0       | \$0     | \$0       | \$92,694  | \$0       | \$0          | \$0       | \$0             |
| 4 900 STATE TREASURER                | 0       | 375,806     | 0         | 0       | 0         | 0         | 0         | 0            | 0         | 0               |
| 5 850 SEC ADMINISTRATION             | 0       | 373,526     | 0         | 0       | 0         | 0         | 0         | 0            | 0         | 1,090           |
| 6 1790 DES DEPT OF ENTERPRISE S\     | 97,116  | 242,599     | 0         | 0       | 0         | 0         | 0         | 0            | 0         | 15,207          |
| 12 110 REP HOUSE OF REPRESENTAT      | 0       | 1,588,942   | 0         | 0       | 0         | 0         | 0         | 0            | 0         | 0               |
| 13 120 SEN SENATE                    | 0       | 1,238,213   | 0         | 0       | 0         | 0         | 0         | 0            | 0         | 0               |
| 15 140 JLARC JOINT LEG AUDIT & RVW   | 0       | 0           | 0         | 0       | 0         | 0         | 0         | 0            | 0         | 0               |
| 16 200 LEAP LEG EVAL & ACCOUNT PF    | 0       | 0           | 0         | 0       | 0         | 0         | 0         | 0            | 0         | 0               |
| 18 370 OLSS LEGISLATIVE SUPPT SVC    | 0       | 174,628     | 0         | 0       | 0         | 0         | 0         | 0            | 0         | 0               |
| 19 380 JLS JOINT LEGISLATIVE SYS CN  | 0       | 40,088      | 0         | 0       | 0         | 0         | 0         | 0            | 0         | 0               |
| 20 400 SLC STATUTE LAW CMTE          | 0       | 0           | 0         | 0       | 0         | 0         | 0         | 0            | 0         | 0               |
| 21 450 SUP SUPREME COURT             | 0       | 0           | 0         | 962,495 | 0         | 0         | 0         | 0            | 0         | 0               |
| 22 460 LAW STATE LAW LIBRARY         | 0       | 0           | 0         | 437,235 | 0         | 0         | 0         | 0            | 0         | 0               |
| 24 500 CJC COMM ON JUDICIAL CONDI    | 0       | 0           | 0         | 0       | 0         | 0         | 0         | 0            | 0         | 0               |
| 25 550 AOC ADMIN OFFICE OF COURT:    | 0       | 0           | 0         | 120,553 | 0         | 0         | 0         | 0            | 0         | 0               |
| 28 750 GOV GOVERNOR                  | 0       | 605,253     | 0         | 0       | 0         | 0         | 0         | 0            | 0         | 0               |
| 30 800 LTG LIEUTENANT GOVERNOR       | 0       | 311,237     | 0         | 0       | 0         | 0         | 0         | 0            | 0         | 0               |
| 35 860 INA INDIAN AFFAIRS            | 0       | 0           | 0         | 0       | 0         | 0         | 0         | 0            | 0         | 0               |
| 36 870 APA ASIAN PACIFIC AMER AFF!   | 0       | 0           | 0         | 0       | 0         | 0         | 0         | 0            | 0         | 0               |
| 39 950 SAO STATE AUDITOR             | 0       | 0           | 0         | 0       | 0         | 14,251    | 0         | 0            | 0         | 0               |
| 40 990 COS CMTE ON SALARIES ELEC     | 0       | 0           | 0         | 0       | 0         | 0         | 0         | 0            | 0         | 0               |
| 41 1000 ATG ATTORNEY GENERAL         | 0       | 0           | 0         | 0       | 0         | 0         | 725,125   | 0            | 0         | 0               |
| 42 1010 CFC                          | 0       | 0           | 0         | 0       | 0         | 0         | 0         | 0            | 0         | 0               |
| 70 1180 CHA CMSN HISPANIC AFFAIRS    | 0       | 0           | 0         | 0       | 0         | 0         | 0         | 0            | 0         | 0               |
| 71 1190 CAA CMSN AFRICAN-AMERICA     | 0       | 0           | 0         | 0       | 0         | 0         | 0         | 0            | 0         | 0               |
| 78 1420 BTA BOARD OF TAX APPEALS     | 0       | 0           | 0         | 0       | 0         | 0         | 0         | 0            | 0         | 0               |
| 83 1600 INS INSURANCE COMMISSION     | 0       | 0           | 0         | 0       | 0         | 15,533    | 0         | 0            | 0         | 0               |
| 84 1630 CTS CONSOLIDATED TECH SV     | 1,398   | 0           | 0         | 0       | 0         | 0         | 0         | 0            | 0         | 0               |
| 111 2250 WSP STATE PATROL            | 0       | 18,238      | 0         | 0       | 0         | 0         | 0         | 0            | 0         | 0               |
| 115 2400 DOL LICENSING               | 0       | 0           | 0         | 0       | 0         | 0         | 1,039,797 | 0            | 0         | 0               |
| 120 3000 DSHS SOCIAL & HEALTH SVCS   | 772,156 | 0           | 0         | 0       | 0         | 0         | 0         | 0            | 0         | 0               |
| 125 3070 DEPT OF CHILDREN, YOUTH, &  | 316,166 | 0           | 0         | 0       | 0         | 0         | 0         | 0            | 0         | 0               |
| 127 3150 DSB SERVICES FOR THE BLIN   | 12,303  | 20,728      | 0         | 0       | 0         | 0         | 8,665     | 19,518       | 9,164     | 0               |
| 132 3500 SPI SUPT OF PUBLIC INSTRUC  | 0       | 0           | 0         | 0       | 0         | 0         | 0         | 0            | 0         | 0               |
| 137 3550 DAHP ARCH & HIST PRESERV/   | 0       | 0           | 0         | 0       | 0         | 0         | 0         | 0            | 0         | 0               |
| 151 4050 DOT TRANSPORTATION          | 0       | 0           | 0         | 0       | 0         | 0         | 0         | 0            | 1,169,452 | 0               |
| 161 4670 RCFB REC & CONSERV FUND     | 0       | 0           | 0         | 0       | 0         | 0         | 0         | 76,320       | 0         | 0               |
| 165 4770 DFW DEPT OF FISH & FILDLIFE | 0       | 0           | 0         | 0       | 0         | 0         | 0         | 908,901      | 0         | 0               |
| 166 4780 PSP PUGET SOUND PARTNER     | 0       | 0           | 0         | 0       | 0         | 0         | 0         | 0            | 0         | 0               |
| 167 4900 DNR DEPT OF NAT RESOURCE    | 0       | 0           | 0         | 0       | 0         | 0         | 0         | 984,320      | 0         | 0               |
| 168 4950 AGR DEPT OF AGRICULTURE     | 0       | 0           | 0         | 0       | 0         | 0         | 0         | 310,904      | 0         | 0               |

MGT Consulting Group Page 39 of 80

FY 2021 Actual 7/12/2022

**Allocation Summary** 

# Dept:1 BUILDING DEPRECIATION

| Department                       | OB2         | Legislative | Pritchard | Justice     | Gen Admin | Insurance | Hwy & Lic   | Natural Resc | Transport   | Tumwater<br>Mod |
|----------------------------------|-------------|-------------|-----------|-------------|-----------|-----------|-------------|--------------|-------------|-----------------|
| 169 5400 ESD EMPLOYMENT SECURITY | \$0         | \$0         | \$0       | \$0         | \$0       | \$0       | \$0         | \$0          | \$0         | \$0             |
| 174 OTHER                        | 0           | 0           | 0         | 0           | 119,971   | 0         | 0           | 0            | 0           | 0               |
| Total                            | \$1,199,140 | \$4,989,259 | \$0       | \$1,520,283 | \$119,971 | \$122,478 | \$1,773,587 | \$2,299,962  | \$1,178,616 | \$16,297        |

MGT Consulting Group Page 40 of 80

Dept:1 BUILDING DEPRECIATION

# STATE OF WASHINGTON FY 2023 SWCAP

Allocation Summary

| Department                           | Capitol Court | Power House | Single Use<br>Bldgs | Capitol<br>Campus | Helen<br>Sommers | Total     |
|--------------------------------------|---------------|-------------|---------------------|-------------------|------------------|-----------|
| 2 1050 OFM ADMINISTRATION            | \$1,728       | \$4,484     | \$0                 | \$3,265           | \$55,729         | \$157,900 |
| 4 900 STATE TREASURER                | 0             | 1,152       | 0                   | 839               | 28,930           | 406,726   |
| 5 850 SEC ADMINISTRATION             | 0             | 6,295       | 227,986             | 4,583             | 0                | 613,481   |
| 6 1790 DES DEPT OF ENTERPRISE SY     | 13,292        | 2,925       | 0                   | 2,129             | 672              | 373,941   |
| 12 110 REP HOUSE OF REPRESENTAT      | . 0           | 13,321      | 389,867             | 9,699             | 0                | 2,001,829 |
| 13 120 SEN SENATE                    | 0             | 14,474      | 1,075,240           | 10,538            | 0                | 2,338,465 |
| 15 140 JLARC JOINT LEG AUDIT & RVV   | . 0           | 0           | 0                   | 0                 | 19,907           | 19,907    |
| 16 200 LEAP LEG EVAL & ACCOUNT PF    | . 0           | 0           | 0                   | 0                 | 9,504            | 9,504     |
| 18 370 OLSS LEGISLATIVE SUPPT SVC    | 0             | 951         | 0                   | 692               | 26,811           | 203,082   |
| 19 380 JLS JOINT LEGISLATIVE SYS CI  | 0             | 949         | 0                   | 691               | 0                | 41,727    |
| 20 400 SLC STATUTE LAW CMTE          | 0             | 1,328       | 0                   | 967               | 0                | 2,294     |
| 21 450 SUP SUPREME COURT             | 0             | 3,649       | 0                   | 2,657             | 0                | 968,801   |
| 22 460 LAW STATE LAW LIBRARY         | 0             | 1,658       | 0                   | 1,207             | 0                | 440,099   |
| 24 500 CJC COMM ON JUDICIAL COND     | 12,791        | 0           | 0                   | 0                 | 0                | 12,791    |
| 25 550 AOC ADMIN OFFICE OF COURT     |               | 457         | 0                   | 333               | 0                | 121,343   |
| 28 750 GOV GOVERNOR                  | 0             | 1,855       | 0                   | 1,351             | 0                | 608,459   |
| 30 800 LTG LIEUTENANT GOVERNOR       | 0             | 954         | 0                   | 695               | 0                | 312,886   |
| 35 860 INA INDIAN AFFAIRS            | 3,243         | 0           | 0                   | 0                 | 0                | 3,243     |
| 36 870 APA ASIAN PACIFIC AMER AFF    | 2,133         | 0           | 0                   | 0                 | 0                | 2,133     |
| 39 950 SAO STATE AUDITOR             | 0             |             | 0                   | 502               | 0                | 15,442    |
| 40 990 COS CMTE ON SALARIES ELEC     | 1,646         | 0           | 0                   | 0                 | 0                | 1,646     |
| 41 1000 ATG ATTORNEY GENERAL         | 0             | 7,810       | 0                   | 5,686             | 0                | 738,622   |
| 42 1010 CFC                          | 12,749        | 0           | 0                   | 0                 | 0                | 12,749    |
| 70 1180 CHA CMSN HISPANIC AFFAIRS    | ,             | 0           | 0                   | 0                 | 0                | 2,133     |
| 71 1190 CAA CMSN AFRICAN-AMERICA     |               | 0           | 0                   | 0                 | 0                | 2,133     |
| 78 1420 BTA BOARD OF TAX APPEALS     |               | 0           | 0                   | 0                 | 0                | 11,542    |
| 83 1600 INS INSURANCE COMMISSION     |               |             | 0                   | 547               | 0                | 16,832    |
| 84 1630 CTS CONSOLIDATED TECH SV     |               | 31          | 0                   | 23                | 0                | 1,452     |
| 111 2250 WSP STATE PATROL            | 0             | 56          | 0                   | 41                | 307,774          | 326,109   |
| 115 2400 DOL LICENSING               | 0             | 11,199      | 0                   | 8,154             | 0                | 1,059,149 |
| 120 3000 DSHS SOCIAL & HEALTH SVCS   |               | , -         | 0                   | 12,626            | 0                | 802,124   |
| 125 3070 DEPT OF CHILDREN, YOUTH, 8  |               | 7,101       | 0                   | 5,170             | 0                | 328,437   |
| 127 3150 DSB SERVICES FOR THE BLIN   |               | 433         | 0                   | 663               | 0                | 71,475    |
| 132 3500 SPI SUPT OF PUBLIC INSTRUC  |               |             | 351,858             | 7,776             | 0                | 359,800   |
| 137 3550 DAHP ARCH & HIST PRESERV    | ,             | 0           | 0                   | 0                 | 0                | 23,075    |
| 151 4050 DOT TRANSPORTATION          | 0             | 0           | 0                   | 14,325            | 0                | 1,183,776 |
| 161 4670 RCFB REC & CONSERV FUND     |               | 0           | 0                   | 921               | 0                | 77,242    |
| 165 4770 DFW DEPT OF FISH & FILDLIFE |               | 0           | 0                   | 10,972            | 0                | 919,873   |
| 166 4780 PSP PUGET SOUND PARTNER     | -, -          | 0           | 0                   | 0                 | 0                | 3,416     |
| 167 4900 DNR DEPT OF NAT RESOURCE    |               | 0           | 0                   | 11,883            | 0                | 996,203   |
| 168 4950 AGR DEPT OF AGRICULTURE     | 0             | 0           | 0                   | 3,753             | 0                | 314,657   |

MGT Consulting Group Page 41 of 80

FY 2021 Actual 7/12/2022

Allocation Summary

Dept:1 BUILDING DEPRECIATION

| Department                       | Capitol Court | Power House | Single Use<br>Bldgs | Capitol<br>Campus | Helen<br>Sommers | Total        |
|----------------------------------|---------------|-------------|---------------------|-------------------|------------------|--------------|
| 169 5400 ESD EMPLOYMENT SECURITY | \$0           | \$9,958     | \$0                 | \$7,250           | \$0              | \$17,208     |
| 174 OTHER                        | 0             | 0           | 24,364              | 0                 | 0                | 144,335      |
|                                  |               |             |                     |                   |                  |              |
| Total                            | \$89,880      | \$109,987   | \$2,069,315         | \$129,937         | \$449,327        | \$16,068,039 |

MGT Consulting Group Page 42 of 80

#### STATE OF WASHINGTON

# FY 2023 STATEWIDE COST ALLOCATION PLAN BASED ON EXPENDITURES AND DATA INCURRED DURING THE FISCAL YEAR ENDED JUNE 30, 2021

### OFFICE OF FINANCIAL MANAGEMENT - ADMINISTRATION NATURE AND EXTENT OF SERVICES

The Office of Financial Management (OFM) provides vital information, fiscal services, and policy support for state agencies. OFM is a central participant in budget development and planning, policy development, and fiscal administration for the executive branch; prepares the executive budget and monitors budget implementation; maintains state government's statewide accounting systems, central books of accounts, and financial databases, and provides accounting services to state agencies; oversees statewide personal service contracting activities; provides estimates of state and local population, monitors changes in the state economy and labor force, and conducts research on a variety of issues affecting the state budget and public policy; and provides a comprehensive risk management program for all state agencies.

The OFM Administration Program (010) is responsible for the oversight, supervision, coordination, and support of all activities and services provided by OFM. Program costs have been allocated to OFM programs on the total number of OFM full-time equivalent positions (FTEs), excluding Administration FTEs.

#### Changes from the 2020 SWCAP:

No methodology changes

#### A. Department Costs

#### Dept:2 1050 OFM ADMINISTRATION

| Description                     |    | Amount      | General<br>Admin | OFM Admin   |
|---------------------------------|----|-------------|------------------|-------------|
| Personnel Costs                 |    |             |                  | -           |
| Salaries                        | S1 | 956,500     | 0                | 956,500     |
| Salary % Split                  |    |             | .00%             | 100.00%     |
| Benefits                        | S  | 27,576      | 0                | 27,576      |
| Subtotal - Personnel Costs      |    | 984,076     | 0                | 984,076     |
| Services & Supplies Cost        |    |             |                  |             |
| Personal Service Contracts      | S  | 157,416     | 0                | 157,416     |
| Goods and Services              | S  | 464,633     | 0                | 464,633     |
| Travel                          | S  | 0           | 0                | 0           |
| Equipment < \$5000              | S  | (50)        | 0                | (50)        |
| Interagency Reimburements       | S  | (140,138)   | 0                | (140,138)   |
| *Adjust* Equipment Depreciation | S  | 3,373       | 0                | 3,373       |
| Equipment > \$5000              | D  | 0           | 0                | 0           |
| Subtotal - Services & Supplies  |    | 485,235     | 0                | 485,235     |
| Department Cost Total           |    | 1,469,311   | 0                | 1,469,311   |
| Adjustments to Cost             |    |             |                  |             |
| Equipment > \$5000              | D  | 0           | 0                | 0           |
| Subtotal - Adjustments          |    | 0           | 0                | 0           |
| Total Costs After Adjustments   |    | 1,469,311   | 0                | 1,469,311   |
| General Admin Distribution      |    |             | 0                | 0           |
| Grand Total                     |    | \$1,469,311 |                  | \$1,469,311 |

MGT Consulting Group Page 44 of 80

#### B. Incoming Costs - (Default Spread Salary%)

Dept:2 1050 OFM ADMINISTRATION

| Department                        | First<br>Incoming | Second<br>Incoming | OFM Admin   |
|-----------------------------------|-------------------|--------------------|-------------|
| 1 Insurance                       | \$92,694          | \$0                | \$92,694    |
| 1 Capitol Court                   | 1,728             | 0                  | 1,728       |
| 1 Power House                     | 4,484             | 0                  | 4,484       |
| 1 Capitol Campus                  | 3,265             | 0                  | 3,265       |
| 1 Helen Sommers                   | 55,729            | 0                  | 55,729      |
| Subtotal - BUILDING DEPRECIATION  | 157,900           | 0                  | 157,900     |
| 2 OFM Admin                       | 0                 | 29,435             | 29,435      |
| Subtotal - 1050 OFM ADMINISTRATIC | 0                 | 29,435             | 29,435      |
| 3 Results Washington              | 0                 | 57                 | 57          |
| 3 OFM Asst                        | 0                 | 148,405            | 148,405     |
| Subtotal - OFM MANAGEMENT & PRO   | 0                 | 148,462            | 148,462     |
| 4 Cash Mgmt                       | 0                 | 5,547              | 5,547       |
| Subtotal - 900 STATE TREASURER    | 0                 | 5,547              | 5,547       |
| Total Incoming                    | 157,900           | 183,443            | 341,343     |
| C. Total Allocated                |                   | \$1,810,654        | \$1,810,654 |
| =                                 |                   |                    | 100.00%     |

MGT Consulting Group Page 45 of 80

#### **OFM Admin Allocations**

#### Dept:2 1050 OFM ADMINISTRATION

| Department                    | Units  | Allocation<br>Percent | First<br>Allocation | Direct Billed | Department<br>Allocation | Second<br>Allocation | Total       |
|-------------------------------|--------|-----------------------|---------------------|---------------|--------------------------|----------------------|-------------|
| 2 1050 OFM ADMINISTRATION     | 7.80   | 1.81%                 | \$29,435            | \$0           | \$29,435                 | \$0                  | \$29,435    |
| 3 OFM MANAGEMENT & PRODUCTIVI | 40.20  | 9.32%                 | 151,702             | 0             | 151,702                  | 17,417               | 169,119     |
| 52 OFM LABOR FUND 436         | 28.00  | 6.49%                 | 105,663             | 0             | 105,663                  | 12,131               | 117,794     |
| 54 OFM SPECIAL PROJECTS       | 8.30   | 1.92%                 | 31,322              | 0             | 31,322                   | 3,596                | 34,918      |
| 56 OFM MOTOR VEHICLE          | 3.90   | 0.90%                 | 14,717              | 0             | 14,717                   | 1,690                | 16,407      |
| 61 OFM CENTRAL SERVICES 468   | 68.30  | 15.84%                | 257,742             | 0             | 257,742                  | 29,592               | 287,334     |
| 62 1050 OFM OTHER             | 237.50 | 55.08%                | 896,249             | 0             | 896,249                  | 102,900              | 999,149     |
| 66 OFM PERSONNEL FUND 415     | 37.20  | 8.63%                 | 140,381             | 0             | 140,381                  | 16,117               | 156,498     |
| Subtotal                      | 431.20 | 100.00%               | 1,627,211           | 0             | 1,627,211                | 183,443              | 1,810,654   |
| Direct Bills                  |        |                       |                     |               | 0                        |                      | 0           |
| Total                         |        |                       |                     |               | \$1,627,211              |                      | \$1,810,654 |

Basis Units: FTEs of OFM divisions

MGT Consulting Group Page 46 of 80

#### Allocation Summary Dept: 2 1050 OFM ADMINISTRATION

| Department                    | OFM Admin   | Total       |
|-------------------------------|-------------|-------------|
|                               |             |             |
| 2 1050 OFM ADMINISTRATION     | \$29,435    | \$29,435    |
| 3 OFM MANAGEMENT & PRODUCTIVI | 169,119     | 169,119     |
| 52 OFM LABOR FUND 436         | 117,794     | 117,794     |
| 54 OFM SPECIAL PROJECTS       | 34,918      | 34,918      |
| 56 OFM MOTOR VEHICLE          | 16,407      | 16,407      |
| 61 OFM CENTRAL SERVICES 468   | 287,334     | 287,334     |
| 62 1050 OFM OTHER             | 999,149     | 999,149     |
| 66 OFM PERSONNEL FUND 415     | 156,498     | 156,498     |
|                               |             |             |
| Total                         | \$1,810,654 | \$1,810,654 |

MGT Consulting Group Page 47 of 80

#### STATE OF WASHINGTON

# FY 2023 STATEWIDE COST ALLOCATION PLAN BASED ON EXPENDITURES AND DATA INCURRED DURING

#### THE FISCAL YEAR ENDED JUNE 30, 2021

### OFFICE OF FINANCIAL MANAGEMENT – MANAGEMENT AND PRODUCTIVITY NATURE AND EXTENT OF SERVICES

The OFM Management and Productivity Program (080) provides human resource and management improvement activities, including policy guidance on statewide labor relations issues. Principal objectives of the Program are to increase productivity and efficiency in state government.

Costs of the Program have been identified and allocated as follows:

- Results Washington Costs associated the with the Results Washington (formerly known as Government Management, Accountability, and Performance (GMAP)) programs which provide human resource and management improvement activities (Subprogram 04) to state agencies have been allocated on the total number of state full-time equivalent positions (FTEs).
- OFM Asst Costs associated with oversight and assistance provides within OFM (Subprogram 01) have been allocated to OFM programs have been allocated to OFM full-time equivalent positions (FTEs). Inter-agency reimbursements have been deducted from the allocations to OFM offices that were charged for services.

#### Changes from the 2020 SWCAP:

No methodology changes.

#### A. Department Costs

#### **Dept:3 OFM MANAGEMENT & PRODUCTIVITY**

| Description                    |    | Amount      | General<br>Admin | Results<br>Washington | OFM Asst    |
|--------------------------------|----|-------------|------------------|-----------------------|-------------|
| Personnel Costs                |    |             |                  |                       |             |
| Salaries                       | S1 | 3,545,642   | 0                | 913,923               | 2,631,719   |
| Salary % Split                 |    |             | .00%             | 25.78%                | 74.22%      |
| Benefits                       | Р  | 1,274,978   | 0                | 303,331               | 971,647     |
| Subtotal - Personnel Costs     |    | 4,820,620   | 0                | 1,217,254             | 3,603,366   |
| Services & Supplies Cost       |    |             |                  |                       |             |
| Personal Services Contracts    | Р  | 100,970     | 0                | 375                   | 100,595     |
| Goods and Services             | Р  | 4,560,527   | 0                | 228,164               | 4,332,363   |
| Travel                         | Р  | 7,394       | 0                | 0                     | 7,394       |
| Equipment < \$5,000            | Р  | 112,714     | 0                | 168                   | 112,546     |
| Grants, Benefits & Client Svcs | D  | 255         | 0                | 0                     | 0           |
| Interagency Reimbursements     | Р  | (625,533)   | 0                | (585,455)             | (40,078)    |
| Intra-Agency Reimbursements    | D  | (4,556,527) | 0                | 0                     | 0           |
| Subtotal - Services & Supplies |    | (400,200)   | 0                | (356,748)             | 4,512,820   |
| Department Cost Total          |    | 4,420,420   | 0                | 860,506               | 8,116,186   |
| Adjustments to Cost            |    |             |                  |                       |             |
| Grants, Benefits & Client Svcs | D  | (255)       | 0                | 0                     | 0           |
| Intra-Agency Reimbursements    | D  | 4,556,527   | 0                | 0                     | 0           |
| Subtotal - Adjustments         |    | 4,556,272   | 0                | 0                     | 0           |
| Total Costs After Adjustments  |    | 8,976,692   | 0                | 860,506               | 8,116,186   |
| General Admin Distribution     |    |             | 0                | 0                     | 0           |
| Grand Total                    |    | \$8,976,692 |                  | \$860,506             | \$8,116,186 |

MGT Consulting Group Page 49 of 80

#### B. Incoming Costs - (Default Spread Salary%)

#### **Dept:3 OFM MANAGEMENT & PRODUCTIVITY**

| Department                        | First<br>Incoming | Second<br>Incoming | Results<br>Washington | OFM Asst    |
|-----------------------------------|-------------------|--------------------|-----------------------|-------------|
| 2 OFM Admin *                     | \$151,702         | \$17,417           | \$71,081              | \$98,038    |
| Subtotal - 1050 OFM ADMINISTRATIC | 151,702           | 17,417             | 71,081                | 98,038      |
| 3 Results Washington              | 0                 | 295                | 76                    | 219         |
| 3 OFM Asst                        | 0                 | 764,856            | 197,149               | 567,707     |
| Subtotal - OFM MANAGEMENT & PR(   | 0                 | 765,151            | 197,225               | 567,926     |
| Total Incoming                    | 151,702           | 782,568            | 268,306               | 665,964     |
| C. Total Allocated                |                   | \$9,910,962        | \$1,128,812           | \$8,782,150 |
| <del>-</del>                      |                   |                    | 11.39%                | 88.61%      |

MGT Consulting Group Page 50 of 80

#### Results Washington Allocations

#### **Dept:3 OFM MANAGEMENT & PRODUCTIVITY**

| Department                          | Units    | Allocation<br>Percent | First<br>Allocation | Direct Billed | Department<br>Allocation | Second<br>Allocation | Total  |
|-------------------------------------|----------|-----------------------|---------------------|---------------|--------------------------|----------------------|--------|
| 2 1050 OFM ADMINISTRATION           | 7.80     | 0.01%                 | \$57                | \$0           | \$57                     | \$0                  | \$57   |
| 3 OFM MANAGEMENT & PRODUCTIVI       | 40.20    | 0.03%                 | 295                 | 0             | 295                      | 0                    | 295    |
| 4 900 STATE TREASURER               | 57.90    | 0.05%                 | 425                 | 0             | 425                      | 94                   | 519    |
| 5 850 SEC ADMINISTRATION            | 258.80   | 0.21%                 | 1,899               | 0             | 1,899                    | 420                  | 2,319  |
| 6 1790 DES DEPT OF ENTERPRISE S\    | 689.80   | 0.55%                 | 5,060               | 0             | 5,060                    | 1,120                | 6,181  |
| 10 091 REDISTRICTING COMMISSION     | 2.50     | 0.00%                 | 18                  | 0             | 18                       | 4                    | 22     |
| 12 110 REP HOUSE OF REPRESENTAT     | 355.20   | 0.28%                 | 2,606               | 0             | 2,606                    | 577                  | 3,183  |
| 13 120 SEN SENATE                   | 263.80   | 0.21%                 | 1,935               | 0             | 1,935                    | 428                  | 2,364  |
| 14 130 JTC JOINT TRANSPORT COMMI    | 3.20     | 0.00%                 | 23                  | 0             | 23                       | 5                    | 29     |
| 15 140 JLARC JOINT LEG AUDIT & RVW  | 24.40    | 0.02%                 | 179                 | 0             | 179                      | 40                   | 219    |
| 16 200 LEAP LEG EVAL & ACCOUNT PF   | 10.00    | 0.01%                 | 73                  | 0             | 73                       | 16                   | 90     |
| 17 350 OSA OFFICE OF STATE ACTUAF   | 17.00    | 0.01%                 | 125                 | 0             | 125                      | 28                   | 152    |
| 18 370 OLSS LEGISLATIVE SUPPT SVC   | 33.20    | 0.03%                 | 244                 | 0             | 244                      | 54                   | 297    |
| 19 380 JLS JOINT LEGISLATIVE SYS CN | 60.00    | 0.05%                 | 440                 | 0             | 440                      | 97                   | 538    |
| 20 400 SLC STATUTE LAW CMTE         | 41.60    | 0.03%                 | 305                 | 0             | 305                      | 68                   | 373    |
| 21 450 SUP SUPREME COURT            | 62.80    | 0.05%                 | 461                 | 0             | 461                      | 102                  | 563    |
| 22 460 LAW STATE LAW LIBRARY        | 8.10     | 0.01%                 | 59                  | 0             | 59                       | 13                   | 73     |
| 23 480 COA COURT OF APPEALS         | 132.70   | 0.11%                 | 973                 | 0             | 973                      | 216                  | 1,189  |
| 24 500 CJC COMM ON JUDICIAL CONDI   | 7.10     | 0.01%                 | 52                  | 0             | 52                       | 12                   | 64     |
| 25 550 AOC ADMIN OFFICE OF COURT:   | 450.70   | 0.36%                 | 3,306               | 0             | 3,306                    | 732                  | 4,038  |
| 26 560 OPD PUBLIC DEFENSE           | 20.40    | 0.02%                 | 150                 | 0             | 150                      | 33                   | 183    |
| 27 570 OCLA CIVIL LEGAL AID         | 4.30     | 0.00%                 | 32                  | 0             | 32                       | 7                    | 39     |
| 28 750 GOV GOVERNOR                 | 68.30    | 0.05%                 | 501                 | 0             | 501                      | 111                  | 612    |
| 30 800 LTG LIEUTENANT GOVERNOR      | 6.60     | 0.01%                 | 48                  | 0             | 48                       | 11                   | 59     |
| 31 820 PDC PUBLIC DISCLOSURE COM    | 29.80    | 0.02%                 | 219                 | 0             | 219                      | 48                   | 267    |
| 35 860 INA INDIAN AFFAIRS           | 1.90     | 0.00%                 | 14                  | 0             | 14                       | 3                    | 17     |
| 36 870 APA ASIAN PACIFIC AMER AFF   | 2.70     | 0.00%                 | 20                  | 0             | 20                       | 4                    | 24     |
| 39 950 SAO STATE AUDITOR            | 397.10   | 0.32%                 | 2,913               | 0             | 2,913                    | 645                  | 3,558  |
| 40 990 COS CMTE ON SALARIES ELEC    | 1.10     | 0.00%                 | 8                   | 0             | 8                        | 2                    | 10     |
| 41 1000 ATG ATTORNEY GENERAL        | 1,413.10 | 1.12%                 | 10,366              | 0             | 10,366                   | 2,295                | 12,661 |
| 42 1010 CFC                         | 10.60    | 0.01%                 | 78                  | 0             | 78                       | 17                   | 95     |
| 43 1020 DFI FINANCIAL INSTITUTIONS  | 194.10   | 0.15%                 | 1,424               | 0             | 1,424                    | 315                  | 1,739  |
| 44 1030 COM COMMERCE                | 357.60   | 0.28%                 | 2,623               | 0             | 2,623                    | 581                  | 3,204  |
| 45 1040 ERFC ECON & REV FORECAST    | 4.90     | 0.00%                 | 36                  | 0             | 36                       | 8                    | 44     |
| 46 OFM BUDGET                       | 7.40     | 0.01%                 | 54                  | 0             | 54                       | 12                   | 66     |
| 48 OFM STATE POLICY                 | 23.60    | 0.02%                 | 173                 | 0             | 173                      | 38                   | 211    |
| 49 OFM FORECASTING                  | 18.80    | 0.01%                 | 138                 | 0             | 138                      | 31                   | 168    |
| 52 OFM LABOR FUND 436               | 28.00    | 0.02%                 | 205                 | 0             | 205                      | 45                   | 251    |
| 54 OFM SPECIAL PROJECTS             | 8.30     | 0.01%                 | 61                  | 0             | 61                       | 13                   | 74     |
| 56 OFM MOTOR VEHICLE                | 3.90     | 0.00%                 | 29                  | 0             | 29                       | 6                    | 35     |
| 61 OFM CENTRAL SERVICES 468         | 68.30    | 0.05%                 | 501                 | 0             | 501                      | 111                  | 612    |
| 62 1050 OFM OTHER                   | 187.70   | 0.15%                 | 1,377               | 0             | 1,377                    | 305                  | 1,682  |
| 64 1070 HCA HEALTH CARE AUTHORIT    | 1,339.20 | 1.06%                 | 9,824               | 0             | 9,824                    | 2,175                | 11,999 |

MGT Consulting Group Page 51 of 80

#### Results Washington Allocations

#### **Dept:3 OFM MANAGEMENT & PRODUCTIVITY**

|     | Department                      | Units     | Allocation<br>Percent | First<br>Allocation | Direct Billed | Department<br>Allocation | Second<br>Allocation | Total   |
|-----|---------------------------------|-----------|-----------------------|---------------------|---------------|--------------------------|----------------------|---------|
| 65  | 1100 OAH ADMINISTRATIVE HEARIN  | 209.60    | 0.17%                 | \$1,538             | \$0           | \$1,538                  | \$340                | \$1,878 |
| 66  | OFM PERSONNEL FUND 415          | 37.20     | 0.03%                 | 273                 | 0             | 273                      | 60                   | 333     |
| 68  | 1160 LOT STATE LOTTERY CMSN     | 117.80    | 0.09%                 | 864                 | 0             | 864                      | 191                  | 1,055   |
| 69  | 1170 GMB GAMBLING CMSN          | 102.20    | 0.08%                 | 750                 | 0             | 750                      | 166                  | 916     |
| 70  | 1180 CHA CMSN HISPANIC AFFAIRS  | 2.90      | 0.00%                 | 21                  | 0             | 21                       | 5                    | 26      |
| 71  | 1190 CAA CMSN AFRICAN-AMERICA   | 2.00      | 0.00%                 | 15                  | 0             | 15                       | 3                    | 18      |
| 72  | 1200 HUM HUMAN RIGHTS CMSN      | 24.50     | 0.02%                 | 180                 | 0             | 180                      | 40                   | 220     |
| 73  | 1240 DRS RETIREMENT SYSTEMS     | 244.20    | 0.19%                 | 1,791               | 0             | 1,791                    | 397                  | 2,188   |
| 74  | 1260 SIB INVESTMENT BOARD       | 107.90    | 0.09%                 | 792                 | 0             | 792                      | 175                  | 967     |
| 77  | 1400 DOR DEPT OF REVENUE        | 1,148.30  | 0.91%                 | 8,424               | 0             | 8,424                    | 1,865                | 10,289  |
| 78  | 1420 BTA BOARD OF TAX APPEALS   | 14.50     | 0.01%                 | 106                 | 0             | 106                      | 24                   | 130     |
| 80  | 1470 OMWBE MINORITY & WOMENS    | 24.50     | 0.02%                 | 180                 | 0             | 180                      | 40                   | 220     |
| 81  | 1480 HFC HOUSING FINANCE CMSN   | 3.00      | 0.00%                 | 22                  | 0             | 22                       | 5                    | 27      |
| 83  | 1600 INS INSURANCE COMMISSION   | 245.40    | 0.19%                 | 1,800               | 0             | 1,800                    | 399                  | 2,199   |
| 84  | 1630 CTS CONSOLIDATED TECH SV   | 276.90    | 0.22%                 | 2,031               | 0             | 2,031                    | 450                  | 2,481   |
| 85  | 1650 ACB BOARD OF ACCOUNTANC    | 9.80      | 0.01%                 | 72                  | 0             | 72                       | 16                   | 88      |
| 86  | 1660 BD OF REG ENGINEER/SURVE   | 8.20      | 0.01%                 | 60                  | 0             | 60                       | 13                   | 73      |
| 105 | 1850 HRC HORSE RACING COMMIS    | 9.90      | 0.01%                 | 73                  | 0             | 73                       | 16                   | 89      |
| 106 | 1900 IND BD OF INDUST INSURANCI | 140.00    | 0.11%                 | 1,027               | 0             | 1,027                    | 227                  | 1,254   |
| 107 | 1950 LCB LIQUOR CONTROL BOARE   | 327.60    | 0.26%                 | 2,403               | 0             | 2,403                    | 532                  | 2,935   |
| 108 | 2050 BPC BOARD OF PILOTAGE CO   | 3.30      | 0.00%                 | 24                  | 0             | 24                       | 5                    | 30      |
| 109 | 2150 UTC UTILITIES & TRANSPORT  | 150.00    | 0.12%                 | 1,100               | 0             | 1,100                    | 244                  | 1,344   |
|     | 2200 BVFFRO VD OF VOLUNTEER F   | 3.00      | 0.00%                 | 22                  | 0             | 22                       | 5                    | 27      |
|     | 2250 WSP STATE PATROL           | 2,312.50  | 1.84%                 | 16,964              | 0             | 16,964                   | 3,756                | 20,720  |
|     | 2270 CJT CRIMINAL JUSTICE TRAIN | 58.30     | 0.05%                 | 428                 | 0             | 428                      | 95                   | 522     |
|     | 2280 STS TRAFFIC SAFETY CMSN    | 21.20     | 0.02%                 | 156                 | 0             | 156                      | 34                   | 190     |
|     | 2350 L&I LABOR & INDUSTRIES     | 3,066.90  | 2.43%                 | 22,499              | 0             | 22,499                   | 4,981                | 27,480  |
|     | 2400 DOL LICENSING              | 1,273.80  | 1.01%                 | 9,345               | 0             | 9,345                    | 2,069                | 11,413  |
|     | 2450 MIL MILITARY               | 343.80    | 0.27%                 | 2,522               | 0             | 2,522                    | 558                  | 3,080   |
|     | 2750 PERC PUBLIC EMP RELTNS CN  | 28.20     | 0.02%                 | 207                 | 0             | 207                      | 46                   | 253     |
|     | 3000 DSHS SOCIAL & HEALTH SVCS  | 15,823.50 | 12.56%                | 116,081             | 0             | 116,081                  | 25,699               | 141,780 |
|     | 3030 DOH HEALTH                 | 2,254.90  | 1.79%                 | 16,542              | 0             | 16,542                   | 3,662                | 20,204  |
|     | 3050 DVA VETERANS AFFAIRS       | 845.60    | 0.67%                 | 6,203               | 0             | 6,203                    | 1,373                | 7,577   |
|     | 3070 DEPT OF CHILDREN, YOUTH, & | 4,314.20  | 3.42%                 | 31,649              | 0             | 31,649                   | 7,007                | 38,656  |
|     | 3100 DOC CORRECTIONS            | 9,168.70  | 7.28%                 | 67,261              | 0             | 67,261                   | 14,891               | 82,152  |
|     | 3150 DSB SERVICES FOR THE BLIN  | 78.00     | 0.06%                 | 572                 | 0             | 572                      | 127                  | 699     |
|     | 3400 SAC STUDENT ACHIEVEMENT    | 105.60    | 0.08%                 | 775                 | 0             | 775                      | 172                  | 946     |
|     | 3410 LEOFF RETIREMENT BD        | 7.00      | 0.01%                 | 51                  | 0             | 51                       | 11                   | 63      |
|     | 3500 SPI SUPT OF PUBLIC INSTRUC | 436.60    | 0.35%                 | 3,203               | 0             | 3,203                    | 709                  | 3,912   |
|     | 3510 SFB SCHOOL FOR BLIND       | 102.10    | 0.08%                 | 749                 | 0             | 749                      | 166                  | 915     |
|     | 3530 CDHL CHILD DEAFNESS        | 122.80    | 0.10%                 | 901                 | 0             | 901                      | 199                  | 1,100   |
|     | 3540 WFTECB WORKFORCE TRAIN     | 24.90     | 0.02%                 | 183                 | 0             | 183                      | 40                   | 223     |
|     | 3550 DAHP ARCH & HIST PRESERV   | 19.20     | 0.02%                 | 141                 | 0             | 141                      | 31                   | 172     |

MGT Consulting Group Page 52 of 80

#### Results Washington Allocations

#### **Dept:3 OFM MANAGEMENT & PRODUCTIVITY**

| Department                           | Units      | Allocation<br>Percent | First<br>Allocation | Direct Billed | Department<br>Allocation | Second<br>Allocation | Total       |
|--------------------------------------|------------|-----------------------|---------------------|---------------|--------------------------|----------------------|-------------|
| 141 3600 UW UNIV OF WASHINGTON       | 30,622.40  | 24.31%                | \$224,645           | \$0           | \$224,645                | \$49,734             | \$274,379   |
| 142 3650 WSU WASHINGTON STATE UN     | 7,183.30   | 5.70%                 | 52,696              | 0             | 52,696                   | 11,666               | 64,363      |
| 143 3700 EWU EASTERN WA UNIV         | 1,374.50   | 1.09%                 | 10,083              | 0             | 10,083                   | 2,232                | 12,316      |
| 144 3750 CWU CENTRAL WA UNIV         | 1,913.30   | 1.52%                 | 14,036              | 0             | 14,036                   | 3,107                | 17,143      |
| 145 3760 TESC EVERGREEN STATE CO     | 610.50     | 0.48%                 | 4,479               | 0             | 4,479                    | 992                  | 5,470       |
| 147 3800 WWU WESTERN WA UNIV         | 2,193.90   | 1.74%                 | 16,094              | 0             | 16,094                   | 3,563                | 19,657      |
| 148 3870 ART STATE ARTS COMMISSIO    | 18.60      | 0.01%                 | 136                 | 0             | 136                      | 30                   | 167         |
| 149 3900 WHS STATE HISTORICAL SOC    | 31.90      | 0.03%                 | 234                 | 0             | 234                      | 52                   | 286         |
| 150 3950 EWH EAST WA STATE HIST SC   | 24.00      | 0.02%                 | 176                 | 0             | 176                      | 39                   | 215         |
| 151 4050 DOT TRANSPORTATION          | 7,054.00   | 5.60%                 | 51,748              | 0             | 51,748                   | 11,456               | 63,204      |
| 152 4060 CRAB COUNTY ROAD ADMIN E    | 16.50      | 0.01%                 | 121                 | 0             | 121                      | 27                   | 148         |
| 153 4070 TIB TRANSPORT IMPROV BD     | 8.90       | 0.01%                 | 65                  | 0             | 65                       | 14                   | 80          |
| 155 4100 TRC                         | 7.30       | 0.01%                 | 54                  | 0             | 54                       | 12                   | 65          |
| 156 4110 FMSIB FREIGHT MOBILITY STF  | 2.30       | 0.00%                 | 17                  | 0             | 17                       | 4                    | 21          |
| 157 4600 CRG COLUMBIA RIVER GORGE    | 7.40       | 0.01%                 | 54                  | 0             | 54                       | 12                   | 66          |
| 158 4610 ECY ECOLOGY                 | 1,556.00   | 1.24%                 | 11,415              | 0             | 11,415                   | 2,527                | 13,942      |
| 159 4620 PLI POLLUTION LIABILITY INS | 17.40      | 0.01%                 | 128                 | 0             | 128                      | 28                   | 156         |
| 160 4650 PARKS & REC COMMISSION      | 709.40     | 0.56%                 | 5,204               | 0             | 5,204                    | 1,152                | 6,356       |
| 161 4670 RCFB REC & CONSERV FUND     | 60.40      | 0.05%                 | 443                 | 0             | 443                      | 98                   | 541         |
| 162 4680 EHO ENVIRON HEARINGS OFC    | 14.40      | 0.01%                 | 106                 | 0             | 106                      | 23                   | 129         |
| 163 4710 SCC STATE CONSERV COMM      | 22.60      | 0.02%                 | 166                 | 0             | 166                      | 37                   | 202         |
| 165 4770 DFW DEPT OF FISH & FILDLIFE | 1,850.00   | 1.47%                 | 13,572              | 0             | 13,572                   | 3,005                | 16,576      |
| 166 4780 PSP PUGET SOUND PARTNER     | 45.10      | 0.04%                 | 331                 | 0             | 331                      | 73                   | 404         |
| 167 4900 DNR DEPT OF NAT RESOURCE    | 1,862.50   | 1.48%                 | 13,663              | 0             | 13,663                   | 3,025                | 16,688      |
| 168 4950 AGR DEPT OF AGRICULTURE     | 791.10     | 0.63%                 | 5,803               | 0             | 5,803                    | 1,285                | 7,088       |
| 169 5400 ESD EMPLOYMENT SECURITY     | 2,650.10   | 2.10%                 | 19,441              | 0             | 19,441                   | 4,304                | 23,745      |
| 171 6990 CTCS                        | 14,998.50  | 11.90%                | 110,028             | 0             | 110,028                  | 24,359               | 134,388     |
| Subtotal                             | 125,991.30 | 100.00%               | 924,267             | 0             | 924,267                  | 204,545              | 1,128,812   |
| Direct Bills                         |            |                       |                     |               | 0                        |                      | 0           |
| Total _                              |            |                       |                     |               | \$924,267                |                      | \$1,128,812 |
| Basis Units: Total State FTEs        |            |                       |                     |               |                          |                      |             |

MGT Consulting Group Page 53 of 80

#### **OFM Asst Allocations**

#### **Dept:3 OFM MANAGEMENT & PRODUCTIVITY**

| Department                         | Units  | Allocation<br>Percent | First<br>Allocation | Direct Billed | Department<br>Allocation | Second<br>Allocation | Total       |
|------------------------------------|--------|-----------------------|---------------------|---------------|--------------------------|----------------------|-------------|
| 2 1050 OFM ADMINISTRATION          | 7.80   | 1.81%                 | \$148,405           | \$0           | \$148,405                | \$0                  | \$148,405   |
| 3 OFM MANAGEMENT & PRODUCTIVI      | 40.20  | 9.32%                 | 764,856             | 0             | 764,856                  | 0                    | 764,856     |
| 52 OFM LABOR FUND 436              | 28.00  | 6.49%                 | 532,736             | (678,763)     | (146,027)                | 42,235               | (103,792)   |
| 54 OFM SPECIAL PROJECTS            | 8.30   | 1.92%                 | 157,918             | (42,928)      | 114,990                  | 12,520               | 127,510     |
| 56 OFM MOTOR VEHICLE               | 3.90   | 0.90%                 | 74,202              | 0             | 74,202                   | 5,883                | 80,085      |
| 60 OFM HIGHER EDUCATION 455        | 0.00   | 0.00%                 | 0                   | (748,500)     | (748,500)                | 0                    | (748,500)   |
| 61 OFM CENTRAL SERVICES 468        | 68.30  | 15.84%                | 1,299,494           | 0             | 1,299,494                | 103,024              | 1,402,519   |
| 62 1050 OFM OTHER                  | 237.50 | 55.08%                | 4,518,739           | (2,823,221)   | 1,695,518                | 358,247              | 2,053,765   |
| 66 OFM PERSONNEL FUND 415          | 37.20  | 8.63%                 | 707,777             | (60,140)      | 647,637                  | 56,113               | 703,750     |
| Subtotal                           | 431.20 | 100.00%               | 8,204,127           | (4,353,552)   | 3,850,575                | 578,023              | 4,428,598   |
| Direct Bills                       |        |                       |                     |               | 4,353,552                |                      | 4,353,552   |
| Total                              |        |                       |                     |               | \$8,204,127              |                      | \$8,782,150 |
| Basis Units: FTEs of OFM divisions |        |                       |                     |               |                          |                      |             |

MGT Consulting Group Page 54 of 80

#### Allocation Summary Dept:3 OFM MANAGEMENT & PRODUCTIVITY

| Department                          | Results<br>Washington | OFM Asst    | Total       |
|-------------------------------------|-----------------------|-------------|-------------|
| 0 Direct Billed                     | \$0                   | \$4,353,552 | \$4,353,552 |
| 2 1050 OFM ADMINISTRATION           | 57                    | 148,405     | 148,462     |
| 3 OFM MANAGEMENT & PRODUCTIVI       | 295                   | 764,856     | 765,151     |
| 4 900 STATE TREASURER               | 519                   | 0           | 519         |
| 5 850 SEC ADMINISTRATION            | 2,319                 | 0           | 2,319       |
| 6 1790 DES DEPT OF ENTERPRISE S\    | 6,181                 | 0           | 6,181       |
| 10 091 REDISTRICTING COMMISSION     | 22                    | 0           | 22          |
| 12 110 REP HOUSE OF REPRESENTAT     | 3,183                 | 0           | 3,183       |
| 13 120 SEN SENATE                   | 2,364                 | 0           | 2,364       |
| 14 130 JTC JOINT TRANSPORT COMMI    | 29                    | 0           | 29          |
| 15 140 JLARC JOINT LEG AUDIT & RVW  | 219                   | 0           | 219         |
| 16 200 LEAP LEG EVAL & ACCOUNT PF   | 90                    | 0           | 90          |
| 17 350 OSA OFFICE OF STATE ACTUAF   | 152                   | 0           | 152         |
| 18 370 OLSS LEGISLATIVE SUPPT SVC   | 297                   | 0           | 297         |
| 19 380 JLS JOINT LEGISLATIVE SYS CN | 538                   | 0           | 538         |
| 20 400 SLC STATUTE LAW CMTE         | 373                   | 0           | 373         |
| 21 450 SUP SUPREME COURT            | 563                   | 0           | 563         |
| 22 460 LAW STATE LAW LIBRARY        | 73                    | 0           | 73          |
| 23 480 COA COURT OF APPEALS         | 1,189                 | 0           | 1,189       |
| 24 500 CJC COMM ON JUDICIAL CONDI   | 64                    | 0           | 64          |
| 25 550 AOC ADMIN OFFICE OF COURTS   | 4,038                 | 0           | 4,038       |
| 26 560 OPD PUBLIC DEFENSE           | 183                   | 0           | 183         |
| 27 570 OCLA CIVIL LEGAL AID         | 39                    | 0           | 39          |
| 28 750 GOV GOVERNOR                 | 612                   | 0           | 612         |
| 30 800 LTG LIEUTENANT GOVERNOR      | 59                    | 0           | 59          |
| 31 820 PDC PUBLIC DISCLOSURE COM    | 267                   | 0           | 267         |
| 35 860 INA INDIAN AFFAIRS           | 17                    | 0           | 17          |
| 36 870 APA ASIAN PACIFIC AMER AFF!  | 24                    | 0           | 24          |
| 39 950 SAO STATE AUDITOR            | 3,558                 | 0           | 3,558       |
| 40 990 COS CMTE ON SALARIES ELEC    | 10                    | 0           | 10          |
| 41 1000 ATG ATTORNEY GENERAL        | 12,661                | 0           | 12,661      |
| 42 1010 CFC                         | 95                    | 0           | 95          |
| 43 1020 DFI FINANCIAL INSTITUTIONS  | 1,739                 | 0           | 1,739       |
| 44 1030 COM COMMERCE                | 3,204                 | 0           | 3,204       |
| 45 1040 ERFC ECON & REV FORECAST    | 44                    | 0           | 44          |
| 46 OFM BUDGET                       | 66                    | 0           | 66          |
| 48 OFM STATE POLICY                 | 211                   | 0           | 211         |
| 49 OFM FORECASTING                  | 168                   | 0           | 168         |
| 52 OFM LABOR FUND 436               | 251                   | (103,792)   | (103,541)   |
| 54 OFM SPECIAL PROJECTS             | 74                    | 127,510     | 127,584     |
| 56 OFM MOTOR VEHICLE                | 35                    | 80,085      | 80,120      |

MGT Consulting Group Page 55 of 80

#### Allocation Summary Dept:3 OFM MANAGEMENT & PRODUCTIVITY

| Department                                                             | Results<br>Washington | OFM Asst    | Total       |
|------------------------------------------------------------------------|-----------------------|-------------|-------------|
| 60 OFM HIGHER EDUCATION 455                                            | \$0                   | \$(748,500) | \$(748,500) |
| 61 OFM CENTRAL SERVICES 468                                            | 612                   | 1,402,519   | 1,403,131   |
| 62 1050 OFM OTHER                                                      | 1,682                 | 2,053,765   | 2,055,447   |
| 64 1070 HCA HEALTH CARE AUTHORIT                                       | 11,999                | 0           | 11,999      |
| 65 1100 OAH ADMINISTRATIVE HEARIN                                      | 1,878                 | 0           | 1,878       |
| 66 OFM PERSONNEL FUND 415                                              | 333                   | 703,750     | 704,083     |
| 68 1160 LOT STATE LOTTERY CMSN                                         | 1,055                 | 0           | 1,055       |
| 69 1170 GMB GAMBLING CMSN                                              | 916                   | 0           | 916         |
| 70 1180 CHA CMSN HISPANIC AFFAIRS                                      | 26                    | 0           | 26          |
| 71 1190 CAA CMSN AFRICAN-AMERICA                                       | 18                    | 0           | 18          |
| 72 1200 HUM HUMAN RIGHTS CMSN                                          | 220                   | 0           | 220         |
| 73 1240 DRS RETIREMENT SYSTEMS                                         | 2,188                 | 0           | 2,188       |
| 74 1260 SIB INVESTMENT BOARD                                           | 967                   | 0           | 967         |
| 77 1400 DOR DEPT OF REVENUE                                            | 10,289                | 0           | 10,289      |
| 78 1420 BTA BOARD OF TAX APPEALS                                       | 130                   | 0           | 130         |
| 80 1470 OMWBE MINORITY & WOMENS                                        | 220                   | 0           | 220         |
| 81 1480 HFC HOUSING FINANCE CMSN                                       | 27                    | 0           | 27          |
| 83 1600 INS INSURANCE COMMISSION                                       | 2,199                 | 0           | 2,199       |
| 84 1630 CTS CONSOLIDATED TECH SV                                       | 2,481                 | 0           | 2,481       |
| 85 1650 ACB BOARD OF ACCOUNTANC                                        | 88                    | 0           | 88          |
| 86 1660 BD OF REG ENGINEER/SURVE                                       | 73                    | 0           | 73          |
| 105 1850 HRC HORSE RACING COMMIS:                                      | 89                    | 0           | 89          |
| 106 1900 IND BD OF INDUST INSURANCI                                    | 1,254                 | 0           | 1,254       |
| 107 1950 LCB LIQUOR CONTROL BOARE                                      | 2,935                 | 0           | 2,935       |
| 108 2050 BPC BOARD OF PILOTAGE CO                                      | 30                    | 0           | 30          |
| 109 2150 UTC UTILITIES & TRANSPORT                                     | 1,344                 | 0           | 1,344       |
| 110 2200 BVFFRO VD OF VOLUNTEER F                                      | 27                    | 0           | 27          |
| 111 2250 WSP STATE PATROL                                              | 20,720                | 0           | 20,720      |
| 112 2270 CJT CRIMINAL JUSTICE TRAIN                                    | 522                   | 0           | 522         |
| 113 2280 STS TRAFFIC SAFETY CMSN                                       | 190                   | 0           | 190         |
| 114 2350 L&I LABOR & INDUSTRIES                                        | 27,480                | 0           | 27,480      |
| 115 2400 DOL LICENSING                                                 | 11,413                | 0           | 11,413      |
| 116 2450 MIL MILITARY                                                  | 3,080                 | 0           | 3,080       |
| 118 2750 PERC PUBLIC EMP RELTNS CN                                     | 253                   | 0           | 253         |
| 120 3000 DSHS SOCIAL & HEALTH SVCS                                     | 141,780               | 0           | 141,780     |
| 122 3030 DOH HEALTH                                                    | 20,204                | 0           | 20,204      |
| 124 3050 DVA VETERANS AFFAIRS                                          | 7,577                 | 0           | 7,577       |
| 125 3070 DEPT OF CHILDREN, YOUTH, &                                    | 38,656                | 0           | 38,656      |
| 126 3100 DOC CORRECTIONS                                               | 82,152                | 0           | 82,152      |
| 127 3150 DSB SERVICES FOR THE BLIN<br>129 3400 SAC STUDENT ACHIEVEMENT | 699<br>946            | 0<br>0      | 699<br>946  |
| 123 3400 SAC STUDENT ACHIEVENIENT                                      | 940                   | U           | 940         |

MGT Consulting Group Page 56 of 80

Allocation Summary

#### Dept:3 OFM MANAGEMENT & PRODUCTIVITY

| Department                                        | Results<br>Washington | OFM Asst    | Total       |
|---------------------------------------------------|-----------------------|-------------|-------------|
| 130 3410 LEOFF RETIREMENT BD                      | \$63                  | \$0         | \$63        |
| 132 3500 SPI SUPT OF PUBLIC INSTRUC               | 3,912                 | 0           | 3,912       |
| 133 3510 SFB SCHOOL FOR BLIND                     | 915                   | 0           | 915         |
| 135 3530 CDHL CHILD DEAFNESS                      | 1,100                 | 0           | 1,100       |
| 136 3540 WFTECB WORKFORCE TRAIN                   | 223                   | 0           | 223         |
| 137 3550 DAHP ARCH & HIST PRESERVA                | 172                   | 0           | 172         |
| 141 3600 UW UNIV OF WASHINGTON                    | 274,379               | 0           | 274,379     |
| 142 3650 WSU WASHINGTON STATE UN                  | 64,363                | 0           | 64,363      |
| 143 3700 EWU EASTERN WA UNIV                      | 12,316                | 0           | 12,316      |
| 144 3750 CWU CENTRAL WA UNIV                      | 17,143                | 0           | 17,143      |
| 145 3760 TESC EVERGREEN STATE COI                 | 5,470                 | 0           | 5,470       |
| 147 3800 WWU WESTERN WA UNIV                      | 19,657                | 0           | 19,657      |
| 148 3870 ART STATE ARTS COMMISSIO                 | 167                   | 0           | 167         |
| 149 3900 WHS STATE HISTORICAL SOC                 | 286                   | 0           | 286         |
| 150 3950 EWH EAST WA STATE HIST SC                | 215                   | 0           | 215         |
| 151 4050 DOT TRANSPORTATION                       | 63,204                | 0           | 63,204      |
| 152 4060 CRAB COUNTY ROAD ADMIN E                 | 148                   | 0           | 148         |
| 153 4070 TIB TRANSPORT IMPROV BD                  | 80                    | 0           | 80          |
| 155 4100 TRC                                      | 65                    | 0           | 65          |
| 156 4110 FMSIB FREIGHT MOBILITY STF               | 21                    | 0           | 21          |
| 157 4600 CRG COLUMBIA RIVER GORGE                 | 66                    | 0           | 66          |
| 158 4610 ECY ECOLOGY                              | 13,942                | 0           | 13,942      |
| 159 4620 PLI POLLUTION LIABILITY INS              | 156                   | 0           | 156         |
| 160 4650 PARKS & REC COMMISSION                   | 6,356                 | 0           | 6,356       |
| 161 4670 RCFB REC & CONSERV FUND                  | 541                   | 0           | 541         |
| 162 4680 EHO ENVIRON HEARINGS OFC                 | 129                   | 0           | 129         |
| 163 4710 SCC STATE CONSERV COMM                   | 202                   | 0           | 202         |
| 165 4770 DFW DEPT OF FISH & FILDLIFE              | 16,576                | 0           | 16,576      |
| 166 4780 PSP PUGET SOUND PARTNER                  | 404                   | 0           | 404         |
| 167 4900 DNR DEPT OF NAT RESOURCE                 | 16,688                | 0           | 16,688      |
| 168 4950 AGR DEPT OF AGRICULTURE                  | 7,088                 | 0           | 7,088       |
| 169 5400 ESD EMPLOYMENT SECURITY<br>171 6990 CTCS | 23,745<br>134,388     | 0           | 23,745      |
| 171 0990 C1C2                                     | 134,388               | Ü           | 134,388     |
| Total                                             | \$1,128,812           | \$8,782,150 | \$9,910,962 |
| -                                                 |                       |             |             |

MGT Consulting Group Page 57 of 80

#### STATE OF WASHINGTON

# FY 2023 STATEWIDE COST ALLOCATION PLAN BASED ON EXPENDITURES AND DATA INCURRED DURING THE FISCAL YEAR ENDED JUNE 30, 2021

### THE OFFICE OF THE STATE TREASURER NATURE AND EXTENT OF SERVICES

The Office of the State Treasurer (OST) is responsible for receiving, disbursing, and keeping all monies of the State; and managing and safeguarding state funds. Duties of OST include managing the cash flow of all state accounts; managing the investments of the State's operating cash in short-term, interest bearing accounts; issuing and managing the State's debit with bond sales; and providing guidance on the management of long-term debt and investments. OST costs have been identified and allocated as follows:

- General Administration Costs associated with the staff responsible for the oversight, coordination, and support of all OST activities (Program 10) and
  the Information Services staff assigned to Technical Services (Subprogram 432), Lan Administration (Subprogram 433), Applications Development
  (Subprogram 434), Production Support (Subprogram 435) and IS Administration (Subprogram 436) have been allocated to the other Office activities
  based on the salary costs of assigned staff. Fifty percent of the costs associated with the State Treasurer have been included.
- Cash Management Costs associated with receiving, disbursing, and keeping all monies of the State; and managing and safeguarding state funds have been allocated on the number of warrants and electronic fund transfers (EFT) processed during the fiscal year. Due to the extra level of effort required, warrants have been weighted at 2.
- Treasurer 50% Fifty of the costs associated with the State Treasurer have been allocated 100% to Other. Direct costs have been deducted. Therefore, only indirect costs have been allocated.
- PDPC Costs associated with the Public Deposit Protection Commission (PDPC) have been allocated 100% to Other. Direct costs have been deducted. Therefore, only indirect costs have been allocated.
- Other Cost associated with the managing the bond program and long-term investment program have been allocated 100% to OST Other. Direct costs have been deducted. Therefore, only indirect costs have been allocated.

#### Changes from the 2020 SWCAP:

• No methodology changes.

#### A. Department Costs

#### Dept:4 900 STATE TREASURER

| Description                        |    | Amount       | General<br>Admin | Cash Mgmt   | Treasurer<br>50% | PDPC      | Treasurer<br>Other |
|------------------------------------|----|--------------|------------------|-------------|------------------|-----------|--------------------|
| Personnel Costs                    |    |              |                  |             |                  |           |                    |
| Salaries                           | S1 | 5,279,528    | 1,996,692        | 1,392,247   | 76,808           | 77,866    | 1,735,914          |
| Salary % Split                     |    |              | 37.82%           | 26.37%      | 1.45%            | 1.47%     | 32.88%             |
| Benefits                           | Р  | 1,763,941    | 663,652          | 481,184     | 25,661           | 26,698    | 566,746            |
| Subtotal - Personnel Costs         |    | 7,043,468    | 2,660,343        | 1,873,431   | 102,469          | 104,564   | 2,302,660          |
| Services & Supplies Cost           |    |              |                  |             |                  |           |                    |
| Personal Service Contracts         | S  | 76,400       | 28,894           | 20,147      | 1,111            | 1,127     | 25,120             |
| Goods and Services                 | S  | 2,137,061    | 808,226          | 563,558     | 31,091           | 31,519    | 702,668            |
| Travel                             | S  | 4,452        | 1,684            | 1,174       | 65               | 66        | 1,464              |
| Equipment < \$5,000                | S  | 12,449       | 4,708            | 3,283       | 181              | 184       | 4,093              |
| Equipment > \$5,000                | D  | 0            | 0                | 0           | 0                | 0         | 0                  |
| Interagency Reimbursements         | S  | (963,414)    | (364,358)        | (254,059)   | (14,016)         | (14,209)  | (316,772)          |
| Grants, Benefits & Client Services | D  | 43,576,888   | 0                | 0           | 0                | 0         | 0                  |
| * Adjust* Equipment Depreciation   | S  | 25,116       | 9,499            | 6,623       | 365              | 370       | 8,258              |
| *Adjust* Deduct Direct Costs       | Р  | (2,972,379)  | 0                | 0           | (121,266)        | (123,620) | (2,727,493)        |
| Subtotal - Services & Supplies     |    | 41,896,573   | 488,653          | 340,726     | (102,469)        | (104,564) | (2,302,660)        |
| Department Cost Total              |    | 48,940,041   | 3,148,996        | 2,214,158   | (0)              | 0         | (0)                |
| Adjustments to Cost                |    |              |                  |             |                  |           |                    |
| Equipment > \$5,000                | D  | 0            | 0                | 0           | 0                | 0         | 0                  |
| Grants, Benefits & Client Services | D  | (43,576,888) | 0                | 0           | 0                | 0         | 0                  |
| Subtotal - Adjustments             |    | (43,576,888) | 0                | 0           | 0                | 0         | 0                  |
| Total Costs After Adjustments      |    | 5,363,153    | 3,148,996        | 2,214,158   | (0)              | 0         | (0)                |
| General Admin Distribution         |    |              | (3,148,996)      | 1,335,486   | 73,677           | 74,691    | 1,665,142          |
| Grand Total                        |    | \$5,363,153  |                  | \$3,549,643 | \$73,677         | \$74,691  | \$1,665,142        |

MGT Consulting Group Page 59 of 80

#### B. Incoming Costs - (Default Spread Salary%)

#### Dept:4 900 STATE TREASURER

| Department                       | First<br>Incoming | Second<br>Incoming | Cash Mgmt   | Treasurer<br>50% | PDPC     | Treasurer<br>Other |
|----------------------------------|-------------------|--------------------|-------------|------------------|----------|--------------------|
| 1 Legislative                    | \$375,806         | \$0                | \$159,379   | \$8,793          | \$8,914  | \$198,721          |
| 1 Power House                    | 1,152             | 0                  | 489         | 27               | 27       | 609                |
| 1 Capitol Campus                 | 839               | 0                  | 356         | 20               | 20       | 444                |
| 1 Helen Sommers                  | 28,930            | 0                  | 12,269      | 677              | 686      | 15,298             |
| Subtotal - BUILDING DEPRECIATION | 406,726           | 0                  | 172,492     | 9,516            | 9,647    | 215,071            |
| 3 Results Washington             | 425               | 94                 | 220         | 12               | 12       | 274                |
| Subtotal - OFM MANAGEMENT & PRO  | 425               | 94                 | 220         | 12               | 12       | 274                |
| 4 Cash Mgmt                      | 0                 | 10,854             | 4,603       | 254              | 257      | 5,740              |
| Subtotal - 900 STATE TREASURER   | 0                 | 10,854             | 4,603       | 254              | 257      | 5,740              |
| Total Incoming                   | 407,151           | 10,949             | 177,316     | 9,782            | 9,917    | 221,085            |
| C. Total Allocated               |                   | \$5,781,253        | \$3,726,959 | \$83,459         | \$84,608 | \$1,886,227        |
| =                                |                   |                    | 64.47%      | 1.44%            | 1.46%    | 32.63%             |

MGT Consulting Group Page 60 of 80

Cash Mgmt Allocations

#### Dept:4 900 STATE TREASURER

| Department                          | Units     | Allocation<br>Percent | First<br>Allocation | Direct Billed | Department<br>Allocation | Second<br>Allocation | Total     |
|-------------------------------------|-----------|-----------------------|---------------------|---------------|--------------------------|----------------------|-----------|
| 2 1050 OFM ADMINISTRATION           | 13,031    | 0.15%                 | \$5,547             | \$0           | \$5,547                  | \$0                  | \$5,547   |
| 4 900 STATE TREASURER               | 25,501    | 0.29%                 | 10,854              | 0             | 10,854                   | 0                    | 10,854    |
| 5 850 SEC ADMINISTRATION            | 19,617    | 0.22%                 | 8,350               | 0             | 8,350                    | 10                   | 8,360     |
| 6 1790 DES DEPT OF ENTERPRISE S\    | 28,848    | 0.33%                 | 12,279              | 0             | 12,279                   | 15                   | 12,295    |
| 11 100 BRI                          | 249       | 0.00%                 | 106                 | 0             | 106                      | 0                    | 106       |
| 12 110 REP HOUSE OF REPRESENTAT     | 10,776    | 0.12%                 | 4,587               | 0             | 4,587                    | 6                    | 4,593     |
| 13 120 SEN SENATE                   | 8,560     | 0.10%                 | 3,644               | 0             | 3,644                    | 5                    | 3,648     |
| 14 130 JTC JOINT TRANSPORT COMMI    | 219       | 0.00%                 | 93                  | 0             | 93                       | 0                    | 93        |
| 15 140 JLARC JOINT LEG AUDIT & RVW  | 716       | 0.01%                 | 305                 | 0             | 305                      | 0                    | 305       |
| 16 200 LEAP LEG EVAL & ACCOUNT PF   | 332       | 0.00%                 | 141                 | 0             | 141                      | 0                    | 141       |
| 17 350 OSA OFFICE OF STATE ACTUAF   | 578       | 0.01%                 | 246                 | 0             | 246                      | 0                    | 246       |
| 18 370 OLSS LEGISLATIVE SUPPT SVC   | 1,375     | 0.02%                 | 585                 | 0             | 585                      | 1                    | 586       |
| 19 380 JLS JOINT LEGISLATIVE SYS CN | 2,374     | 0.03%                 | 1,010               | 0             | 1,010                    | 1                    | 1,012     |
| 20 400 SLC STATUTE LAW CMTE         | 1,262     | 0.01%                 | 537                 | 0             | 537                      | 1                    | 538       |
| 21 450 SUP SUPREME COURT            | 1,968     | 0.02%                 | 838                 | 0             | 838                      | 1                    | 839       |
| 22 460 LAW STATE LAW LIBRARY        | 421       | 0.00%                 | 179                 | 0             | 179                      | 0                    | 179       |
| 23 480 COA COURT OF APPEALS         | 4,268     | 0.05%                 | 1,817               | 0             | 1,817                    | 2                    | 1,819     |
| 24 500 CJC COMM ON JUDICIAL COND    | 399       | 0.00%                 | 170                 | 0             | 170                      | 0                    | 170       |
| 25 550 AOC ADMIN OFFICE OF COURT:   | 19,011    | 0.22%                 | 8,092               | 0             | 8,092                    | 10                   | 8,102     |
| 26 560 OPD PUBLIC DEFENSE           | 8,087     | 0.09%                 | 3,442               | 0             | 3,442                    | 4                    | 3,447     |
| 27 570 OCLA CIVIL LEGAL AID         | 1,327     | 0.02%                 | 565                 | 0             | 565                      | 1                    | 566       |
| 28 750 GOV GOVERNOR                 | 2,431     | 0.03%                 | 1,035               | 0             | 1,035                    | 1                    | 1,036     |
| 30 800 LTG LIEUTENANT GOVERNOR      | 266       | 0.00%                 | 113                 | 0             | 113                      | 0                    | 113       |
| 31 820 PDC PUBLIC DISCLOSURE COM    | 1,288     | 0.01%                 | 548                 | 0             | 548                      | 1                    | 549       |
| 35 860 INA INDIAN AFFAIRS           | 121       | 0.00%                 | 52                  | 0             | 52                       | 0                    | 52        |
| 36 870 APA ASIAN PACIFIC AMER AFF!  | 178       | 0.00%                 | 76                  | 0             | 76                       | 0                    | 76        |
| 38 910 RDC                          | 104       | 0.00%                 | 44                  | 0             | 44                       | 0                    | 44        |
| 39 950 SAO STATE AUDITOR            | 11,521    | 0.13%                 | 4,904               | 0             | 4,904                    | 6                    | 4,910     |
| 40 990 COS CMTE ON SALARIES ELEC    | 148       | 0.00%                 | 63                  | 0             | 63                       | 0                    | 63        |
| 41 1000 ATG ATTORNEY GENERAL        | 44,220    | 0.51%                 | 18,822              | 0             | 18,822                   | 24                   | 18,846    |
| 42 1010 CFC                         | 418       | 0.00%                 | 178                 | 0             | 178                      | 0                    | 178       |
| 43 1020 DFI FINANCIAL INSTITUTIONS  | 6,114     | 0.07%                 | 2,602               | 0             | 2,602                    | 3                    | 2,606     |
| 44 1030 COM COMMERCE                | 26,366    | 0.30%                 | 11,223              | 0             | 11,223                   | 14                   | 11,237    |
| 45 1040 ERFC ECON & REV FORECAST    | 209       | 0.00%                 | 89                  | 0             | 89                       | 0                    | 89        |
| 63 1060 EDA ECON DEVELOP AUTHOR     | 72        | 0.00%                 | 31                  | 0             | 31                       | 0                    | 31        |
| 64 1070 HCA HEALTH CARE AUTHORIT    | 308,620   | 3.53%                 | 131,364             | 0             | 131,364                  | 165                  | 131,528   |
| 65 1100 OAH ADMINISTRATIVE HEARIN   | 6,439     | 0.07%                 | 2,741               | 0             | 2,741                    | 3                    | 2,744     |
| 68 1160 LOT STATE LOTTERY CMSN      | 3,740     | 0.04%                 | 1,592               | 0             | 1,592                    | 2                    | 1,594     |
| 69 1170 GMB GAMBLING CMSN           | 4,730     | 0.05%                 | 2,013               | 0             | 2,013                    | 3                    | 2,016     |
| 70 1180 CHA CMSN HISPANIC AFFAIRS   | 267       | 0.00%                 | 114                 | 0             | 114                      | 0                    | 114       |
| 71 1190 CAA CMSN AFRICAN-AMERICA    | 143       | 0.00%                 | 61                  | 0             | 61                       | 0                    | 61        |
| 72 1200 HUM HUMAN RIGHTS CMSN       | 1,087     | 0.01%                 | 463                 | 0             | 463                      | 1                    | 463       |
| 73 1240 DRS RETIREMENT SYSTEMS      | 2,581,421 | 29.52%                | 1,098,779           | 0             | 1,098,779                | 1,377                | 1,100,155 |

MGT Consulting Group Page 61 of 80

Cash Mgmt Allocations

Dept:4 900 STATE TREASURER

| De                 | partment            | Units     | Allocation<br>Percent | First<br>Allocation | Direct Billed | Department<br>Allocation | Second<br>Allocation | Total   |
|--------------------|---------------------|-----------|-----------------------|---------------------|---------------|--------------------------|----------------------|---------|
| 74 1260 SIB INVES  | STMENT BOARD        | 3,171     | 0.04%                 | \$1,350             | \$0           | \$1,350                  | \$2                  | \$1,351 |
| 77 1400 DOR DEP    | T OF REVENUE        | 233,289   | 2.67%                 | 99,299              | 0             | 99,299                   | 124                  | 99,424  |
| 78 1420 BTA BOAI   | RD OF TAX APPEALS   | 614       | 0.01%                 | 261                 | 0             | 261                      | 0                    | 262     |
| 80 1470 OMWBE N    | MINORITY & WOMENS   | 843       | 0.01%                 | 359                 | 0             | 359                      | 0                    | 359     |
| 81 1480 HFC HOU    | SING FINANCE CMSN   | 1,980     | 0.02%                 | 843                 | 0             | 843                      | 1                    | 844     |
| 83 1600 INS INSUI  | RANCE COMMISSION    | 8,553     | 0.10%                 | 3,641               | 0             | 3,641                    | 5                    | 3,645   |
| 84 1630 CTS CON    | SOLIDATED TECH SV   | 9,796     | 0.11%                 | 4,170               | 0             | 4,170                    | 5                    | 4,175   |
| 85 1650 ACB BOA    | RD OF ACCOUNTANC    | 566       | 0.01%                 | 241                 | 0             | 241                      | 0                    | 241     |
| 86 1660 BD OF RE   | G ENGINEER/SURVE    | 425       | 0.00%                 | 181                 | 0             | 181                      | 0                    | 181     |
| 87 1670 FIC        |                     | 8         | 0.00%                 | 3                   | 0             | 3                        | 0                    | 3       |
| 105 1850 HRC HOR   | SE RACING COMMIS:   | 1,375     | 0.02%                 | 585                 | 0             | 585                      | 1                    | 586     |
| 106 1900 IND BD O  | F INDUST INSURANCI  | 5,394     | 0.06%                 | 2,296               | 0             | 2,296                    | 3                    | 2,299   |
| 107 1950 LCB LIQU  | OR CONTROL BOARE    | 15,139    | 0.17%                 | 6,444               | 0             | 6,444                    | 8                    | 6,452   |
| 108 2050 BPC BOA   | RD OF PILOTAGE CO   | 429       | 0.00%                 | 183                 | 0             | 183                      | 0                    | 183     |
| 109 2150 UTC UTIL  | ITIES & TRANSPORT   | 4,824     | 0.06%                 | 2,053               | 0             | 2,053                    | 3                    | 2,056   |
| 110 2200 BVFFRO    | VD OF VOLUNTEER F   | 75,702    | 0.87%                 | 32,222              | 0             | 32,222                   | 40                   | 32,263  |
| 111 2250 WSP STA   | TE PATROL           | 78,220    | 0.89%                 | 33,294              | 0             | 33,294                   | 42                   | 33,336  |
| 112 2270 CJT CRIM  | IINAL JUSTICE TRAIN | 4,809     | 0.05%                 | 2,047               | 0             | 2,047                    | 3                    | 2,050   |
| 113 2280 STS TRAF  | FIC SAFETY CMSN     | 2,117     | 0.02%                 | 901                 | 0             | 901                      | 1                    | 902     |
| 114 2350 L&I LABO  | R & INDUSTRIES      | 1,420,672 | 16.25%                | 604,707             | 0             | 604,707                  | 758                  | 605,465 |
| 115 2400 DOL LICE  | NSING               | 85,876    | 0.98%                 | 36,553              | 0             | 36,553                   | 46                   | 36,599  |
| 116 2450 MIL MILIT | ARY                 | 21,176    | 0.24%                 | 9,014               | 0             | 9,014                    | 11                   | 9,025   |
| 118 2750 PERC PU   | BLIC EMP RELTNS CN  | 1,047     | 0.01%                 | 446                 | 0             | 446                      | 1                    | 446     |
| 120 3000 DSHS SO   | CIAL & HEALTH SVCS  | 850,013   | 9.72%                 | 361,807             | 0             | 361,807                  | 453                  | 362,260 |
| 122 3030 DOH HEA   | LTH                 | 75,884    | 0.87%                 | 32,300              | 0             | 32,300                   | 40                   | 32,340  |
| 123 3040 TOBACCO   | SETTLEMENT AUTH     | 8         | 0.00%                 | 3                   | 0             | 3                        | 0                    | 3       |
| 124 3050 DVA VETI  | ERANS AFFAIRS       | 33,445    | 0.38%                 | 14,236              | 0             | 14,236                   | 18                   | 14,254  |
| 125 3070 DEPT OF   | CHILDREN, YOUTH, &  | 612,067   | 7.00%                 | 260,526             | 0             | 260,526                  | 326                  | 260,852 |
| 126 3100 DOC COF   | RECTIONS            | 267,701   | 3.06%                 | 113,947             | 0             | 113,947                  | 143                  | 114,089 |
| 127 3150 DSB SER   | VICES FOR THE BLIN  | 5,173     | 0.06%                 | 2,202               | 0             | 2,202                    | 3                    | 2,205   |
| 129 3400 SAC STUI  | DENT ACHIEVEMENT    | 26,960    | 0.31%                 | 11,475              | 0             | 11,475                   | 14                   | 11,490  |
| 130 3410 LEOFF RE  | ETIREMENT BD        | 368       | 0.00%                 | 157                 | 0             | 157                      | 0                    | 157     |
| 131 3460 WA HIGH   | ER EDUCATION FAC    | 12        | 0.00%                 | 5                   | 0             | 5                        | 0                    | 5       |
| 132 3500 SPI SUPT  | OF PUBLIC INSTRUC   | 22,733    | 0.26%                 | 9,676               | 0             | 9,676                    | 12                   | 9,688   |
| 133 3510 SFB SCH   | OOL FOR BLIND       | 4,289     | 0.05%                 | 1,826               | 0             | 1,826                    | 2                    | 1,828   |
| 135 3530 CDHL CH   | ILD DEAFNESS        | 5,225     | 0.06%                 | 2,224               | 0             | 2,224                    | 3                    | 2,227   |
| 136 3540 WFTECB    | WORKFORCE TRAIN     | 1,196     | 0.01%                 | 509                 | 0             | 509                      | 1                    | 510     |
| 137 3550 DAHP AR   | CH & HIST PRESERV/  | 796       | 0.01%                 | 339                 | 0             | 339                      | 0                    | 339     |
| 148 3870 ART STAT  | TE ARTS COMMISSIO   | 3,210     | 0.04%                 | 1,366               | 0             | 1,366                    | 2                    | 1,368   |
| 149 3900 WHS STA   | TE HISTORICAL SOC   | 1,934     | 0.02%                 | 823                 | 0             | 823                      | 1                    | 824     |
| 150 3950 EWH EAS   | T WA STATE HIST SC  | 1,866     | 0.02%                 | 794                 | 0             | 794                      | 1                    | 795     |
| 151 4050 DOT TRA   | NSPORTATION         | 235,083   | 2.69%                 | 100,063             | 0             | 100,063                  | 125                  | 100,188 |
| 152 4060 CRAB CO   | UNTY ROAD ADMIN E   | 895       | 0.01%                 | 381                 | 0             | 381                      | 0                    | 381     |

MGT Consulting Group Page 62 of 80

#### Cash Mgmt Allocations

Dept:4 900 STATE TREASURER

| Department                           | Units     | Allocation<br>Percent | First<br>Allocation | Direct Billed | Department<br>Allocation | Second<br>Allocation | Total       |
|--------------------------------------|-----------|-----------------------|---------------------|---------------|--------------------------|----------------------|-------------|
| 153 4070 TIB TRANSPORT IMPROV BD     | 1,375     | 0.02%                 | \$585               | \$0           | \$585                    | \$1                  | \$586       |
| 155 4100 TRC                         | 477       | 0.01%                 | 203                 | 0             | 203                      | 0                    | 203         |
| 156 4110 FMSIB FREIGHT MOBILITY STF  | 170       | 0.00%                 | 72                  | 0             | 72                       | 0                    | 72          |
| 157 4600 CRG COLUMBIA RIVER GORGE    | 578       | 0.01%                 | 246                 | 0             | 246                      | 0                    | 246         |
| 158 4610 ECY ECOLOGY                 | 60,156    | 0.69%                 | 25,605              | 0             | 25,605                   | 32                   | 25,637      |
| 159 4620 PLI POLLUTION LIABILITY INS | 1,182     | 0.01%                 | 503                 | 0             | 503                      | 1                    | 504         |
| 160 4650 PARKS & REC COMMISSION      | 30,787    | 0.35%                 | 13,104              | 0             | 13,104                   | 16                   | 13,121      |
| 161 4670 RCFB REC & CONSERV FUND     | 4,469     | 0.05%                 | 1,902               | 0             | 1,902                    | 2                    | 1,905       |
| 162 4680 EHO ENVIRON HEARINGS OFC    | 703       | 0.01%                 | 299                 | 0             | 299                      | 0                    | 300         |
| 163 4710 SCC STATE CONSERV COMM      | 2,345     | 0.03%                 | 998                 | 0             | 998                      | 1                    | 999         |
| 165 4770 DFW DEPT OF FISH & FILDLIFE | 69,089    | 0.79%                 | 29,408              | 0             | 29,408                   | 37                   | 29,444      |
| 166 4780 PSP PUGET SOUND PARTNER     | 1,832     | 0.02%                 | 780                 | 0             | 780                      | 1                    | 781         |
| 167 4900 DNR DEPT OF NAT RESOURCE    | 66,511    | 0.76%                 | 28,310              | 0             | 28,310                   | 35                   | 28,346      |
| 168 4950 AGR DEPT OF AGRICULTURE     | 32,113    | 0.37%                 | 13,669              | 0             | 13,669                   | 17                   | 13,686      |
| 169 5400 ESD EMPLOYMENT SECURITY     | 1,199,386 | 13.72%                | 510,517             | 0             | 510,517                  | 640                  | 511,157     |
| 170 5990 WHCFA WA HEALTH CARE FAC    | 148       | 0.00%                 | 63                  | 0             | 63                       | 0                    | 63          |
| 172 7070 SUNDRY CLAIMS               | 12        | 0.00%                 | 5                   | 0             | 5                        | 0                    | 5           |
| 173 7270 STADIUM & EXHIBITION CENTE  | 2         | 0.00%                 | 1                   | 0             | 1                        | 0                    | 1           |
| Subtotal                             | 8,745,040 | 100.00%               | 3,722,316           | 0             | 3,722,316                | 4,643                | 3,726,959   |
| Direct Bills                         |           |                       |                     |               | 0                        |                      | 0           |
|                                      |           |                       |                     |               | \$3,722,316              |                      | \$3,726,959 |

Basis Units: Number of warrants and EFTs processed

MGT Consulting Group Page 63 of 80

Treasurer 50% Allocations

Dept:4 900 STATE TREASURER

| Department                 | Units | Allocation<br>Percent | First<br>Allocation | Direct Billed | Department<br>Allocation | Second<br>Allocation | Total    |
|----------------------------|-------|-----------------------|---------------------|---------------|--------------------------|----------------------|----------|
| 37 900 OST TREASURER OTHER | 100   | 100.00%               | \$83,203            | \$0           | \$83,203                 | \$256                | \$83,459 |
| Subtotal                   | 100   | 100.00%               | 83,203              | 0             | 83,203                   | 256                  | 83,459   |
| Direct Bills               |       |                       |                     |               | 0                        |                      | 0        |
| Total                      |       |                       |                     |               | \$83,203                 |                      | \$83,459 |

Basis Units: 100% to State Treasurer Other

MGT Consulting Group Page 64 of 80

#### PDPC Allocations

#### Dept:4 900 STATE TREASURER

| Department                 | Units | Allocation<br>Percent | First<br>Allocation | Direct Billed | Department<br>Allocation | Second<br>Allocation | Total    |
|----------------------------|-------|-----------------------|---------------------|---------------|--------------------------|----------------------|----------|
| 37 900 OST TREASURER OTHER | 100   | 100.00%               | \$84,349            | \$0           | \$84,349                 | \$260                | \$84,608 |
| Subtotal                   | 100   | 100.00%               | 84,349              | 0             | 84,349                   | 260                  | 84,608   |
| Direct Bills               |       |                       |                     |               | 0                        |                      | 0        |
| Total                      |       |                       |                     |               | \$84,349                 |                      | \$84,608 |

Basis Units: 100% to State Treasurer Other

MGT Consulting Group Page 65 of 80

#### Treasurer Other Allocations

#### Dept:4 900 STATE TREASURER

| Department                 | Units | Allocation<br>Percent | First<br>Allocation | Direct Billed | Department<br>Allocation | Second<br>Allocation | Total       |
|----------------------------|-------|-----------------------|---------------------|---------------|--------------------------|----------------------|-------------|
| 37 900 OST TREASURER OTHER | 100   | 100.00%               | \$1,880,437         | \$0           | \$1,880,437              | \$5,789              | \$1,886,227 |
| Subtotal                   | 100   | 100.00%               | 1,880,437           | 0             | 1,880,437                | 5,789                | 1,886,227   |
| Direct Bills               |       |                       |                     |               | 0                        |                      | 0           |
| Total                      |       |                       |                     |               | \$1,880,437              |                      | \$1,886,227 |

Basis Units: 100% to State Treasurer Other

MGT Consulting Group Page 66 of 80

#### **Allocation Summary**

#### Dept:4 900 STATE TREASURER

| Department                          | Cash Mgmt | Treasurer<br>50% | PDPC   | Treasurer<br>Other | Total     |
|-------------------------------------|-----------|------------------|--------|--------------------|-----------|
| 2 1050 OFM ADMINISTRATION           | \$5,547   | \$0              | \$0    | \$0                | \$5,547   |
| 4 900 STATE TREASURER               | 10,854    | 0                | 0      | 0                  | 10,854    |
| 5 850 SEC ADMINISTRATION            | 8,360     | 0                | 0      | 0                  | 8,360     |
| 6 1790 DES DEPT OF ENTERPRISE S\    | 12,295    | 0                | 0      | 0                  | 12,295    |
| 11 100 BRI                          | 106       | 0                | 0      | 0                  | 106       |
| 12 110 REP HOUSE OF REPRESENTAT     | 4,593     | 0                | 0      | 0                  | 4,593     |
| 13 120 SEN SENATE                   | 3,648     | 0                | 0      | 0                  | 3,648     |
| 14 130 JTC JOINT TRANSPORT COMMI    | 93        | 0                | 0      | 0                  | 93        |
| 15 140 JLARC JOINT LEG AUDIT & RVW  | 305       | 0                | 0      | 0                  | 305       |
| 16 200 LEAP LEG EVAL & ACCOUNT PF   | 141       | 0                | 0      | 0                  | 141       |
| 17 350 OSA OFFICE OF STATE ACTUAF   | 246       | 0                | 0      | 0                  | 246       |
| 18 370 OLSS LEGISLATIVE SUPPT SVC   | 586       | 0                | 0      | 0                  | 586       |
| 19 380 JLS JOINT LEGISLATIVE SYS CN | 1,012     | 0                | 0      | 0                  | 1,012     |
| 20 400 SLC STATUTE LAW CMTE         | 538       | 0                | 0      | 0                  | 538       |
| 21 450 SUP SUPREME COURT            | 839       | 0                | 0      | 0                  | 839       |
| 22 460 LAW STATE LAW LIBRARY        | 179       | 0                | 0      | 0                  | 179       |
| 23 480 COA COURT OF APPEALS         | 1,819     | 0                | 0      | 0                  | 1,819     |
| 24 500 CJC COMM ON JUDICIAL CONDI   | 170       | 0                | 0      | 0                  | 170       |
| 25 550 AOC ADMIN OFFICE OF COURT:   | 8,102     | 0                | 0      | 0                  | 8,102     |
| 26 560 OPD PUBLIC DEFENSE           | 3,447     | 0                | 0      | 0                  | 3,447     |
| 27 570 OCLA CIVIL LEGAL AID         | 566       | 0                | 0      | 0                  | 566       |
| 28 750 GOV GOVERNOR                 | 1,036     | 0                | 0      | 0                  | 1,036     |
| 30 800 LTG LIEUTENANT GOVERNOR      | 113       | 0                | 0      | 0                  | 113       |
| 31 820 PDC PUBLIC DISCLOSURE COM    | 549       | 0                | 0      | 0                  | 549       |
| 35 860 INA INDIAN AFFAIRS           | 52        | 0                | 0      | 0                  | 52        |
| 36 870 APA ASIAN PACIFIC AMER AFF   | 76        | 0                | 0      | 0                  | 76        |
| 37 900 OST TREASURER OTHER          | 0         | 83,459           | 84,608 | 1,886,227          | 2,054,294 |
| 38 910 RDC                          | 44        | 0                | 0      | 0                  | 44        |
| 39 950 SAO STATE AUDITOR            | 4,910     | 0                | 0      | 0                  | 4,910     |
| 40 990 COS CMTE ON SALARIES ELEC    | 63        | 0                | 0      | 0                  | 63        |
| 41 1000 ATG ATTORNEY GENERAL        | 18,846    | 0                | 0      | 0                  | 18,846    |
| 42 1010 CFC                         | 178       | 0                | 0      | 0                  | 178       |
| 43 1020 DFI FINANCIAL INSTITUTIONS  | 2,606     | 0                | 0      | 0                  | 2,606     |
| 44 1030 COM COMMERCE                | 11,237    | 0                | 0      | 0                  | 11,237    |
| 45 1040 ERFC ECON & REV FORECAST    | 89        | 0                | 0      | 0                  | 89        |
| 63 1060 EDA ECON DEVELOP AUTHOR     | 31        | 0                | 0      | 0                  | 31        |
| 64 1070 HCA HEALTH CARE AUTHORIT    | 131,528   | 0                | 0      | 0                  | 131,528   |
| 65 1100 OAH ADMINISTRATIVE HEARIN   | 2,744     | 0                | 0      | 0                  | 2,744     |
| 68 1160 LOT STATE LOTTERY CMSN      | 1,594     | 0                | 0      | 0                  | 1,594     |
| 69 1170 GMB GAMBLING CMSN           | 2,016     | 0                | 0      | 0                  | 2,016     |
| 70 1180 CHA CMSN HISPANIC AFFAIRS   | 114       | 0                | 0      | 0                  | 114       |

MGT Consulting Group Page 67 of 80

#### **Allocation Summary**

#### Dept:4 900 STATE TREASURER

| Department                          | Cash Mgmt | Treasurer<br>50% | PDPC | Treasurer<br>Other | Total     |
|-------------------------------------|-----------|------------------|------|--------------------|-----------|
| 71 1190 CAA CMSN AFRICAN-AMERICA    | \$61      | \$0              | \$0  | \$0                | \$61      |
| 72 1200 HUM HUMAN RIGHTS CMSN       | 463       | 0                | 0    | 0                  | 463       |
| 73 1240 DRS RETIREMENT SYSTEMS      | 1,100,155 | 0                | 0    | 0                  | 1,100,155 |
| 74 1260 SIB INVESTMENT BOARD        | 1,351     | 0                | 0    | 0                  | 1,351     |
| 77 1400 DOR DEPT OF REVENUE         | 99,424    | 0                | 0    | 0                  | 99,424    |
| 78 1420 BTA BOARD OF TAX APPEALS    | 262       | 0                | 0    | 0                  | 262       |
| 80 1470 OMWBE MINORITY & WOMENS     | 359       | 0                | 0    | 0                  | 359       |
| 81 1480 HFC HOUSING FINANCE CMSN    | 844       | 0                | 0    | 0                  | 844       |
| 83 1600 INS INSURANCE COMMISSION    | 3,645     | 0                | 0    | 0                  | 3,645     |
| 84 1630 CTS CONSOLIDATED TECH SV    | 4,175     | 0                | 0    | 0                  | 4,175     |
| 85 1650 ACB BOARD OF ACCOUNTANC     | 241       | 0                | 0    | 0                  | 241       |
| 86 1660 BD OF REG ENGINEER/SURVE    | 181       | 0                | 0    | 0                  | 181       |
| 87 1670 FIC                         | 3         | 0                | 0    | 0                  | 3         |
| 105 1850 HRC HORSE RACING COMMIS:   | 586       | 0                | 0    | 0                  | 586       |
| 106 1900 IND BD OF INDUST INSURANCI | 2,299     | 0                | 0    | 0                  | 2,299     |
| 107 1950 LCB LIQUOR CONTROL BOARE   | 6,452     | 0                | 0    | 0                  | 6,452     |
| 108 2050 BPC BOARD OF PILOTAGE CO   | 183       | 0                | 0    | 0                  | 183       |
| 109 2150 UTC UTILITIES & TRANSPORT  | 2,056     | 0                | 0    | 0                  | 2,056     |
| 110 2200 BVFFRO VD OF VOLUNTEER F   | 32,263    | 0                | 0    | 0                  | 32,263    |
| 111 2250 WSP STATE PATROL           | 33,336    | 0                | 0    | 0                  | 33,336    |
| 112 2270 CJT CRIMINAL JUSTICE TRAIN | 2,050     | 0                | 0    | 0                  | 2,050     |
| 113 2280 STS TRAFFIC SAFETY CMSN    | 902       | 0                | 0    | 0                  | 902       |
| 114 2350 L&I LABOR & INDUSTRIES     | 605,465   | 0                | 0    | 0                  | 605,465   |
| 115 2400 DOL LICENSING              | 36,599    | 0                | 0    | 0                  | 36,599    |
| 116 2450 MIL MILITARY               | 9,025     | 0                | 0    | 0                  | 9,025     |
| 118 2750 PERC PUBLIC EMP RELTNS CN  | 446       | 0                | 0    | 0                  | 446       |
| 120 3000 DSHS SOCIAL & HEALTH SVCS  | 362,260   | 0                | 0    | 0                  | 362,260   |
| 122 3030 DOH HEALTH                 | 32,340    | 0                | 0    | 0                  | 32,340    |
| 123 3040 TOBACCO SETTLEMENT AUTH    | 3         | 0                | 0    | 0                  | 3         |
| 124 3050 DVA VETERANS AFFAIRS       | 14,254    | 0                | 0    | 0                  | 14,254    |
| 125 3070 DEPT OF CHILDREN, YOUTH, & | 260,852   | 0                | 0    | 0                  | 260,852   |
| 126 3100 DOC CORRECTIONS            | 114,089   | 0                | 0    | 0                  | 114,089   |
| 127 3150 DSB SERVICES FOR THE BLIN  | 2,205     | 0                | 0    | 0                  | 2,205     |
| 129 3400 SAC STUDENT ACHIEVEMENT    | 11,490    | 0                | 0    | 0                  | 11,490    |
| 130 3410 LEOFF RETIREMENT BD        | 157       | 0                | 0    | 0                  | 157       |
| 131 3460 WA HIGHER EDUCATION FAC    | 5         | 0                | 0    | 0                  | 5         |
| 132 3500 SPI SUPT OF PUBLIC INSTRUC | 9,688     | 0                | 0    | 0                  | 9,688     |
| 133 3510 SFB SCHOOL FOR BLIND       | 1,828     | 0                | 0    | 0                  | 1,828     |
| 135 3530 CDHL CHILD DEAFNESS        | 2,227     | 0                | 0    | 0                  | 2,227     |
| 136 3540 WFTECB WORKFORCE TRAIN     | 510       | 0                | 0    | 0                  | 510       |
| 137 3550 DAHP ARCH & HIST PRESERV/  | 339       | 0                | 0    | 0                  | 339       |

MGT Consulting Group Page 68 of 80

#### Allocation Summary

Dept:4 900 STATE TREASURER

| Department                           | Cash Mgmt   | Treasurer<br>50% | PDPC     | Treasurer<br>Other | Total       |
|--------------------------------------|-------------|------------------|----------|--------------------|-------------|
| 148 3870 ART STATE ARTS COMMISSIO    | \$1,368     | \$0              | \$0      | \$0                | \$1,368     |
| 149 3900 WHS STATE HISTORICAL SOC    | 824         | 0                | 0        | 0                  | 824         |
| 150 3950 EWH EAST WA STATE HIST SC   | 795         | 0                | 0        | 0                  | 795         |
| 151 4050 DOT TRANSPORTATION          | 100,188     | 0                | 0        | 0                  | 100,188     |
| 152 4060 CRAB COUNTY ROAD ADMIN E    | 381         | 0                | 0        | 0                  | 381         |
| 153 4070 TIB TRANSPORT IMPROV BD     | 586         | 0                | 0        | 0                  | 586         |
| 155 4100 TRC                         | 203         | 0                | 0        | 0                  | 203         |
| 156 4110 FMSIB FREIGHT MOBILITY STF  | 72          | 0                | 0        | 0                  | 72          |
| 157 4600 CRG COLUMBIA RIVER GORGE    | 246         | 0                | 0        | 0                  | 246         |
| 158 4610 ECY ECOLOGY                 | 25,637      | 0                | 0        | 0                  | 25,637      |
| 159 4620 PLI POLLUTION LIABILITY INS | 504         | 0                | 0        | 0                  | 504         |
| 160 4650 PARKS & REC COMMISSION      | 13,121      | 0                | 0        | 0                  | 13,121      |
| 161 4670 RCFB REC & CONSERV FUND     | 1,905       | 0                | 0        | 0                  | 1,905       |
| 162 4680 EHO ENVIRON HEARINGS OFC    | 300         | 0                | 0        | 0                  | 300         |
| 163 4710 SCC STATE CONSERV COMM      | 999         | 0                | 0        | 0                  | 999         |
| 165 4770 DFW DEPT OF FISH & FILDLIFE | 29,444      | 0                | 0        | 0                  | 29,444      |
| 166 4780 PSP PUGET SOUND PARTNER     | 781         | 0                | 0        | 0                  | 781         |
| 167 4900 DNR DEPT OF NAT RESOURCE    | 28,346      | 0                | 0        | 0                  | 28,346      |
| 168 4950 AGR DEPT OF AGRICULTURE     | 13,686      | 0                | 0        | 0                  | 13,686      |
| 169 5400 ESD EMPLOYMENT SECURITY     | 511,157     | 0                | 0        | 0                  | 511,157     |
| 170 5990 WHCFA WA HEALTH CARE FAC    | 63          | 0                | 0        | 0                  | 63          |
| 172 7070 SUNDRY CLAIMS               | 5           | 0                | 0        | 0                  | 5           |
| 173 7270 STADIUM & EXHIBITION CENTE  | 1           | 0                | 0        | 0                  | 1           |
| Total                                | \$3,726,959 | \$83,459         | \$84,608 | \$1,886,227        | \$5,781,253 |

MGT Consulting Group Page 69 of 80

#### STATE OF WASHINGTON

# FY 2023 STATEWIDE COST ALLOCATION PLAN BASED ON EXPENDITURES AND DATA INCURRED DURING THE FISCAL YEAR ENDED JUNE 30, 2021

### THE OFFICE OF THE SECRETARY OF STATE – ADMINISTRATION AND SUPPORT SERVICES NATURE AND EXTENT OF SERVICES

The Office of the Secretary of State (SEC) is the State's chief elections officer, chief corporation officer, and supervisor of the State Archives. The duties of the Office are specified in Article III, Section 17 of the Washington State Constitution and Chapter 43.07 RCW. The SEC Administration and Support Services Program (040) is responsible for the oversight and coordination of all services provided by SEC.

Costs of the Program have been identified and allocated as follows:

- SEC Administration 90% of the costs of the Administration Program have been allocated on SEC total salary expenditures.
- SEC Other 10% of the costs of the Administration Programs have been classified as general government and allocated 100% to SEC Other. Direct costs have been deducted. Therefore, only indirect costs have been allocated.

#### Changes from 2020 SWCAP:

• No methodology changes

#### A. Department Costs

#### Dept:5 850 SEC ADMINISTRATION

| Description                     |    | Amount      | General<br>Admin | SEC Admin   | SEC Other |
|---------------------------------|----|-------------|------------------|-------------|-----------|
| Personnel Costs                 |    |             |                  |             |           |
| Salaries                        | S1 | 3,325,513   | 0                | 2,992,962   | 332,551   |
| Salary % Split                  |    |             | .00%             | 90.00%      | 10.00%    |
| Benefits                        | S  | 1,144,495   | 0                | 1,030,045   | 114,449   |
| Subtotal - Personnel Costs      |    | 4,470,008   | 0                | 4,023,007   | 447,001   |
| Services & Supplies Cost        |    |             |                  |             |           |
| Personal Service Contracts      | S  | 2,000       | 0                | 1,800       | 200       |
| Goods and Services              | S  | 1,382,110   | 0                | 1,243,899   | 138,211   |
| Travel                          | S  | 19,659      | 0                | 17,693      | 1,966     |
| Equipment < \$5,000             | S  | 51,787      | 0                | 46,608      | 5,179     |
| Equpment > \$5,000              | D  | 0           | 0                | 0           | 0         |
| Debt Service P&I                | D  | 3,554       | 0                | 0           | 0         |
| Intra-agency Reimbursements     | S  | (1,039,733) | 0                | (935,760)   | (103,973) |
| Inter-fund Transfer Out         | D  | 0           | 0                | 0           | 0         |
| *Adjust* Equipment Depreciation | S  | 83,378      | 0                | 75,040      | 8,338     |
| *Adjust* Deduct Direct Costs    | Р  | (496,921)   | 0                | 0           | (496,921) |
| Subtotal - Services & Supplies  |    | 5,833       | 0                | 449,280     | (447,001) |
| Department Cost Total           |    | 4,475,841   | 0                | 4,472,287   | (0)       |
| Adjustments to Cost             |    |             |                  |             |           |
| Equpment > \$5,000              | D  | 0           | 0                | 0           | 0         |
| Debt Service P&I                | D  | (3,554)     | 0                | 0           | 0         |
| Inter-fund Transfer Out         | D  | 0           | 0                | 0           | 0         |
| Subtotal - Adjustments          |    | (3,554)     | 0                | 0           | 0         |
| Total Costs After Adjustments   |    | 4,472,287   | 0                | 4,472,287   | (0)       |
| General Admin Distribution      |    |             | 0                | 0           | 0         |
| Grand Total                     |    | \$4,472,287 |                  | \$4,472,287 | \$(0)     |

MGT Consulting Group Page 71 of 80

#### B. Incoming Costs - (Default Spread Salary%)

#### Dept:5 850 SEC ADMINISTRATION

| Department                       | First<br>Incoming | Second<br>Incoming | SEC Admin   | SEC Other |
|----------------------------------|-------------------|--------------------|-------------|-----------|
| 1 Legislative                    | \$373,526         | \$0                | \$336,174   | \$37,353  |
| 1 Tumwater Mod                   | 1,090             | 0                  | 981         | 109       |
| 1 Power House                    | 6,295             | 0                  | 5,666       | 630       |
| 1 Single Use Bldgs               | 227,986           | 0                  | 205,187     | 22,799    |
| 1 Capitol Campus                 | 4,583             | 0                  | 4,125       | 458       |
| Subtotal - BUILDING DEPRECIATION | 613,481           | 0                  | 552,133     | 61,348    |
| 3 Results Washington             | 1,899             | 420                | 2,087       | 232       |
| Subtotal - OFM MANAGEMENT & PRO  | 1,899             | 420                | 2,087       | 232       |
| 4 Cash Mgmt                      | 8,350             | 10                 | 7,524       | 836       |
| Subtotal - 900 STATE TREASURER   | 8,350             | 10                 | 7,524       | 836       |
| Total Incoming                   | 623,729           | 431                | 561,744     | 62,416    |
| C. Total Allocated               |                   | \$5,096,447        | \$5,034,032 | \$62,416  |
| <del>-</del>                     |                   |                    | 98.78%      | 1.22%     |

MGT Consulting Group Page 72 of 80

#### SEC Admin Allocations

#### Dept:5 850 SEC ADMINISTRATION

| Department                     | Units      | Allocation<br>Percent | First<br>Allocation | Direct Billed | Department<br>Allocation | Second<br>Allocation | Total       |
|--------------------------------|------------|-----------------------|---------------------|---------------|--------------------------|----------------------|-------------|
| 32 850 SEC OF STATE - ARCHIVES | 1,365,199  | 9.66%                 | \$486,349           | \$0           | \$486,349                | \$37                 | \$486,386   |
| 33 850 SEC OF STATE - IMAGING  | 245,055    | 1.73%                 | 87,300              | 0             | 87,300                   | 7                    | 87,307      |
| 34 850 SEC OF STATE - OTHER    | 12,519,372 | 88.60%                | 4,459,995           | 0             | 4,459,995                | 344                  | 4,460,338   |
| Subtotal                       | 14,129,626 | 100.00%               | 5,033,644           | 0             | 5,033,644                | 388                  | 5,034,032   |
| Direct Bills                   |            |                       |                     |               | 0                        |                      | 0           |
| Total                          |            |                       |                     |               | \$5,033,644              |                      | \$5,034,032 |

Basis Units: SEC department salaries

MGT Consulting Group Page 73 of 80

#### SEC Other Allocations

#### Dept:5 850 SEC ADMINISTRATION

| Department                  | Units | Allocation<br>Percent | First<br>Allocation | Direct Billed | Department<br>Allocation | Second<br>Allocation | Total    |
|-----------------------------|-------|-----------------------|---------------------|---------------|--------------------------|----------------------|----------|
| 34 850 SEC OF STATE - OTHER | 100   | 100.00%               | \$62,373            | \$0           | \$62,373                 | \$43                 | \$62,416 |
| Subtotal                    | 100   | 100.00%               | 62,373              | 0             | 62,373                   | 43                   | 62,416   |
| Direct Bills                |       |                       |                     |               | 0                        |                      | 0        |
| Total                       |       |                       |                     |               | \$62,373                 |                      | \$62,416 |

Basis Units: 100% to Secretary of State Other

MGT Consulting Group Page 74 of 80

Dept:5 850 SEC ADMINISTRATION

#### Allocation Summary

| Department                     | SEC Admin   | SEC Other | Total       |
|--------------------------------|-------------|-----------|-------------|
|                                |             |           |             |
| 32 850 SEC OF STATE - ARCHIVES | \$486,386   | \$0       | \$486,386   |
| 33 850 SEC OF STATE - IMAGING  | 87,307      | 0         | 87,307      |
| 34 850 SEC OF STATE - OTHER    | 4,460,338   | 62,416    | 4,522,754   |
|                                |             |           |             |
| Total                          | \$5,034,032 | \$62,416  | \$5,096,447 |

MGT Consulting Group Page 75 of 80

#### **STATE OF WASHINGTON**

#### **FY 2023 STATEWIDE COST ALLOCATION PLAN**

#### **BASED ON EXPENDITURES AND DATA INCURRED DURING**

THE FISCAL YEAR ENDED JUNE 30, 2021

### DEPARTMENT OF ENTERPRISE SERVICES (DES) - ADMINISTRATION NATURE AND EXTENT OF SERVICES

The Department of Enterprise Services (DES) provides a variety of support services to state government agencies and Washington residents, many of which are reported as Section II SWCAP billed services.

This schedule is designed to re-allocate the Section I SWCAP costs associated with DES down to the service level for inclusion on subsequent years Section II fund balance reconciliations. Costs have been allocated based on the amount of salaries and wages in each DES unit. No direct costs are included in this schedule

#### Changes from 2020 SWCAP:

• No methodology changes.

#### A. Department Costs

#### Dept:6 1790 DES DEPT OF ENTERPRISE SVCS

| Description                    |    | Amount | General<br>Admin | DES ADMIN |
|--------------------------------|----|--------|------------------|-----------|
| Personnel Costs                |    |        |                  |           |
| Salaries                       | S1 | 0      | 0                | 0         |
| Salary % Split                 |    |        | .00%             | .00%      |
| Benefits                       | S  | 0      | 0                | 0         |
| Subtotal - Services & Supplies |    | 0      | 0                | 0         |
| Department Cost Total          |    | 0      | 0                | 0         |
| Adjustments to Cost            |    |        |                  |           |
| Subtotal - Adjustments         |    | 0      | 0                | 0         |
| Total Costs After Adjustments  |    | 0      | 0                | 0         |
| General Admin Distribution     |    |        | 0                | 0         |
| Grand Total                    |    | \$0    |                  | \$0       |

MGT Consulting Group Page 77 of 80

#### B. Incoming Costs - (Default Spread Custom%)

#### Dept:6 1790 DES DEPT OF ENTERPRISE SVCS

| Department                       | First<br>Incoming | Second<br>Incoming | DES ADMIN |
|----------------------------------|-------------------|--------------------|-----------|
| 1 OB2                            | \$97,116          | \$0                | \$97,116  |
| 1 Legislative                    | 242,599           | 0                  | 242,599   |
| 1 Tumwater Mod                   | 15,207            | 0                  | 15,207    |
| 1 Capitol Court                  | 13,292            | 0                  | 13,292    |
| 1 Power House                    | 2,925             | 0                  | 2,925     |
| 1 Capitol Campus                 | 2,129             | 0                  | 2,129     |
| 1 Helen Sommers                  | 672               | 0                  | 672       |
| Subtotal - BUILDING DEPRECIATION | 373,941           | 0                  | 373,941   |
| 3 Results Washington             | 5,060             | 1,120              | 6,181     |
| Subtotal - OFM MANAGEMENT & PRO  | 5,060             | 1,120              | 6,181     |
| 4 Cash Mgmt                      | 12,279            | 15                 | 12,295    |
| Subtotal - 900 STATE TREASURER   | 12,279            | 15                 | 12,295    |
| Total Incoming                   | 391,280           | 1,136              | 392,416   |
| C. Total Allocated               |                   | \$392,416          | \$392,416 |
| =                                |                   | <del>-</del>       | 100.00%   |

MGT Consulting Group Page 78 of 80

#### **DES ADMIN Allocations**

#### Dept:6 1790 DES DEPT OF ENTERPRISE SVCS

| Department                        | Units         | Allocation<br>Percent | First<br>Allocation | Direct Billed | Department<br>Allocation | Second<br>Allocation | Total     |
|-----------------------------------|---------------|-----------------------|---------------------|---------------|--------------------------|----------------------|-----------|
| 88 1790 DES EXECUTIVE MGMT 422    | 2,103,753.07  | 4.38%                 | \$17,130            | \$0           | \$17,130                 | \$50                 | \$17,180  |
| 89 1790 DES FACILITIES MGMT 422   | 10,107,829.53 | 21.04%                | 82,306              | 0             | 82,306                   | 239                  | 82,545    |
| 90 1790 DES PRINTING SVCS 422     | 1,653,747.19  | 3.44%                 | 13,466              | 0             | 13,466                   | 39                   | 13,505    |
| 91 1790 DES MOTOR POOL 422        | 1,619,262.63  | 3.37%                 | 13,185              | 0             | 13,185                   | 38                   | 13,224    |
| 92 1790 DES CONSOLIDATED MAIL 422 | 3,216,640.73  | 6.69%                 | 26,193              | 0             | 26,193                   | 76                   | 26,269    |
| 93 1790 DES REAL ESTATE SVCS 422  | 1,900,556.24  | 3.96%                 | 15,476              | 0             | 15,476                   | 45                   | 15,521    |
| 95 1790 DES PERSONNEL SVCS 422    | 2,466,840.80  | 5.13%                 | 20,087              | 0             | 20,087                   | 58                   | 20,145    |
| 96 1790 DES RISK MGMT 546         | 1,485,035.66  | 3.09%                 | 12,092              | 0             | 12,092                   | 35                   | 12,127    |
| 99 1790 DES OTHER SERVICES 422    | 10,686,545.38 | 22.24%                | 87,019              | 0             | 87,019                   | 253                  | 87,271    |
| 101 1790 DES SMALL AGENCY SVCS 42 | 1,733,809.31  | 3.61%                 | 14,118              | 0             | 14,118                   | 41                   | 14,159    |
| 102 1790 DES TECHNOLOGY LEASING   | 282,057.86    | 0.59%                 | 2,297               | 0             | 2,297                    | 7                    | 2,303     |
| 103 1790 DES ENTERPRISE TECH SOLU | 3,781,849.94  | 7.87%                 | 30,795              | 0             | 30,795                   | 89                   | 30,884    |
| 104 1790 DES ALL OTHERS           | 7,014,176.60  | 14.60%                | 57,115              | 0             | 57,115                   | 166                  | 57,281    |
| Subtotal                          | 48,052,104.94 | 100.00%               | 391,280             | 0             | 391,280                  | 1,136                | 392,416   |
| Direct Bills                      |               |                       |                     |               | 0                        |                      | 0         |
| Total                             |               |                       |                     |               | \$391,280                |                      | \$392,416 |

Basis Units: Salaries & Wages in DES

MGT Consulting Group Page 79 of 80

#### Allocation Summary Dept:6 1790 DES DEPT OF ENTERPRISE SVCS

| Department                         | DES ADMIN | Total     |
|------------------------------------|-----------|-----------|
|                                    |           |           |
| 88 1790 DES EXECUTIVE MGMT 422     | \$17,180  | \$17,180  |
| 89 1790 DES FACILITIES MGMT 422    | 82,545    | 82,545    |
| 90 1790 DES PRINTING SVCS 422      | 13,505    | 13,505    |
| 91 1790 DES MOTOR POOL 422         | 13,224    | 13,224    |
| 92 1790 DES CONSOLIDATED MAIL 422  | 26,269    | 26,269    |
| 93 1790 DES REAL ESTATE SVCS 422   | 15,521    | 15,521    |
| 95 1790 DES PERSONNEL SVCS 422     | 20,145    | 20,145    |
| 96 1790 DES RISK MGMT 546          | 12,127    | 12,127    |
| 99 1790 DES OTHER SERVICES 422     | 87,271    | 87,271    |
| 101 1790 DES SMALL AGENCY SVCS 422 | 14,159    | 14,159    |
| 102 1790 DES TECHNOLOGY LEASING 4  | 2,303     | 2,303     |
| 103 1790 DES ENTERPRISE TECH SOLU  | 30,884    | 30,884    |
| 104 1790 DES ALL OTHERS            | 57,281    | 57,281    |
| Total                              | \$392,416 | \$392,416 |

MGT Consulting Group Page 80 of 80

### NATIONAL FIRM LOCAL FOCUS

**ALABAMA** 

Montgomery

**CALIFORNIA** 

Sacramento | Pasadena

I Carlsbad

**COLORADO** 

Denver

**FLORIDA** 

Tallahassee | Tampa

**GEORGIA** 

Atlanta

**KANSAS** 

Wichita

**ILLINOIS** 

Chicago

**MASSACHUSETTS** 

Boston

**MICHIGAN** 

Bay City

**NORTH CAROLINA** 

Raleigh

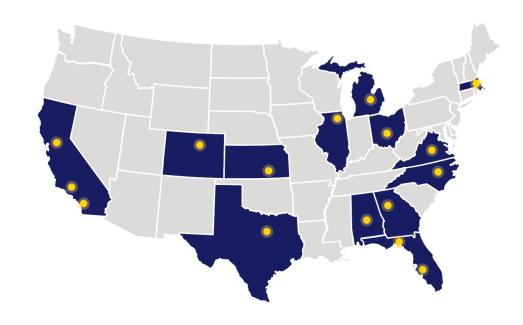
оню

Columbus

**TEXAS**Dallas

VIRGINIA

Richmond





4320 West Kennedy Boulevard, Tampa, Florida 33609